

Horizon 2020 Call: H2020-INFRAIA-2014-2015 Topic: INFRAIA-1-2014-2015 Type of action: RIA Proposal number: 654002 Proposal acronym: ENSAR2

Table of contents

Section	Title	Action
1	General information	
2	Participants & contacts	
3	Budget	
4	Ethics	
5	Call-specific questions	

How to fill in the forms

The administrative forms must be filled in for each proposal using the templates available in the submission system. Some data fields in the administrative forms are pre-filled based on the previous steps in the submission wizard.

Page 1 of 99



Acronym ENSAR2

1 - General information

Topic	INFRAIA-1-2014-2015	Type of action	RIA
Call identifier	H2020-INFRAIA-2014-2015	Acronym	ENSAR2
Proposal title*	European Nuclear Science and Application Research 2	2	
	Note that for technical reasons, the following characters are no > " &	ot accepted in the Propo	sal Title and will be removed: <
Duration in month	s 4 8		
Fixed keyword	1 NATURAL SCIENCES	A	dd
Fixed keyword	2 ENGINEERING AND TECHNOLOGY	A	dd Remove
Free keyword	s nuclear structure, nuclear dynamics, nuclear astroph	nysics, applications, ir	novation

Abstract

ENSAR2 is the integrating activity for European nuclear scientists who are performing research in three of the major subfields defined by NuPECC: Nuclear Structure and Dynamics, Nuclear Astrophysics and Nuclear Physics Tools and Applications. It proposes an optimised ensemble of Networking (NAs), Joint Research (JRAs) and Transnational Access Activities (TAs), which will ensure qualitative and quantitative improvement of the access provided by the current ten infrastructures, which are at the core of this proposal. The novel and innovative developments that will be achieved by the RTD activities will also assure state-of-the-art technology needed for the new large-scale projects.

Our community of nuclear scientists profits from the diverse range of world-class research infrastructures all over Europe that can supply different ion beams and energies and, with ELI-NP, high-intensity gamma-ray beams up to 20 MeV. We have made great effort to make the most efficient use of these facilities by developing the most advanced and novel equipment needed to pursue their excellent scientific programmes and applying state-of-the-art developments to other fields and to benefit humanity (e.g. archaeology, medical imaging). Together with multidisciplinary and application-oriented research at the facilities, these activities ensure a high-level socio-economic impact.

To enhance the access to these facilities, the community has defined a number of JRAs, using as main criterion scientific and technical promise. These activities deal with novel and innovative technologies to improve the operation of the facilities. The NAs of ENSAR2 have been set-up with specific actions to strengthen the communities' coherence around certain resarch topics and to ensure a broad dissemination of results and stimulate multidisciplinary, application-oriented research and innovation at the Research Infrastructures.

Remaining characters

92

Has this proposal (or a very similar one) been submitted in the past 2 years in response to a call for proposals under the 7th Framework Programme, Horizon 2020 or any other EU programme(s)?

⊖Yes ●No



Acronym ENSAR2

Declarations

1) The coordinator declares to have the explicit consent of all applicants on their participation and on the content of this proposal.	\boxtimes
2) The information contained in this proposal is correct and complete.	\boxtimes
3) This proposal complies with ethical principles (including the highest standards of research integrity — as set out, for instance, in the European Code of Conduct for Research Integrity — and including, in particular, avoiding fabrication, falsification, plagiarism or other research misconduct).	\boxtimes

4) The coordinator confirms:

- to have carried out the self-check of the financial capacity of the organisation on https://ec.europa.eu/research/ participants/portal4/desktop/en/organisations/lfv.html. Where the result was "weak" or "insufficient", the coordinator confirms being aware of the measures that may be imposed in accordance with the H2020 Grants Manual (Chapter on Financial capacity check); or	
- is exempt from the financial capacity check being a public body including international organisations, higher or secondary education establishment or a legal entity, whose viability is guaranteed by a Member State or associated country, as defined in the H2020 Grants Manual (Chapter on Financial capacity check); or	
- as sole participant in the proposal is exempt from the financial capacity check.	

5) The coordinator hereby declares that each applicant has confirmed:

- they are fully eligible in accordance with the criteria set out in the specific call for proposals; and	\boxtimes		
- they have the financial and operational capacity to carry out the proposed action.			
The coordinator is only responsible for the correctness of the information relating to his/her own organisation. Each applicant			

remains responsible for the correctness of the information related to him and declared above. Where the proposal to be retained for EU funding, the coordinator and each beneficiary applicant will be required to present a formal declaration in this respect.

According to Article 131 of the Financial Regulation of 25 October 2012 on the financial rules applicable to the general budget of the Union (Official Journal L 298 of 26.10.2012, p. 1) and Article 145 of its Rules of Application (Official Journal L 362, 31.12.2012, p.1) applicants found guilty of misrepresentation may be subject to administrative and financial penalties under certain conditions.

Personal data protection

Your reply to the grant application will involve the recording and processing of personal data (such as your name, address and CV), which will be processed pursuant to Regulation (EC) No 45/2001 on the protection of individuals with regard to the processing of personal data by the Community institutions and bodies and on the free movement of such data. Unless indicated otherwise, your replies to the questions in this form and any personal data requested are required to assess your grant application in accordance with the specifications of the call for proposals and will be processed solely for that purpose. Details concerning the processing of your personal data are available on the privacy statement. Applicants may lodge a complaint about the processing of their personal data with the European Data Protection Supervisor at any time.

Your personal data may be registered in the Early Warning System (EWS) only or both in the EWS and Central Exclusion Database (CED) by the Accounting Officer of the Commission, should you be in one of the situations mentioned in: -the Commission Decision 2008/969 of 16.12.2008 on the Early Warning System (for more information see the <u>Privacy Statement</u>), or -the Commission Regulation 2008/1302 of 17.12.2008 on the Central Exclusion Database (for more information see the <u>Privacy Statement</u>).

H2020-CP.pdf - Ver1.88 20140729

Page 3 of 99



Acronym ENSAR2

2 - Administrative data of participating organisations

PICLegal name999957481GRAND ACCELERATEUR NATIONAL D'IONS LOURDS

Short name: GANIL

Address of the organisation

Street	Boulevard Henri Becquerel
Town	CAEN
Postcode	14076
Country	France
Webpage	http://www.ganil.fr

Legal Status of your organisation

Research and Innovation legal statuses

Public bodyno	
Non-profityes	
International organisationno	
International organisation of European interestno	
Secondary or Higher education establishment no	
Research organisationyes	
Small and Medium-sized Enterprises (SMEs)no	

Legal person yes

Nace code

- Not applicable

H2020-CP.pdf - Ver1.88 20140729

Page 4 of 99



Acronym ENSAR2

Department(s) carrying out the proposed work

Department 1

Department name	Management	
Street	Boulevard Henri Becquerel	Same as organisation address
Town	CAEN	
Postcode	14076	
Country	France	

Department 2

Department name	Physics Group	
Street	Boulevard Henri Becquerel	Same as organisation address
Town	CAEN	
Postcode	14076	
Country	France	

Character of dependence	Participant		
-------------------------	-------------	--	--

European Commission - Research - Participants Proposal Submission Forms						
Proposal ID 65400)2	Acronym	ENSAR2			
Person in chai	rge of the propose	al				
	ail of contact persons a ntact details of contact					an be edited here. To give access I save the changes.
Title	Prof.			Sex	 Male 	○ Female
First name	Muhsin			Last nam	e Harakeh	
E-Mail	ensar@ganil.fr					
Position in org.	Project coordinator]
Department	Management]
Street	Boulevard Henri Be	cquerel				Same as organisation address
Town	CAEN			Post code	14076	

+XXX XXXXXXXXX

Country

Website

Phone

France

www.ganil-spiral2.eu

Phone 2

+33231454465

Fax

+XXX XXXXXXXXX



Commission		
Proposal ID 654002	Acronym ENSAR2	
PIC 999992789	Legal name ISTITUTO NAZIONALE DI FISICA NUCLEARE	
Short name: INF	=N	
Address of the c	organisation	
Street	Via Enrico Fermi 40	
Town	FRASCATI	
Postcode	00044	
Country	Italy	
Webpage	www.infn.it	
Legal Status of	your organisation	

Research and Innovation legal statuses

Public bodyyes
Non-profityes
International organisationno
International organisation of European interest no
Secondary or Higher education establishment no
Research organisationyes
Small and Medium-sized Enterprises (SMEs) no

Nace code 93 - Other service activities

Legal person yes



Acronym ENSAR2

Department(s) carrying out the proposed work

Department 1

Department name	INFN - LNS	
Street	VIA S. SOFIA, 62	☐ Same as organisation address
Town	CATANIA	
Postcode	95123	
Country	Italy	

Character of dependence	Participant	
-------------------------	-------------	--

European Commission - Research - Participants Proposal Submission Forms						
European Commission						
Proposal ID 65400)2	Acronym	ENSAR2			
Person in chai	rge of the propose	al				
	ail of contact persons a ntact details of contact p					an be edited here. To give access I save the changes.
Title	Prof.]		Sex	 Male 	○ Female
First name	Stefano			Last name	Romano	
E-Mail	romano@Ins.infn.it	t				
Position in org.	APPOINTMENT OF	RESEARC	H AT INFN - LNS]
Department	Please indicate the	department	of the Contact Poir	nt above in the	organisatio	þ
Street	VIA S. SOFIA, 62					Same as organisation address
Town	CATANIA			Post code	95123]
Country	Italy]
Website	www.lns.infn.it]
Phone	+39095542380	Pho	ne 2 +xxx xxxxxx	XXX	Fax	+390957141815

00				
()†/	hor	conta	nct nc	ersons
Ou	101	Conta		130113

First Name	Last Name	E-mail	Phone
Marco	Cinausero	marco.cinausero@InI.infn.it	+390498068433



European Commission		
Proposal ID 654002	Acronym	ENSAR2
PIC 999988133	Legal name EUROPEAN ORGANIZAT	ION FOR NUCLEAR RESEARCH
Short name: CEF	RN	
Address of the o	rganisation	
Street	ROUTE DE MEYRIN CERN	
Town	GENEVA 23	
Postcode	1211	
Country	Switzerland	
Webpage	www.cern.ch	
Legal Status of y	our organisation	
Research and Inno	vation legal statuses	
-	Уе	
	ationye	

Nace code 721 -

International organisation of European interest yes Secondary or Higher education establishment no Research organisation yes Small and Medium-sized Enterprises (SMEs) no

Page 10 of 99



Acronym ENSAR2

Department(s) carrying out the proposed work

Department 1

Department name	Ph (Physics)	
Street	CERN	☐ Same as organisation address
Town	Geneva-23	
Postcode	1211	
Country	Switzerland	

Character of dependence	Participant	
-------------------------	-------------	--

	European Commissic Proposal Subm		•			
Proposal ID 65400	02	Acronym	ENSAR2			
Person in cha	rge of the proposa	al				
	ail of contact persons a ntact details of contact					an be edited here. To give access save the changes.
Title	Prof.]		Sex	∩Male	• Female
First name	Maria			Last name	Borge	
E-Mail	maria.garcia.borge	e@cern.ch				
Position in org.	ISOLDE Leader and	d Spokeperso	on			
Department	РН					
Street	ROUTE DE MEYRII	N CERN				Same as organisation address
Town	GENEVA 23			Post code 1	211	
Country	Switzerland					

	Other	contact	persons
--	-------	---------	---------

Website

Phone

http://home.web.cern.ch

+0041227675825

First Name	Last Name	E-mail	Phone
Jennifer	Weterings	jennifer.weterings@cern.ch	0041227675828

+XXX XXXXXXXXX

Phone 2

Fax

+0041227678990



European Commission	
Proposal ID 654002	Acronym ENSAR2
PIC 999842245	Legal name JYVASKYLAN YLIOPISTO
Short name: JYU	
Address of the org	ganisation
Street S	SEMINAARINKATU 15
Town J	JYVASKYLA
Postcode 4	40100
Country F	Finland
Webpage h	http://www.jyu.fi
Legal Status of yo	our organisation
Research and Innov	vation legal statuses
	yes Legal person yes
Non-profit	yes

Nace code

International organisationno International organisation of European interestno Secondary or Higher education establishmentyes Research organisationyes Small and Medium-sized Enterprises (SMEs)no

853 -



Acronym ENSAR2

Department(s) carrying out the proposed work

Department 1

Department name	Department of Physics	
Street	Survontie 9	☐ Same as organisation address
Town	Jyvaskyla	
Postcode	40014	
Country	Finland	

Character of dependence	Participant	
-------------------------	-------------	--

European	European Commissic Proposal Subm		•			
Commission						
Proposal ID 65400)2	Acronym	ENSAR2			
Person in chai	rge of the propose	al				
	ail of contact persons a ntact details of contact					an be edited here. To give access I save the changes.
Title	Prof.]		Sex	 Male 	○ Female
First name	Ari			Last nam	e Jokinen	
E-Mail	ari.jokinen@jyu.fi					
Position in org.	Head of the Acceler	ator Laborat	tory			
Department	Department of Phys	ics]
Street	PB 35 (yfl)					Same as organisation address
Town	Jyvaskyla			Post code	40014	
Country	Finland					
Website	https://www.jyu.fi/fys	siikka/en				

Other contact persons

Phone

+358505399468

First Name	Last Name	E-mail	Phone
Rauno	Julin	rauno.julin@jyu.fi	+358 50 5919526

+XXX XXXXXXXXXX

Phone 2

+35814617411

Fax



European Commission	
Proposal ID 654002	Acronym ENSAR2
PIC 999997930	Legal name CENTRE NATIONAL DE LA RECHERCHE SCIENTIFIQUE
Short name: CN	IRS
Address of the o	organisation
Street	Rue Michel -Ange 3
Town	PARIS
Postcode	75794
Country	France
Webpage	www.cnrs.fr
Legal Status of	your organisation
Research and Inr	novation legal statuses
Public body	yes Legal personyes
	sationno
International organi	sation of European interestno

Nace code

721 -

Page 16 of 99



Acronym ENSAR2

Department(s) carrying out the proposed work

Department 1

Department name	IN2P3	
Street	Rue Michel -Ange 3	\boxtimes Same as organisation address
Town	PARIS	
Postcode	75794	
Country	France	

Character of dependence	Participant	
-------------------------	-------------	--

	European Commissio Proposal Subm					
Proposal ID 65400)2	Acronym	ENSAR2			
Person in cha	rge of the propose	al				
	ail of contact persons a ntact details of contact p					an be edited here. To give access I save the changes.
Title	Mrs]		Sex	⊂ Male	• Female
First name	Smaragda			Last nam	e Spyrou	
E-Mail	smaragda.spyrou@	Dcnrs-dir.fr				
Position in org.	Head of IN2P3 Inter	national Offi	ice			
Department	IN2P3 International	Office]
Street	Rue Michel -Ange 3					Same as organisation address
Town	PARIS			Post code	75794	
Country	France					
Website	www.cnrs.fr					

Other contact persons

Phone

+33144964807

First Name	Last Name	E-mail	Phone
Soizic	Sergeant	soizic.sergeant@cnrs-dir.fr	+33144964318
Fadi	Ibrahim	ibrahim@ipno.in2p3.fr	+33169154477

+XXX XXXXXXXXXX

Phone 2

Page 18 of 99

+33144964914

Fax



European Commission		
Proposal ID 654002	Acronym	ENSAR2
PIC	Legal name	
999995214	GSI HELMHOLTZZENTR	UM FUER SCHWERIONENFORSCHUNG Gmbh
Short name: GSI		
Address of the org	ganisation	
Street F	PLANCKSTRASSE 1	
Town [DARMSTADT	
Postcode 6	64291	
Country C	Germany	
Webpage h	http://www.gsi.de	
Legal Status of yo	our organisation	
Ŭ Î	, in the second s	
Research and Innov	vation legal statuses	
Public body	n	o Legal person yes
Non-profit	yı	es
International organisat	tionno	0
International organisat	tion of European interestne	0
Secondary or Higher e	education establishmentn	0
Research organisation	יye	es

Nace code 721 -

Small and Medium-sized Enterprises (SMEs) no

Page 19 of 99



Acronym ENSAR2

Department(s) carrying out the proposed work

Department 1

Department name	Research	
Street	PLANCKSTRASSE 1	\boxtimes Same as organisation address
Town	DARMSTADT	
Postcode	64291	
Country	Germany	

Character of dependence	Participant	
-------------------------	-------------	--

	European Commissio Proposal Subm		•		
Proposal ID 65400)2	Acronym E	NSAR2		
Person in chai	rge of the proposa	al			
			e administrative form, only addit go back to Step 4 of the submiss		can be edited here. To give access d save the changes.
Title	Prof.]	Sex	 Male 	○ Female
First name	Christoph		Last nam	e Scheide	nberger
E-Mail	c.scheidenberger@	∮gsi.de			
Position in org.	Head of Department	t NuSTAR/ENN	IA		
Department	NuSTAR/ENNA]
Street	PLANCKSTRASSE	1			$\square \boxtimes Same as organisation address$
Town	DARMSTADT		Post code	64291]
Country	Germany]
Website	www.gsi.de]
Phone	+496159712706	Phone	2 +xxx xxxxxxxxx	Fax	+496159712902

Other contact persons

First Name	Last Name	E-mail	Phone
Monica	Wamers	m.wamers@gsi.de	+496159713162
Irene	Dr Reinhard	eu-buero@gsi.de	+496159713162

Page 21 of 99



European Commission		
Proposal ID 654002	Acronym	ENSAR2
PIC 999989782	Legal name RIJKSUNIVERSITEIT GROI	NINGEN
Short name: RU	G	
Address of the o	rganisation	
Street	Broerstraat 5	
Town	GRONINGEN	
Postcode	9712CP	
Country	Netherlands	
Webpage	www.rug.nl	
Legal Status of your organisation		
December and land	wation logal statuses	

Research and Innovation legal statuses

Public bodyyes
Non-profityes
International organisationno
International organisation of European interest no
Secondary or Higher education establishment yes
Research organisationyes
Small and Medium-sized Enterprises (SMEs) no

Nace code 853 -

Legal person yes



Acronym ENSAR2

Department(s) carrying out the proposed work

Department 1

Department name	KVI-Center for Advanced Radiation Technology	
Street	Zernikelaan 25	Same as organisation address
Town	Groningen	
Postcode	9747 AA	
Country	Netherlands	

Character of dependence	Participant	
-------------------------	-------------	--

	European Commission - R Proposal Submissi					
Proposal ID 65400	2 Acro	onym	ENSAR2			
Person in chai	ge of the proposal					
	ail of contact persons are reantact details of contact person					an be edited here. To give access I save the changes.
Title	Prof.			Sex	 Male 	○ Female
First name	Peter			Last name	Dendoov	en
E-Mail	dendooven@kvi.nl					
Position in org.	Associate professor]
Department	KVI-Center for Advanced	I Radiat	tion Technology			
Street	Zernikelaan 25					Same as organisation address
Town	Groningen			Post code	9747 AA	
Country	Netherlands					
Website	http://www.rug.nl/kvi-cart	/				

04				
() + h/	or cor	1toot	noreo	nc
Ullo		nau	perso	113

Phone

+31503633615

First Name	Last Name	E-mail	Phone
Nasser	Kalantar-Nayestanaki	n.kalantar-nayestanaki@rug.nl	+31503636676

+XXX XXXXXXXXXX

Phone 2

+31503634003

Fax



Commission	
Proposal ID 654002	Acronym ENSAR2
PIC	Legal name
999611579	THE HENRYK NIEWODNICZANSKI INSTITUTE OF NUCLEAR PHYSICS, POLISH ACADEMY OF SC
Short name: IFJ P	AN
Address of the org	nanisation

Street RADZIKOWSKIEGO 152

Town KRAKOW

Postcode 31 342

Country Poland

Webpage www.ifj.edu.pl

Legal Status of your organisation

Research and Innovation legal statuses

Nace code - Not applicable

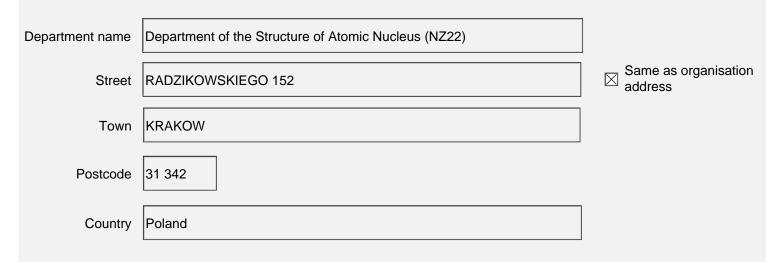
Legal person yes



Acronym ENSAR2

Department(s) carrying out the proposed work

Department 1



Character of dependence	Participant	
-------------------------	-------------	--

	European Commissio Proposal Subm		•			
Proposal ID 65400)2	Acronym	ENSAR2			
Person in chai	rge of the propose	a/				
	ail of contact persons a ntact details of contact					n be edited here. To give access save the changes.
Title	Prof.]		Sex	 Male 	⊂ Female
First name	Adam			Last name	Мај	
E-Mail	adam.maj@ifj.edu.	pl				
Position in org.	Scientific Director					
Department	Department of the S	Structure of A	Atomic Nucleus (N2	Z22)		
Street	RADZIKOWSKIEGO	D 152				Same as organisation
Town	KRAKOW			Post code 3	1 342	
Country	Poland					
Website	www.ifi.edu.pl					

Other contact persons

Phone

+48126628141

First Name	Last Name	E-mail	Phone
Malgorzata	Lewandowska-Maczka	malgorzata.lewandowska-maczka@ifj.edu.pl	48 12 662 8265

+XXX XXXXXXXXXX

Phone 2

+48126628458

Fax



European Commission	
Proposal ID 654002	Acronym ENSAR2
PIC 999572294	Legal name UNIWERSYTET WARSZAWSKI
Short name: UNIV	NARSAW
Address of the org	ganisation
Street H	KRAKOWSKIE PRZEDMIESCIE 26/28
Town \	WARSAWA
Postcode (00 927
Country F	Poland
Webpage v	www.uw.edu.pl
Legal Status of yo	our organisation
Research and Innov	vation legal statuses
	yes Legal person yes
	yes
-	tionno
International organisat	tion of European interestno

Research organisationyes Small and Medium-sized Enterprises (SMEs)no

Secondary or Higher education establishment yes

Nace code 853 -



Acronym ENSAR2

Department(s) carrying out the proposed work

Department 1

Department name	Heavy Ion Laboratory	
Street	Pasteura 5A	Same as organisation address
Town	Warsaw	
Postcode	02-093	
Country	Poland	

Character of dependence	Participant	
-------------------------	-------------	--

	European Commissio Proposal Subm					
Proposal ID 65400)2	Acronym	ENSAR2			
Person in chai	rge of the propose	nl –				
	ail of contact persons a ntact details of contact p					an be edited here. To give access I save the changes.
Title	Prof.]		Sex	 Male 	○ Female
First name	Krzysztof			Last name	Rusek	
E-Mail	rusek@slcj.uw.edu	.pl				
Position in org.	director]
Department	Heavy Ion Laborato	ГУ]
Street	Pasteura 5A					Same as organisation address
Town	Warsaw			Post code	2-093]
Country	Poland					
Website	www.slcj.uw.edu.pl]

Phone 2 +48225546341

Fax

+48226592714

Phone

+48228222123



European Commission	
Proposal ID 654002	Acronym ENSAR2
PIC 999488777	Legal name INSTITUTUL NATIONAL DE CERCETARE -DEZVOLTARE PENTRU FIZICA SI INGINERIE NUCLEA
Short name: IFIN-	HH
Address of the org	ganisation
Street A	Atomistilor Street 407
Town M	MAGURELE
Postcode F	RO 077125
Country F	Romania

Webpage

Legal Status of your organisation

Research and Innovation legal statuses

Public bodyyes
Non-profityes
International organisationno
International organisation of European interest no
Secondary or Higher education establishment no
Research organisationyes
Small and Medium-sized Enterprises (SMEs) no

Nace code - Not applicable

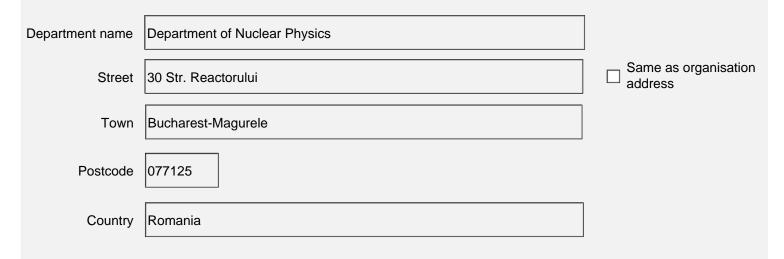
Legal person yes



Acronym ENSAR2

Department(s) carrying out the proposed work

Department 1



Character of dependence	Participant	
Character of dependence	Participant	

	European Commissic Proposal Subm			ants			
Proposal ID 65400)2	Acronym	ENSAR2				
Person in chai	rge of the propose	al					
	ail of contact persons a ntact details of contact	•					an be edited here. To give access I save the changes.
Title	Prof.			Sex		• Male	○ Female
First name	Livius			Last nar	ne	Trache	
E-Mail	livius.trache@nipr	ie.ro					
Position in org.	Scientific director						
Department	Department of Nucl	ear Physics					
Street	IFIN-HH, str Reacto	rului 30					Same as organisation address

077125

Fax

+40214574440

Post code

Other contact persons

Town

Country

Website

Phone

Bucharest-Magurele

http://www.nipne.ro

+40741275738

Romania

First Name	Last Name	E-mail	Phone
Alexandru	Popescu	alex@ifin.nipne.ro	+40214042300
Nicu	Marginean	nmarg@nipne.ro	+40214042300

+XXX XXXXXXXXX

Phone 2



European Commission	
Proposal ID 654002	Acronym ENSAR2
PIC	Legal name
999625450	FONDAZIONE BRUNO KESSLER
Short name: FBI	K
Address of the o	rganisation
Street	VIA SANTA CROCE 77
Town	TRENTO
Postcode	38122
Country	Italy
Webpage	www.fbk.eu
Legal Status of y	vour organisation
Research and Inno	ovation legal statuses

Non-profityes
International organisationno
International organisation of European interest no
Secondary or Higher education establishment no
Research organisationyes
Small and Medium-sized Enterprises (SMEs) no

Public bodyno

Nace code 721 -

Legal person yes



Acronym ENSAR2

Department(s) carrying out the proposed work

Department 1

Department name	ECT*	
Street	Strada delle Tabarelle, 286	☐ Same as organisation address
Town	Trento	
Postcode	38123	
Country	Italy	

Character of dependence	Participant	
-------------------------	-------------	--

	European Commission Proposal Submi		•
European Commission			
Proposal ID	654002	Acronym	ENSAR2
Person in	charge of the proposa	1	

The name and e-mail of contact persons are read-only in the administrative form, only additional details can be edited here. To give access rights and basic contact details of contact persons, please go back to Step 4 of the submission wizard and save the changes.

Title	Prof.]		Sex	 Male 	○ Female
First name	Wolfram			Last nam	e Weise	
E-Mail	weise@ectstar.eu					
Position in org.	Director of ECT*]
Department	ECT*]
Street	Strada delle Tabarel	le, 286				Same as organisation address
Town	Trento			Post code	38123]
Country	Italy]
Website	www.ectstar.eu]
Phone	+00390461314760	Phone 2	+XXX XXXXX	XXX	Fax	+00390461314747

Oth.		interest		
Othe	er co	ntact	person	S

First Name	Last Name	E-mail	Phone
Serena	degli Avancini	serenada@ectstar.eu	0039 0461 314 723



European Commission				
Proposal ID 654002	Acronym ENSAR2			
PIC 998754293	Legal name EBG (Entwicklungs- und Betriebsgesellschaft) MedAustron GmbH			
Short name: EBG	G MedAustron			
Address of the or	rganisation			
Street	Marie Curie-Strasse 5			
Town	Wiener Neustadt			
Postcode	2700			
Country	Austria			
Webpage	www.medaustron.at			
Legal Status of your organisation				

Research and Innovation legal statuses

Public bodyno
Non-profitno
International organisationno
International organisation of European interestno
Secondary or Higher education establishment no
Research organisationno
Small and Medium-sized Enterprises (SMEs) no

Legal person yes

Nace code 86 -



Acronym ENSAR2

Department(s) carrying out the proposed work

Department 1

Department name	Medical Physics	
Street	Marie Curie-Strasse 5	\boxtimes Same as organisation address
Town	Wiener Neustadt	
Postcode	2700	
Country	Austria	

Character of dependence	Participant	
-------------------------	-------------	--

European Commission - Research - Participants Proposal Submission Forms						
Proposal ID 65400)2	Acronym	ENSAR2			
Person in chai	rge of the proposa					
	ail of contact persons a ntact details of contact p					an be edited here. To give access d save the changes.
Title	Mr.]		Sex	 Male 	○ Female
First name	Giulio			Last name	Magrin	
E-Mail	giulio.magrin@med	daustron.at				
Position in org.	Physicist]
Department	Medical Physics]
Street	Marie Curie-Strasse	5				Same as organisation address
Town	Wiener Neustadt			Post code 2	700]
Country	Austria]
Website	www.medaustron.at]
Phone	+43262226100611	Pho	ne 2 +xxx xxxxx	XXXX	Fax	+43262226100319

Other contact persons

First Name	Last Name	E-mail	Phone
Ramona	Mayer	ramona.mayer@medaustron.at	+43262226100301



European Commission				
Proposal ID 654002	Acronym	ENSAR2		
PIC 999991334	Legal name KATHOLIEKE UNIVERSIT	EIT LEUVEN		
Short name: KU	Leuven			
Address of the o	rganisation			
Street	Oude Markt 13			
Town	LEUVEN			
Postcode	3000			
Country	Belgium			
Webpage	www.kuleuven.be			
Legal Status of y	our organisation			
Research and Inno	ovation legal statuses			
	уе		Legal person yes	
	ye			
	ationno ation of European interestno			
	education establishment ye			

Nace code 853 -

Research organisationyes Small and Medium-sized Enterprises (SMEs)no

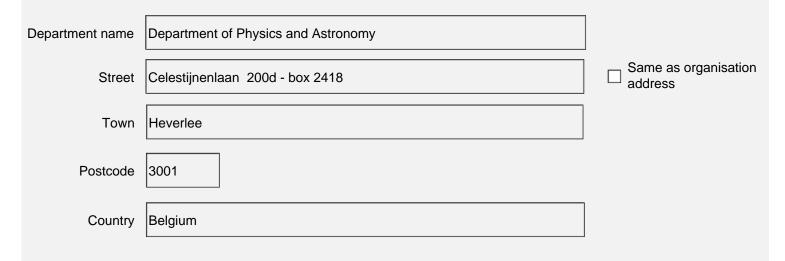
Page 40 of 99



Acronym ENSAR2

Department(s) carrying out the proposed work

Department 1



Character of dependence	Participant	
-------------------------	-------------	--

	ropean Commission roposal Subm		•	ants			
Proposal ID 654002		Acronym	ENSAR2				
Person in charg	e of the proposa	1					
	l of contact persons ar act details of contact p						n be edited here. To give access save the changes.
Title	Prof.				Sex	 Male 	○ Female

First name	Riccardo Last name Raabe	
E-Mail	raabe@kuleuven.be	
Position in org.	Senior Academic Staff]
Department	Department of Physics and Astronomy]
Street	Celestijnenlaan 200d - box 2418	$ \qquad \qquad$
Town	Heverlee Post code 3001]
Country	Belgium]
Website	http://fys.kuleuven.be/iks/]
Phone	+3216327273 Phone 2 +3216327263 Fax	+3216327985

Other contact persons					
First Name	Last Name	E-mail	Phone		
Sofie	Heroes	sofie.heroes@lrd.kuleuven.be	+3216329979		

H2020-CP.pdf - Ver1.88 20140729

Page 42 of 99



European Commission			
Proposal ID 654002	Acronym E	ENSAR2	
PIC 999986290	Legal name UNIVERSITE LIBRE DE BRU	UXELLES	
Short name: ULB			
Address of the org	ganisation		
Street A	Avenue Franklin Roosevelt 50		
Town E	BRUXELLES		
Postcode 1	1050		
Country E	Belgium		
Webpage v	vww.ulb.ac.be		
Legal Status of yo	our organisation		
Research and Innov	vation legal statuses		
-	yes		Legal person yes
	yes		
	tionno tion of European interestno		
	education establishment yes		

Small and Medium-sized Enterprises (SMEs) no

Research organisationyes

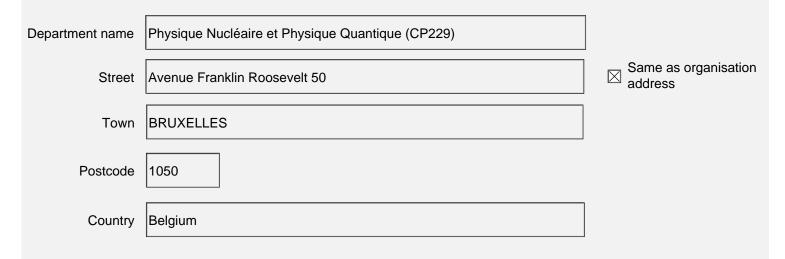
Nace code 853 -



Acronym ENSAR2

Department(s) carrying out the proposed work

Department 1



Character of dependence	Participant	
Character of dependence	Participant	

	European Commission - Proposal Submiss		•		
Proposal ID 65400)2 Ad	cronym EN	SAR2		
Person in chai	rge of the proposal				
			administrative form, only additio back to Step 4 of the submissio		an be edited here. To give access d save the changes.
Title	Prof.		Sex	 Male 	○ Female
First name	Pierre		Last name	Capel	
E-Mail	pierre.capel@ulb.ac.b	e			
Position in org.	Assistant professor]
Department	Physique Nucléaire et l	Physique Qua	antique (CP229)]
Street	Avenue Franklin Roose	evelt 50			Same as organisation address
Town	BRUXELLES		Post code 1	050]
Country	Belgium]
Website	http://pntpm4.ulb.ac.be	/pntpm/Defau	lt.aspx]
Phone	+3226505563	Phone 2	+XXX XXXXXXXXX	Fax	+3226505045



European Commission				
Proposal ID 654002	Acronym ENSAR2			
PIC	Legal name			
999992401	COMMISSARIAT A L ENERGIE ATOMIQUE ET AUX ENERGIES ALTERNATIVES			
Short name: CEA	4			
Address of the organisation				
Street	RUE LEBLANC 25			
Town	PARIS 15			
Postcode	75015			
Country				
Webpage	www.cea.fr			
Legal Status of y	rour organisation			

Research and Innovation legal statuses

Public bodyyes
Non-profityes
International organisationno
International organisation of European interest no
Secondary or Higher education establishment no
Research organisationyes
Small and Medium-sized Enterprises (SMEs) no

Nace code - Not applicable

Legal person yes



Acronym ENSAR2

Department(s) carrying out the proposed work

Department 1

Department name	DSM/IRFU/SPHN	
Street	CEA SACLAY	☐ Same as organisation address
Town	GIF SUR YVETTE CEDEX	
Postcode	91191	
Country	France	

Character of dependence	Participant	
-------------------------	-------------	--

	European Commissior Proposal Submi			-	
Proposal ID 65400)2	Acronym EN	SAR2		
Person in chai	rge of the proposa	I			
			administrative form, only addi b back to Step 4 of the submiss		an be edited here. To give access d save the changes.
Title	Dr.		Sex	 Male 	○ Female
First name	Antoine		Last nan	ne Drouard	
E-Mail	antoine.drouard@c	ea.fr			
Position in org.	Head of Nuclear Stru	ucture Laborato	ry]
Department	DSM/Irfu/SPhN]
Street	CEA Saclay				Same as organisation address
Town	GIF SUR YVETTE C	EDEX	Post code	91191]
Country	France]
Website	www.irfu.cea.fr]
Phone	+33169087352	Phone 2	+XXX XXXXXXXXX	Fax	+33169087584

Other contact persons

First Name	Last Name	E-mail	Phone
Sylvie	Leray	sylvie.leray@cea.fr	+33169081490
Gaëlle	Decroix	gaelle.decroix@cea.fr	+33169081964
Nathalie	Judas	nathalie.judas@cea.fr	+33169087788



European Commission	
Proposal ID 654002	Acronym ENSAR2
PIC 951849846	Legal name Groupement d'interet Public ARRONAX
Short name: GIP	PARRONAX
Address of the o	rganisation
Street	rue ARONNAX 1
Town	Saint-Herblain
Postcode	44817
Country	France
Webpage	www.cyclotron-nantes.fr
Legal Status of y	vour organisation

Research and Innovation legal statuses

Legal person yes

Nace code 721 -



Acronym ENSAR2

Department(s) carrying out the proposed work

Department 1

Department name	Recherche et Developpement	
Street	rue ARONNAX 1	\boxtimes Same as organisation address
Town	Saint-Herblain	
Postcode	44817	
Country	France	

Character of dependence	Participant	
-------------------------	-------------	--

	European Commissio Proposal Subm					
Proposal ID 65400)2	Acronym	ENSAR2			
Person in chai	rge of the propose	al				
	ail of contact persons a ntact details of contact p					an be edited here. To give access d save the changes.
Title	Mr.			Sex	 Male 	○ Female
First name	Renaud			Last name	Devilder	
E-Mail	devilder@arronax-	nantes.fr				
Position in org.	Secretary General					
Department	Research and devel	opment]
Street	rue ARONNAX 1					Same as organisation address
Town	Saint-Herblain			Post code	4817]
Country	France]
Website	www.cyclotron-nante	es.fr]
Phone	+33228212121	Pho	one 2 +xxx xxxxx	XXXX	Fax	+33240948130

Other contact persor	าร	r	
First Name	Last Name	E-mail	Phone

haddad@arronax-nantes.fr

HADDAD

Ferid

Page 51 of 99

+33228212121



European Commission				
Proposal ID 654002	Acronym	ENSAR2		
PIC 999840111	Legal name JUSTUS-LIEBIG-UNIVERS	ITAET GIESSEN	I	
Short name: JLU				
Address of the or	ganisation			
Street I	UDWIGSTRASSE 23			
Town (GIESSEN			
Postcode 3	35390			
Country (Germany			
Webpage v	vww.uni-giessen.de			
Legal Status of yo	our organisation			
Research and Innov	vation legal statuses			
Public body	yes		Legal person	 . yes

Public bodyyes
Non-profityes
International organisationno
International organisation of European interest no
Secondary or Higher education establishment yes
Research organisationyes
Small and Medium-sized Enterprises (SMEs) no

Nace code 853 -



Acronym ENSAR2

Department(s) carrying out the proposed work

Department 1

Department name	II. Physikalisches Institut	
Street	Heinrich-Buff-Ring 14-16	☐ Same as organisation address
Town	Giessen	
Postcode	35392	
Country	Germany	

Character of dependence	Participant	
-------------------------	-------------	--

	European Commissio Proposal Subm		•			
European Commission						
Proposal ID 65400)2	Acronym	ENSAR2			
Person in chai	rge of the proposa	nl				
	ail of contact persons an ntact details of contact p					an be edited here. To give access d save the changes.
Title	Prof.]		Sex	 Male 	○ Female
First name	Christoph			Last name	Scheide	nberger
E-Mail	christoph.scheider	berger@ex	p2.physik.uni	-giessen.de		
Position in org.	Head of the IONAS	Group]
Department	II. Physikalishes Inst	titut]
Street	Heinrich-Buff-Ring 1	4-16				☐ Same as organisation address
Town	Giessen			Post code 3	5392]
Country	Germany]
Website	http://www.uni-giess	en.de/cms/f	bz/fb07/fachgel	biete/physik/]
Phone	+496419933273	Pho	ne 2 + <i>xxx xxx</i>	XXXXXX	Fax	+496419933239

Othe	ər cor	ntact	norg	one
Our		πασι	NEIS	UIIS

First Name	Last Name	E-mail	Phone
Christian	Veldman	christian.veldman@admin.uni-giessen.de	+496419912117



European Commission	
Proposal ID 654002	Acronym ENSAR2
PIC	Legal name
999978627	JOHANNES GUTENBERG UNIVERSITAET MAINZ
Short name: JOG	U Mainz
Address of the org	ganisation
Street S	SAARSTRASSE 21
Town M	/AINZ
Postcode 5	55099
Country C	Germany
Webpage v	vww.uni-mainz.de
Legal Status of yo	our organisation
Research and Innov	ration legal statuses
Public body	yes Legal personyes
Non-profit	yes

Nace code

International organisationno International organisation of European interestno Secondary or Higher education establishmentyes Research organisationyes Small and Medium-sized Enterprises (SMEs)no

- Not applicable

Page 55 of 99



Acronym ENSAR2

Department(s) carrying out the proposed work

Department 1

Department name	Institute für Physik	
Street	Staudinger Weg 7	Same as organisation address
Town	Mainz	
Postcode	D-55122	
Country	Germany	

Character of dependence	Participant	
-------------------------	-------------	--

European Commission - Research - Participants Proposal Submission Forms							
Proposal ID 65400)2	Acronym	ENSAR2				
Person in chai	rge of the propose	al					
	ail of contact persons a ntact details of contact						an be edited here. To give access save the changes.
Title	Prof.				Sex	 Male 	○ Female
First name	Klaus				Last name	Wendt	
E-Mail	kwendt@uni-main;	z.de					
Position in org.	Professor and Work	king Group L	eader				
Department	Physics						
Street	Staudinger Weg 7						Same as organisation address

Post code

D-55122

Fax

+4961313923428

Other contact persons

Town

Country

Website

Phone

Mainz

Germany

+4961313922882

http://www.blogs.uni-mainz.de/fb08-larissa-de/

Phone 2

First Name	Last Name	E-mail	Phone
Julia	Doré	dore@uni-mainz.de	+4961313922882

+xxx xxxxxxxx



Proposal ID 654002	Acronym	ENSAR2
PIC 938698392	Legal name LMU	

Short name: LMU

P

Μ

Address of the organisation

Street	Geschwister-Scholl-Platz 1
Town	Muenchen
Postcode	80539
Country	Germany
Vebpage	www.lmu.de

Legal Status of your organisation

Research and Innovation legal statuses

Public bodyyes
Non-profitno
International organisationno
International organisation of European interest no
Secondary or Higher education establishment yes
Research organisationno
Small and Medium-sized Enterprises (SMEs) no

Legal person yes

Nace code



Acronym ENSAR2

Department(s) carrying out the proposed work

Department 1

Department name	Fakultät für Physik der LMU München	
Street	Am Coulombwall 1	☐ Same as organisation address
Town	Garching	
Postcode	D-85748	
Country	Germany	

Character of dependence	Participant	
-------------------------	-------------	--

European Commission - Research - Participants Proposal Submission Forms							
Proposal ID 65400)2	Acronym	ENSA	R2			
Person in chai	rge of the propose	n l					
	ail of contact persons a ntact details of contact p						an be edited here. To give access d save the changes.
Title	Dr.]			Sex	 Male 	C Female
First name	Peter				Last nam	e Thirolf	
E-Mail	peter.thirolf@phys	ik.uni-muer	nchen.c	le			
Position in org.	Senior Scientist and	Research (Group L	eader]
Department	Faculty of Physics –	LS for Med	ical Phy	vsics]
Street	Am Coulombwall 1						Same as organisation address
Town	Garching				Post code	D-85748]
Country	Germany]
Website	http://www.med.phys	sik.uni-muer	nchen.d	e/index.html]
Phone	+498928914064	Pho	ne 2 🛛 +	-XXX XXXXXX	XX	Fax	+498928914072



European Commission		
Proposal ID 654002	Acronym	ENSAR2
PIC 999852915	Legal name UNIVERSITAET ZU KOEL	LN
Short name: UCC)	
Address of the org	ganisation	
Street /	ALBERTUS MAGNUS PLATZ	Z
Town ł	KOLN	
Postcode 5	50923	
Country C	Germany	
Webpage v	vww.uni-koeln.de	
Legal Status of yo	our organisation	
Research and Innov	vation legal statuses	
Public body	уе	ves Legal person yes

853 -Nace code



Acronym ENSAR2

Department(s) carrying out the proposed work

Department 1

Department name	Institute of Nuclear Physics, University of Cologne	
Street	Zülpicher Straße 77	☐ Same as organisation address
Town	Köln	
Postcode	50937	
Country	Germany	

Character of dependence	Participant	
-------------------------	-------------	--

	European Commissio Proposal Subm		· ·	S		
Proposal ID 65400)2	Acronym	ENSAR2			
Person in cha	rge of the proposa	nl				
	ail of contact persons a ntact details of contact p					n be edited here. To give access save the changes.
Title	Prof.]		Sex	 Male 	○ Female
First name	Peter			Last name	Reiter	
E-Mail	preiter@ikp.uni-ko	eln.de				
Position in org.	Professor					
Department	Institut of Nuclear Ph	nysics				
Street	Zülpicher Straße 77					Same as organisation
Town	Köln			Post code 50)937	
Country	Germany					
Website	http://www.ikp.uni-kc	peln.de/grou	ups/reiter/			
Phone	+492214703624	Pho	one 2 $+xxx x$	~~~~~	Fax	+492214705168



Proposal ID 654002	Acronym ENSAR:	2
PIC 999978239	Legal name NATIONAL CENTER FOR SCIENT	
		IFIC RESEARCH DEMORRITUS
Short name: NC	SRD	
Address of the c	organisation	
Street	Patriarchou Gregoriou Str.	
	AGHIA PARASKEVI	
Postcode		
Country		
Webpage	www.demokritos.gr	
egal Status of	our organisation	
Research and Inn	ovation legal statuses	
Public body	yes	Legal person yes
Non-profit	yes	
-	ationno	
	ation of European interest no	
	r education establishmentno	
Booorch organizati	onyes	

Nace code - Not applicable

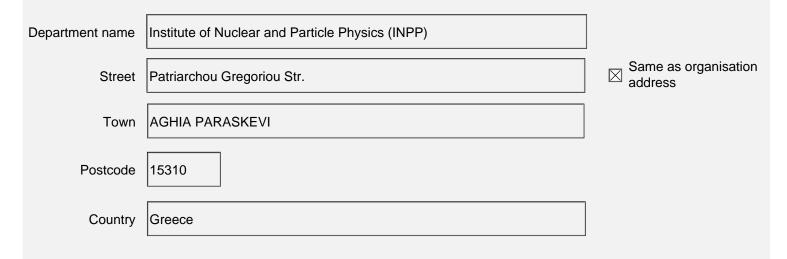
Page 64 of 99



Acronym ENSAR2

Department(s) carrying out the proposed work

Department 1



Character of dependence	Participant	
-------------------------	-------------	--

European Commission - Research - Participants Proposal Submission Forms							
European Commission							
Proposal ID 65400)2	Acronym	ENSA	AR2			
Person in cha	rge of the proposa	1					
				dministrative form, only a back to Step 4 of the subr			can be edited here. To give access d save the changes.
Title	Dr.			Se	х	 Male 	○ Female
First name	Sotirios			Last r	name	Harisso	pulos
E-Mail	sharisop@inp.dem	okritos.gr					
Position in org.	Director of the Institu	te of Nucle	ar and	Particle Physics			
Department	Institute of Nuclear a	ind Particle	Physic	cs (INPP)]
Street	Patriarchou Gregoric	ou Str.					Same as organisation address
Town	AGHIA PARASKEVI			Post coo	de 1	5310]
Country	Greece]
Website	http://www.inp.demo	kritos.gr]
Phone	+302106503511	Pho	ne 2	+xxx xxxxxxxx		Fax	+302106503529

04					
()th	or	cont	art r	norei	nne
Our	CI	COIII	aur		0113

First Name	Last Name	E-mail	Phone
Anastasios	Lagoyannis	lagoya@inp.demokritos.gr	+302106503597



European Commission			
Proposal ID 654002	Acronym	ENSAR2	
PIC	Legal name		
999995796	UNIVERSITA DEGLI STUD	DI DI MILANO	
Short name: UM	IIL		
Address of the o	rganisation		
Street	Via Festa Del Perdono 7		
Town	MILANO		
Postcode	20122		
Country	Italy		
Webpage	www.unimi.it		
Legal Status of y	our organisation		
Research and Inno	ovation legal statuses		
Public body	yes	es Legal person yes	
Non-profit	yes	25	
International organis	ationno		

Nace code

International organisation of European interest no Secondary or Higher education establishment yes Research organisation yes Small and Medium-sized Enterprises (SMEs) no

853 -

Page 67 of 99



Acronym ENSAR2

Department(s) carrying out the proposed work

Department 1

Department name	Dipartimento di Fisica	
Street	Via Celoria 16	☐ Same as organisation address
Town	Milano	
Postcode	20133	
Country	Italy	

Character of dependence	Participant	
-------------------------	-------------	--

European Commission - Research - Participants Proposal Submission Forms						
Proposal ID 65400)2	Acronym	ENSAR2			
Person in chai	rge of the proposal	I				
	ail of contact persons an ntact details of contact p					an be edited here. To give access d save the changes.
Title	Prof.			Sex	 Male 	○ Female
First name	Gianluca			Last name	Colò	
E-Mail	gianluca.colo@mi.ir	nfn.it				
Position in org.	Associate Professor]
Department	Dipartimento di Fisica	a]
Street	Via Celoria 16					Same as organisation address
Town	Milano			Post code 2	20133]
Country	Italy]
Website	http://www.mi.infn.it/~	~colo/]
Phone	+390250317241	Phon	e 2 + <i>xxx xxxx</i>	XXXXX	Fax	+390250317487



European Commission	
Proposal ID 654002	Acronym ENSAR2
PIC 999580539	Legal name FUNDACAO DA FACULDADE DE CIENCIAS DA UNIVERSIDADE DE LISBOA
Short name: FFC	CUL
Address of the or	rganisation
Street	CAMPO GRANDE EDIFICIO C1 PISO 3
Town	LISBOA
Postcode	1749 016
Country	Portugal
Webpage	http://www.fc.ul.pt/node/654
Legal Status of y	rour organisation
Research and Inno	ovation legal statuses
Public body	no Legal person yes
Non-profit	yes
International organisa	ationno

Nace code

International organisation of European interestno Secondary or Higher education establishmentno Research organisationyes Small and Medium-sized Enterprises (SMEs)no

721 -



Acronym ENSAR2

Department(s) carrying out the proposed work

Department 1

Department name	Nuclear Physics Center	
Street	Av. Prof. Gama Pinto 2	☐ Same as organisation address
Town	Lisboa	
Postcode	1649-003	
Country	Portugal	

Character of dependence	Participant	
-------------------------	-------------	--

European Commission - Research - Participants Proposal Submission Forms							
Proposal ID 65400)2	Acronym	ENSA	R2			
Person in cha	rge of the proposal	1					
	ail of contact persons are ntact details of contact pe						can be edited here. To give access ad save the changes.
Title	Mr.				Sex	 Male 	⊂ Female
First name	Daniel				Last name	e Galaviz	Redondo
E-Mail	galaviz@cii.fc.ul.pt						
Position in org.	Assistant Professor						
Department	Nuclear Physics Cen	ter]
Street	Av. Prof. Gama Pinto	2					Same as organisation address
Town	Lisbon				Post code	1649-003]
Country	Portugal]
Website	http://cfnul.cii.fc.ul.pt]
Phone	+351217904804	Pho	one 2	+xxx xxxxxx	XXX	Fax	+351217954288

Other contact	nersons
outor contact	

First Name	Last Name	E-mail	Phone
Lívia	Moreira	Imdmoreira@fc.ul.pt	+351217500448



European Commission	
Proposal ID 654002	Acronym ENSAR2
PIC 999614877	Legal name CENTRO DE INVESTIGACIONES ENERGETICAS, MEDIOAMBIENTALES Y TECNOLOGICAS-CIEM
Short name: CIE	EMAT
Address of the c	organisation
Street	Avenida Complutense 40
Town	MADRID
Postcode	28040
Country	Spain
Webpage	http://www.ciemat.es

Legal Status of your organisation

Research and Innovation legal statuses

Public bodyyes
Non-profityes
International organisationno
International organisation of European interest no
Secondary or Higher education establishment no
Research organisationyes
Small and Medium-sized Enterprises (SMEs) no

Nace code - Not applicable

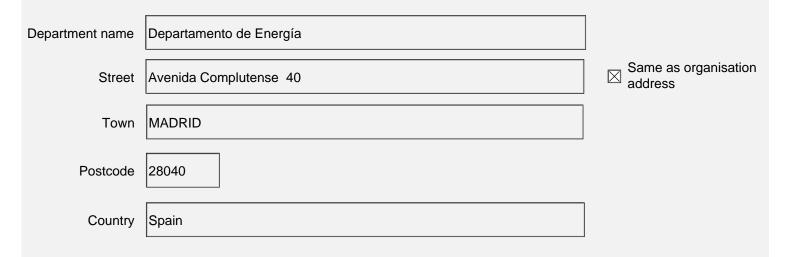
Legal person yes



Acronym ENSAR2

Department(s) carrying out the proposed work

Department 1



Character of dependence	Participant	
-------------------------	-------------	--

European Commission - Research - Participants Proposal Submission Forms						
Proposal ID 65400)2	Acronym	ENSAR2			
Person in chai	rge of the propose	al				
	ail of contact persons a ntact details of contact p					an be edited here. To give access d save the changes.
Title	Dr.			Sex	 Male 	○ Female
First name	Daniel			Last name	Cano Ot	t
E-Mail	daniel.cano@ciema	at.es				
Position in org.	Head of the Nuclear	Innovation L	Jnit]
Department	Please indicate the	department o	f the Contact Poil	nt above in the o	organisatio]
Street	Avenida Complutens	se 40				$ \exists $
Town	MADRID			Post code 2	8040]
Country	Spain]
Website	http://win.ciemat.es/	inweb/]
Phone	+34913466116	Phon	e 2 +xxx xxxxx	XXXX	Fax	+34913466576

04					
Oth	orc	onta	ct n	are	nne
Our		onta		613	UNS

First Name	Last Name	E-mail	Phone
Emilio	Mendoza	emilio.mendoza@ciemat.es	+34913466136



European Commission					
Proposal ID 654002	Acronym ENSAR2				
PIC 9999991722	Legal name AGENCIA ESTATAL CONSEJO SUPERIOR DE INVESTIGACIONES CIENTIFICAS				
Short name: CSI	C				
Address of the o	rganisation				
Street	CALLE SERRANO 117				
Town	MADRID				
Postcode 28006					
Country	Spain				
Webpage	http://www.csic.es				
Legal Status of your organisation					
Research and Inno	ovation legal statuses				

Public bodyyes
Non-profityes
International organisationno
International organisation of European interestno
Secondary or Higher education establishment no

Research organisationyes Small and Medium-sized Enterprises (SMEs)no Legal person yes

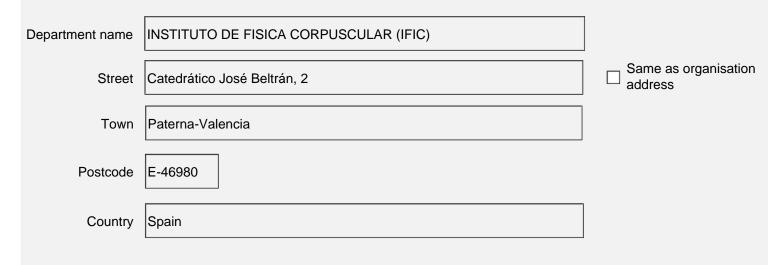
Nace code 721 -



Acronym ENSAR2

Department(s) carrying out the proposed work

Department 1



Character of dependence	Participant	
-------------------------	-------------	--

European Commission - Research - Participants Proposal Submission Forms								
Proposal ID 65400	Proposal ID 654002 Acronym ENSAR2							
Person in chai	rge of the propose	nl						
	ail of contact persons a ntact details of contact p					an be edited here. To give access I save the changes.		
Title	Dr.]		Sex	 Male 	○ Female		
First name	Andres			Last name	Gadea			
E-Mail	andres.gadea@ific	.uv.es						
Position in org.	Senior Researcher	Investigador Ci	entifico - CSIC)]		
Department	INSTITUTO DE FIS	ICA CORPUSC	ULAR (IFIC)]		
Street	Catedrático José Be	ltrán, 2				Same as organisation address		
Town	Paterna-Valencia			Post code	E-46980]		
Country	Spain]		
Website	www.ific.csic.es]		
Phone	+34963544984	Phone 2	+XXX XXXXXX	XX	Fax	+3496963543488		



European Commission	
Proposal ID 654002	Acronym ENSAR2
PIC 999829635	Legal name UNIVERSIDADE DE SANTIAGO DE COMPOSTELA
Short name: US	
Address of the o	rganisation
Street	COLEXIO DE SAN XEROME PRAZXA DO OBR
Town	SANTIAGO DE COMPOSTELA
Postcode	15782
Country	Spain
Webpage	http://www.usc.es
Legal Status of y	vour organisation
Research and Inno	ovation legal statuses
Non-profit	yes

Nace code

International organisationno International organisation of European interestno Secondary or Higher education establishmentyes Research organisationyes Small and Medium-sized Enterprises (SMEs)no

853 -

Page 79 of 99



Acronym ENSAR2

Department(s) carrying out the proposed work

Department 1

Department name	Física de Partículas	
Street	Facultade de Física- Campus Vida	Same as organisation address
Town	Santiago de Compostela	
Postcode	15782	
Country	Spain	

Character of dependence	Participant	
-------------------------	-------------	--

	European Commissio Proposal Subm		•			
Proposal ID 65400)2	Acronym	ENSAR2			
Person in cha	rge of the proposa	n/				
	ail of contact persons an ntact details of contact p					an be edited here. To give access d save the changes.
Title	Dr.]		Sex	 Male 	○ Female
First name	Hector			Last name	Alvarez	
E-Mail	hector.alvarez@us	c.es				
Position in org.	Senior Lecturer					
Department	Física de Partículas]
Street	Facultade de Física	- Campus Vic	la			Same as organisation address
Town	Santiago de Compos	stela		Post code 1	5782]
Country	Spain]
Website]
Phone	+34881813544	Phone	e 2 + <i>xxx xxxxx</i>	XXXX	Fax	+XXX XXXXXXXXXX

Other contact persons

First Name	Last Name	E-mail	Phone
Fernando	Sedano	citt.europeos@usc.es	+34881816204



Commission	
Proposal ID 654002	Acronym ENSAR2
PIC 949549782	Legal name Universidad de Sevilla
Short name: US	E
Address of the o	rganisation
Street	CALLE S. FERNANDO 4 ,
Town	SEVILLA
Postcode	41004
Country	Spain

Webpage www.us.es

Legal Status of your organisation

Research and Innovation legal statuses

Public bodyno
Non-profitno
International organisationno
International organisation of European interestno
Secondary or Higher education establishment no
Research organisationno
Small and Medium-sized Enterprises (SMEs) no

Nace code P - Activities of households

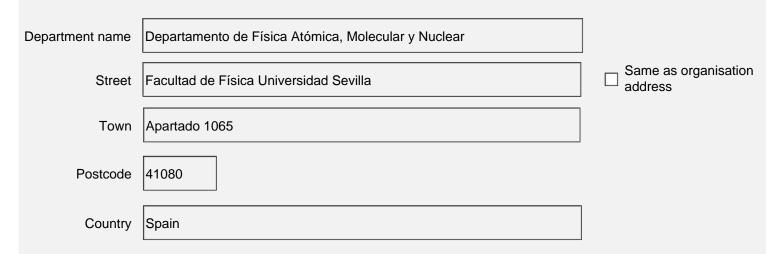
Legal person yes



Acronym ENSAR2

Department(s) carrying out the proposed work

Department 1



Character of dependence	Participant	
Same Group	AGENCIA ESTATAL CONSEJO SUPERIOR DE INVESTIGACIONES CIENTIFICA	

European Commission - Research - Participants Proposal Submission Forms						
Proposal ID 65400)2	Acronym	ENSAR2			
Person in chai	rge of the propose	al				
	ail of contact persons a ntact details of contact					an be edited here. To give access I save the changes.
Title	Dr.			Sex	 Male 	○ Female
First name	Antonio			Last name	e Moro	
E-Mail	moro@us.es					
Position in org.	Associate Professo	r]
Department	Departamento de F	ísica Atómic	a, Molecular y Nu	clear]
Street	Facultad de Física.	Universidad	de Sevilla Aparta	do 1065		Same as organisation address
Town	Sevilla			Post code	41080	

Country

Website

Phone

Spain

+34954559511

http://departamento.us.es/fisamyn/

Phone 2

First Name	Last Name	E-mail	Phone
José Miguel	Arias Carrasco	ariasc@us.es	+34954559506

+XXX XXXXXXXXX

Fax

+34954554445



European Commission	
Proposal ID 654002	Acronym ENSAR2
PIC 999980567	Legal name THE UNIVERSITY OF LIVERPOOL
Short name: ULI	'V
Address of the o	rganisation
Street	BROWNLOW HILL 765 FOUNDATION BUILDIN
Town	LIVERPOOL
Postcode	L69 7ZX
Country	United Kingdom
Webpage	www.liverpool.ac.uk
Legal Status of y	vour organisation
Research and Inne	ovation legal statuses
	yes Legal person yes
International organis	ationno

Nace code

853 -

Page 85 of 99



Acronym ENSAR2

Department(s) carrying out the proposed work

Department 1

Department name	Department of Physics	
Street	Oliver Lodge Laboratory	☐ Same as organisation address
Town	Liverpool	
Postcode	L69 7ZE	
Country	United Kingdom	

Character of dependence	Participant	

	European Commissio Proposal Subm					
Proposal ID 65400)2	Acronym	ENSAR2			
Person in cha	rge of the propose	al				
	ail of contact persons a ntact details of contact p					an be edited here. To give access d save the changes.
Title	Dr.]		Sex	 Male 	○ Female
First name	Andrew			Last name	Boston	
E-Mail	a.j.boston@liverpo	ol.ac.uk				
Position in org.	Reader]
Department	Department of Phys	ics]
Street	Oliver Lodge Labora	itory				☐ Same as organisation address
Town	Liverpool			Post code	69 7ZE]
Country	United Kingdom]
Website]
Phone	+441517946776	Phor	ne 2 +xxx xxx	XXXXXX	Fax	+441517943348

Other contact persons

First Name	Last Name	E-mail	Phone
Marife	Zudaire	mzudaire@liv.ac.uk	+441517948724
Suzanne	Halpin	s.halpin@liverpool.ac.uk	+441517948724

Page 87 of 99



European Commission	
Proposal ID 654002	Acronym ENSAR2
PIC 999978336	Legal name UNIVERSITY OF YORK
Short name: UoY	
Address of the or	rganisation
Street	HESLINGTON
Town	YORK NORTH YORKSHIRE
Postcode	YO10 5DD
Country	United Kingdom
Webpage	http://www.york.ac.uk

Legal Status of your organisation

Research and Innovation legal statuses

Public bodyyes
Non-profityes
International organisationno
International organisation of European interest no
Secondary or Higher education establishment yes
Research organisationyes
Small and Medium-sized Enterprises (SMEs) no

Nace code 853 -

Legal person yes



Acronym ENSAR2

Department(s) carrying out the proposed work

Department 1

Department name	Physics	
Street	HESLINGTON	\boxtimes Same as organisation address
Town	YORK NORTH YORKSHIRE	
Postcode	YO10 5DD	
Country	United Kingdom	

Character of dependence	Participant	

	European Commissio Proposal Subm		· · · · · ·		-	
Proposal ID 65400)2	Acronym	ENSAR2			
Person in chai	rge of the proposa	nl –				
	ail of contact persons a ntact details of contact p					an be edited here. To give access d save the changes.
Title	Dr.]		Sex	 Male 	○ Female
First name	David			Last name	Jenkins	
E-Mail	david.jenkins@yor	k.ac.uk				
Position in org.	Reader]
Department	Physics]
Street	HESLINGTON					Same as organisation Address
Town	YORK NORTH YOR	KSHIRE		Post code Y	O10 5DD]
Country	United Kingdom]
Website	http://www.york.ac.u	k]
Phone	+441904322248	Pho	ne 2 +xxx xxxx	XXXXX	Fax	+XXX XXXXXXXXXX

Other contact persons

First Name	Last Name	E-mail	Phone
David	Lauder	david.lauder@york.ac.uk	+441904322946



European Commission	·
Proposal ID 654002	Acronym ENSAR2
PIC 999869890	Legal name Magyar Tudomanyos Akademia Atommagkutato Intezete
Short name: ATO	MKI-HAS
Address of the org	ganisation
Street I	BEM TER 18/C
Town [DEBRECEN
Postcode I	14026
Country H	lungary
Webpage v	vww.atomki.hu
Legal Status of yo	our organisation
Research and Innov	vation legal statuses
Public body	no Legal person yes

Public bodyno
Non-profityes
International organisationno
International organisation of European interest no
Secondary or Higher education establishment yes
Research organisationyes
Small and Medium-sized Enterprises (SMEs) no

721 -Nace code



Acronym ENSAR2

Department(s) carrying out the proposed work

Department 1

Department name	Section of Ion Beam Physics	
Street	BEM TER 18/C	\boxtimes Same as organisation address
Town	DEBRECEN	
Postcode	H4026	
Country	Hungary	

Character of dependence	Participant	
-------------------------	-------------	--

	European Commissio Proposal Subm		•			
Proposal ID 65400)2	Acronym	ENSAR2			
Person in chai	rge of the proposa					
	ail of contact persons a ntact details of contact p					an be edited here. To give access d save the changes.
Title	Dr.]		Sex	 Male 	○ Female
First name	Zoltán			Last name	Elekes	
E-Mail	elekes@atomki.mt	a.hu				_
Position in org.	Senior research fello)W				
Department	Section of Ion Beam	Physics]
Street	BEM TER 18/C					$\begin{tabular}{ c c c }\hline & Same as organisation \\ \hline & address \end{tabular}$
Town	DEBRECEN			Post code H	4026]
Country	Hungary]
Website	www.atomki.hu/aton	nki/IonBeam/i	ndex_en.html]
Phone	+3652509237	Phone	e 2 +xxx xxxx	XXXXX	Fax	+3652416181



Acronym ENSAR2

3 - Budget for the proposal

Participant	Country	(A) Direct personnel costs/€	(B) Other direct costs/€	(C) Direct costs of sub- contracting/€	(D) Direct costs of providing financial support to third parties/€	(E) Costs of inkind contributions not used on the beneficiary's premises/€	(F) Indirect Costs /€ (=0.25(A+B-E))	(G) Special unit costs covering direct & indirect costs / €	(H) Total estimated eligible costs /€ (=A+B+C+D+F +G)	(I) Reimburse- ment rate (%)	(J) Max. grant / € (=H*I)	(K) Requested grant / €
		?	?	?	?	?	?	?	?	?	?	?
GANIL	FR	492 900	740 560	0	0	0	308 365	489 300	2 031 125	100	2 031 125	2 031 125
INFN	IT	337 800	356 610	0	0	0	173 603	411 488	1 279 501	100	1 279 501	1 279 501
CERN	СН	134 000	366 396	0	0	0	125 099	387 504	1 012 999	100	1 012 999	1 012 999
JYU	FI	53 900	312 400	0	0	0	91 575	315 000	772 875	100	772 875	772 875
CNRS	FR	298 750	293 924	38 000	0	0	148 169	262 532	1 041 375	100	1 041 375	1 041 375
GSI	DE	96 000	233 819	0	0	0	82 455	104 601	516 875	100	516 875	516 875
RUG	NL	70 000	136 341	0	0	0	51 585	225 449	483 375	100	483 375	483 375
IFJ PAN	PL	40 000	64 561	0	0	0	26 140	55 854	186 555	100	186 555	186 555
UNIWARSAW	PL	71 000	101 772	0	0	0	43 193	121 980	337 945	100	337 945	337 945
IFIN-HH	RO	30 660	85 140	0	0	0	28 950	40 250	185 000	100	185 000	185 000

H2020-CP.pdf - Ver1.88 20140729

This proposal version was submitted by Muhsin Harakeh on 02/09/2014 15:51:56 CET. Issued by the Participant Portal Submission Service.



Acronym ENSAR2

Participant	Country	(A) Direct personnel costs/€	(B) Other direct costs/€	(C) Direct costs of sub- contracting/€	(D) Direct costs of providing financial support to third parties/€	(E) Costs of inkind contributions not used on the beneficiary's premises/€	(F) Indirect Costs /€ (=0.25(A+B-E))	(G) Special unit costs covering direct & indirect costs / €	(H) Total estimated eligible costs /€ (=A+B+C+D+F +G)	(I) Reimburse- ment rate (%)	(J) Max. grant / € (=H*I)	(K) Requested grant / €
		?	?	?	?	?	?	?	?	?	?	?
FBK	IT	0	101 984	0	0	0	25 496	101 520	229 000	100	229 000	229 000
EBG MedAustron	AT	0	32 000	0	0	0	8 000	0	40 000	100	40 000	40 000
KU Leuven	BE	53 900	23 000	0	0	0	19 225	0	96 125	100	96 125	96 125
ULB	BE	100 000	0	0	0	0	25 000	0	125 000	100	125 000	125 000
CEA	FR	144 400	54 000	0	0	0	49 600	0	248 000	100	248 000	248 000
GIP ARRONAX	FR	47 000	3 000	0	0	0	12 500	0	62 500	100	62 500	62 500
JLU	DE	37 000	83 000	0	0	0	30 000	0	150 000	100	150 000	150 000
JOGU Mainz	DE	58 500	1 000	0	0	0	14 875	0	74 375	100	74 375	74 375
LMU	DE	0	42 400	0	0	0	10 600	0	53 000	100	53 000	53 000
UCO	DE	70 000	12 000	0	0	0	20 500	0	102 500	100	102 500	102 500
NCSRD	EL	0	48 000	0	0	0	12 000	0	60 000	100	60 000	60 000

H2020-CP.pdf - Ver1.88 20140729

This proposal version was submitted by Muhsin Harakeh on 02/09/2014 15:51:56 CET. Issued by the Participant Portal Submission Service.



Acronym ENSAR2

Participant	Country	(A) Direct personnel costs/€	(B) Other direct costs/€	(C) Direct costs of sub- contracting/€	(D) Direct costs of providing financial support to third parties/€	(E) Costs of inkind contributions not used on the beneficiary's premises/€	(F) Indirect Costs /€ (=0.25(A+B-E))	(G) Special unit costs covering direct & indirect costs / €	(H) Total estimated eligible costs /€ (=A+B+C+D+F +G)	(I) Reimburse- ment rate (%)	(J) Max. grant / € (=H*I)	(K) Requested grant / €
		?	?	?	?	?	?	?	?	?	?	?
UMIL	ІТ	72 000	6 000	0	0	0	19 500	0	97 500	100	97 500	97 500
FFCUL	PT	28 000	2 400	0	0	0	7 600	0	38 000	100	38 000	38 000
CIEMAT	ES	37 000	3 000	0	0	0	10 000	0	50 000	100	50 000	50 000
CSIC	ES	136 000	71 700	0	0	0	51 925	0	259 625	100	259 625	259 625
USC	ES	68 000	16 400	0	0	0	21 100	0	105 500	100	105 500	105 500
USE	ES	100 000	32 000	0	0	0	33 000	0	165 000	100	165 000	165 000
ULIV	UK	0	73 000	0	0	0	18 250	0	91 250	100	91 250	91 250
UoY	UK	40 000	6 000	0	0	0	11 500	0	57 500	100	57 500	57 500
ATOMKI-HAS	HU	0	38 000	0	0	0	9 500	0	47 500	100	47 500	47 500
Total		2 616 810	3 340 407	38 000	0	0	1 489 305	2 515 478	10 000 000		10 000 000	10 000 000

H2020-CP.pdf - Ver1.88 20140729

This proposal version was submitted by Muhsin Harakeh on 02/09/2014 15:51:56 CET. Issued by the Participant Portal Submission Service.



Acronym ENSAR2

4 - Ethics issues table

1. HUMAN EMBRYOS/FOETUSES		Page
Does your research involve Human Embryonic Stem Cells (hESCs)?	⊖Yes ⊙No	
Does your research involve the use of human embryos?	⊖Yes ⊙No	
Does your research involve the use of human foetal tissues / cells?	⊖Yes ⊙No	
2. HUMANS		Page
Does your research involve human participants?	⊖Yes ●No	
Does your research involve physical interventions on the study participants?	⊖Yes ⊙No	
Does it involve invasive techniques?	⊖Yes ⊙No	
3. HUMAN CELLS / TISSUES		Page
Does your research involve human cells or tissues (other than from Human Embryos/ Foetuses, i.e. section 1)?	⊖Yes ⊙No	
4. <u>PERSONAL DATA</u> (ii)		Page
Does your research involve personal data collection and/or processing?	⊖Yes ⊙No	
Does your research involve further processing of previously collected personal data (secondary use)?	⊖Yes ⊙No	
5. <u>ANIMALS</u> (iii)		Page
Does your research involve animals?	⊖Yes ⊙No	

H2020-CP.pdf - Ver1.88 20140729

Page 97 of 99



Proposal ID 654002	Acronym	ENSAR2				
6. THIRD COUNTRIES						Page
Does your research involve non-EU co	untries?			⊖ Yes	No	
Do you plan to use local resources (e material, live animals, human remains, flora samples, etc.)? (v)					● No	
Do you plan to import any material from For data imports, please fill in also sect For imports concerning human cells or	tion 4.			⊖Yes	No	
Do you plan to export any material from For data exports, please fill in also secu For exports concerning human cells or	tion 4.			⊖Yes	● No	
If your research involves <u>low and/or low</u> measures foreseen? (vii)	ver middle	income countries, are b	enefits-sharing	⊖Yes	No	
Could the situation in the country put th	e individua	als taking part in the res	earch at risk?	⊖Yes	No	
7. ENVIRONMENT & HEALTH and SA See legal references at the end of the section. (v						Page
Does your research involve the us environment, to animals or plants? For research involving animal experime			e harm to the	⊖ Yes	⊙ No	
Does your research deal with endange	red fauna a	and/or flora and/or prote	cted areas?	⊖ Yes	No	
Does your research involve the use including research staff? For research involving human participa			arm to humans,	⊖ Yes	⊙ No	
8. <u>DUAL USE</u> (vii)						Page
Does your research have the potential	for military	applications?		⊖ Yes	● No	
9. MISUSE						Page
Does your research have the potential	for malevo	blent/criminal/terrorist ab	ouse?	⊖ Yes	No	
10. OTHER ETHICS ISSUES						Page
Are there any other ethics issues that s	hould be t	aken into consideration?	Please specify	∩ Yes	No	

I confirm that I have taken into account all ethics issues described above and that, if any ethics issues apply, I will complete the ethics self-assessment and attach the required documents.

H2020-CP.pdf - Ver1.88 20140729

Page 98 of 99



Acronym ENSAR2

5 - Call specific questions

Open Research Data Pilot in Horizon 2020

If selected, all applicants have the possibility to participate in the <u>Pilot on Open Research Data in Horizon 2020</u>¹, which aims to improve and maximise access to and re-use of research data generated by actions. Participating in the Pilot does not necessarily mean opening up all research data. Actions participating in the Pilot will be invited to formulate a Data Management Plan in which they will determine and explain which of the research data they generate will be made open.

We wish to participate in the Pilot on Open Research Data in Horizon 2020 on a voluntary basis OYes ONo

Participation in this Pilot does not constitute part of the evaluation process. Proposals will not be evaluated favourably because they are part of the Pilot and will not be penalised for not participating.

¹ According to article 43.2 of Regulation (EU) No 1290/2013 of the European Parliament and of the Council, of 11 December 2013, laying down the rules for participation and dissemination in "Horizon 2020 - the Framework Programme for Research and Innovation (2014-2020)" and repealing Regulation (EC) No 1906/2006.

Data management activities

The use of a <u>Data Management Plan (DMP)</u> is required for projects participating in the <u>Open Research Data Pilot in Horizon 2020</u>, in the form of a deliverable in the first 6 months of the project.

All other projects may deliver a DMP on a voluntary basis, if relevant for their research.

Are data management activities relevant for your proposed project?	
A Data Management Plan will be delivered (Please note: Projects participating in the Open Research Data Pilot must include a Data Management Plan as a deliverable in the first 6 months of the project).	\boxtimes
Data Management is part of a Work Package.	\boxtimes
Data Management will be integrated in another way.	

HORIZON2020 Call: H2020-INFRAIA-2014-2015 Topic: INFRAIA-1-2014-2015 Type of action: RIA

European Nuclear Science and Application Research 2

Acronym: ENSAR2 Number: 654002

List of participants

Participant No	Participant organisation name	Participant short name	Country
1 (Coordinator)	Grand Accélérateur National d'Ions Lourds	GANIL	France
2	Istituto Nazionale de Fisica Nucleare	INFN	Italy
3	European Organisation for Nuclear Research	CERN	Switzerland
4	Jyvaskylan Yliopisto	JYU	Finland
5	Centre National de la Recherche Scientifique	CNRS	France
6	GSI Helmholtzzentrum für Schwerionenforschung GmbH	GSI	Germany
7	Rijksuniversiteit Groningen	RUG	Netherlands
8	Instytut Fizyki Jądrowej im. H. Niewodniczańskiego Polskiej Akademii Nauk	IFJ PAN	Poland
9	University of Warsaw	UNIWARSAW	Poland
10	Institutul National De Cercetare -Dezvoltare Pentru Fizica Si Inginerie Nucleara "Horia Hulubei"	IFIN-HH	Romania
11	Fondazione Bruno Kessler	FBK	Italy
12	EBG MedAustron	EBG MedAustron	Austria
13	Katholieke Universiteit Leuven	KU Leuven	Belgium
14	Université Libre de Bruxelles	ULB	Belgium
15	Commissariat à l'Énergie atomique et aux Énergies alternatives	CEA	France
16	GIP ARRONAX	GIP ARRONAX	France
17	Justus-Liebig-Universität Giessen	JLU	Germany
18	Johannes Gutenberg Universität Mainz	JOGU Mainz	Germany
19	Ludwig-Maximillians-Universität München	LMU	Germany
20	University of Cologne	UCO	Germany
21	National Center for Scientific Research "Demokritos"	NCSRD	Greece
22	University of Milan	UMIL	Italy
23	Fundação da Faculdade de Ciências da Universidade de Lisboa	FFCUL	Portugal
24	Centro de Investigaciones Energéticas, Medioambientales y Tecnológicas	CIEMAT	Spain
25	Agencia Estatal Consejo Superior de Investigaciones Científicas	CSIC	Spain
26	University of Santiago de Compostela	USC	Spain
27	University of Seville	USE	Spain
28	University of Liverpool	ULIV	UK
29	University of York	UoY	UK
30	Institute for Nuclear Research, Hungarian Academy of Sciences	MTA Atomki	Hungary

Table of Contents

1.	Ex	celle	nce	4
1	.1	Ob	jectives	4
1	.2	Rel	ation to the work programme	5
1	.3	Co	ncept and approach	5
	1.3	.1	Overall concept	5
	1.3	.2	Integration of participating Research Infrastructures	6
	1.3	.3	National or international research and innovation activities	6
	1.3	.4	Overall approach, methodology and associated work plan	7
	1.3	.5	Sex and/or gender analysis	7
1	.4	Am	bition	7
	1.4	.1	Beyond the state-of-the-art	7
	1.4	.2	Innovation potential	10
2.	Im	pact		10
2	.1	Exp	pected impact	10
	2.1	.1	Project contribution	10
	2.1	.2	Barriers/obstacles to the impact achievements	12
2	.2	Me	asures to maximise impact	13
a)	Dis	semination and exploitation of results	13
	2.2	.1	Draft 'plan for the dissemination and exploitation of the project's results'	13
	2.2	.2	Achievement of the expected impacts	13
	2.2	.3	Research data management	13
b)	Сог	nmunication activities	14
	2.2	.4	Communication measures for promoting the project and its findings	14
	2.2	.5	Impact of communication activities	15
3.	Im	plem	nentation	15
3	.1	Wo	rk plan — Work packages, deliverables and milestones	15
	3.1	.1	Brief presentation of the overall structure of the work plan	15
	3.1	.2	Timing of the different work packages and their components	16
	3.1	.3	Table 3.1a: Work package description	23
	3.1	.3.1	Networking Activities	23
	3.1	.3.2	Joint Research Activities	
	3.1	.3.3	Transnational Access Activities	55
	3.1	.4	Table 3.1b: List of work packages	79
	3.1	.5	Table 3.1c: List of major deliverables	79
	3.1	.6	Graphical presentation of the components showing how they inter-relate	
3	.2	Ma	nagement structure and procedures	
	3.2	.1	Organisational structure and decision-making mechanisms	
	3.2	.2	Table 3.2a: List of Milestones	85
EN	SAR	2	2	

3.2.3	Innovation management	
3.2.4	Table 3.2b: Critical risks	89
3.2.5	Table 3.2c: Trans-national access to be provided	92
3.3 Co	nsortium as a whole	93
3.3.1	Description of the consortium	93
3.3.2	Industrial/commercial involvement in the project	94
3.4 Re	sources to be committed	94
3.4.1	Table 3.4a: Summary of staff effort	95
3.4.2	Table 3.4b: Other direct costs	97

1. Excellence

Physical Sciences - Advanced Communities

- Detectors for future accelerators.
- \blacksquare Research infrastructures for nuclear physics.
- European planetary science.

1.1 Objectives

In order to carry out research at the forefront of fundamental nuclear science, our community of nuclear scientists profits from the diverse range of large research infrastructures (RIs) existing in Europe. These RIs can supply different species of ion beams and energies but are complementary in their provision of beams and address different aspects of nuclear structure, nuclear reactions and nuclear astrophysics. In this way, we can learn how the nuclear forces arising from the interaction between the building blocks of neutrons and protons manifest themselves in the rich structure of nuclei, and how different isotopes of elements are synthesised in primeval stellar processes.

These European nuclear-physics facilities are world-class and excel in comparison with facilities elsewhere in the world. Furthermore, the vibrant European nuclear-physics community has made great efforts in the past to make the most efficient and effective use of these facilities by developing the most advanced and novel equipment needed to pursue the excellent scientific programmes proposed at them. Our **community also has a long tradition of applying state-of-the-art developments in nuclear instrumentation to other research fields (e.g. archaeology) and to benefit humanity (e.g. medical imaging).** Together with multidisciplinary and application-oriented research at these facilities, these activities ensure a high-level of socioeconomic impact. This has been done under the auspices of NuPECC (Nuclear Physics European Collaboration Committee) and drawing support from previous EC framework programmes. This community strives to do the same in the future and has delineated the steps needed to pursue coherent research programmes at these facilities. This was done within the framework of the Roadmap and Long-Range Plan (LRP) of NuPECC which has been published in 2010. In this LRP, NuPECC addressed future perspectives in six major subfields of research in nuclear physics and re-emphasised the role of the European Network of complementary large-scale facilities where past achievements and future perspectives for research in nuclear physics are excellent. In this LRP, recommendations for future Pan-European facilities are also given.

ENSAR2 is the integrating activity (IA) for European nuclear scientists who are performing research in three of the major subfields defined by NuPECC: Nuclear Structure and Dynamics, Nuclear Astrophysics and Nuclear Physics Tools and Applications. Its core aim is to provide access to nine of the complementary world-class large-scale facilities: GANIL (F), GSI (D), joint LNL-LNS (I), JYFL (FI), KVI-CART (NL), CERN-ISOLDE (CH), ALTO (F), joint IFIN-HH/ELI-NP (RO) and NLC (PL). These facilities provide stable and radioactive ion beams of excellent qualities ranging in energies from tens of keV/u to a few GeV/u and intense photon beams up to 20 MeV energy. The stable-ion beams range from protons to uranium. Radioactive ion beams are produced using the two complementary methods of in-flight fragmentation (IFF) and isotope separation on-line (ISOL), so that several hundred isotopes are available for the users. The high-intensity, high-energy photon beams are produced by laser back-scattering from high-energy electron beams. In addition, the **infrastructure ECT*** (I) will provide a unique place for meeting, seminars and workshops to the community.

These infrastructures will be offering access to a very large, wide and diverse user community. The size of this community of physicists in nuclear structure, nuclear astrophysics, and applications of nuclear science in addition to the staff that is involved in accelerator and detector development and in running the facilities ranges between 2700-3000 scientists and highly qualified engineers according survev bv to a **NuPECC** (http://www.nupecc.org/pub/) and a more recent one by e (Nuclear Physics ERA-NET), which was published as brochure. The facilities will also provide an increased amount of beam time for applications of nuclear techniques.

To enhance the access to these facilities, the community has defined a number of **Joint Research Activities** (**JRAs**), using as main criterion scientific and technical promise. These activities deal with novel and innovative technologies to improve the operation of the facilities. They are in general relevant to more than one facility and rely on strong participation of the European university groups. These activities involve all facets of operation of an accelerator facility starting with the improvement of laser techniques for the production and study of Rare Ion Beams (**RESIST**) and various developments for ISOL beam production and use (**EURISOL**). In parallel, technological developments on accelerators, spectrometers and electronics will be performed for stable-ion beam facilities with the direct applications of the production of radioisotopes for medicine and the improvement of

identification of reaction products at low energies (**TecHIBA**). Complementary activities will develop new technologies and methods for the simultaneous detection of particles and gamma rays with same type of detectors (**PASPAG**) and 3-dimensional gamma-ray tracking with high-resolution germanium detectors (**PSeGe**). In addition, general platforms for physics models, event generators and analysis tools will be created and a study on data management will be performed (**SATNuRSE**). The development of modern theoretical tools for describing, interpreting, and predicting experimental results will support the work in nuclear-physics facilities (**TheoS**). Particular importance is attributed to all RTD work, which will or might lead to industrial applications, as radioisotopes in TecHIBA, scintillators in PASPAG, 3-dimensional position-sensitive detectors in PSeGe or new concepts for solid-state laser technology in RESIST.

The network activities of ENSAR2 have been set-up with specific actions to strengthen the community work in TAs and JRAs. In this vein, the scientific interests of the nuclear structure and nuclear astrophysics communities are discussed within NuSPRA to optimise use of the large RIs. Furthermore, cooperation about ECR ion sources (MIDAS) completes beam developments in JRAs. Dissemination on nuclear spectroscopy instrumentation (NUSPIN) and gas-filled detectors and systems (GDS) ensures an efficient transfer of knowledge between scientists. Enhancement of collaboration between large-scale and small-scale facilities improves the development and tests of high-level equipment and enhances training of young researchers (ENSAF). Networks stimulate also innovation, relationships with industry (NuPIA) and application-oriented research, in particular about technologies for nuclear medicine and studies of radiation biological effects (MediNet). In addition to these networks, the managing network FISCO2 will insure a smooth running of the integrating activity as a whole in all aspects of technical, scientific, financial, administrative, contractual and legal activities. It will supervise an impact study on TA infrastructures and on ENSAR2 itself. FISCO2 will also stimulate dissemination of knowledge and outreach activities.

All of the activities proposed by **ENSAR2** have objectives which can be achieved within the project lifetime as indicated by the milestones and deliverables that have been marked for each of the activities. These milestones and the deliverables of the activities are well defined and measurable in timing and content.

1.2 Relation to the work programme

ENSAR2 is dedicated to the work programme topic: "Research infrastructures for nuclear physics. This activity aims at furthering the integration of, and access to, the key research infrastructures in Europe for studying the properties of exotic nuclei or of nuclear matter at extreme conditions."

ENSAR2 proposes indeed open access to the top-level European infrastructures in this field, all of them among the world-class facilities. For the first time, IA support will be offered for the joint IFIN-HH/ELI-NP (RO) infrastructure in Romania and the NLC (PL) infrastructure in Poland. This is in fulfilment of the plan made in the Integrating Activity ENSAR under FP7 and in accordance with the spirit of enlarging the ERA (European Research Area) as stipulated by the EC. Moreover, basically in all the other seven IA infrastructures upgraded instrumentation and novel beams from new accelerator systems will be available for the users. Most prominent are the new Radioactive Ion Beams to be available from SPIRAL2 at GANIL, HIE-ISOLDE at CERN and SPES at LNL. These facilities bridge the technological gap between the present-day ISOL facilities and EURISOL, the next generation ISOL facility (ESFRI) for the nuclear-physics community.

Three of the nine infrastructures are involved in ESFRI projects: Beams from SPIRAL2 at GANIL will be available for the users in 2015. High-quality and high-intensity energetic gamma-ray beams will open up a new era for nuclear physicists at ELI-NP. In addition many of the activities at GSI will focus on developments for FAIR.

1.3 Concept and approach

1.3.1 Overall concept

The user community of ion-beam infrastructures for nuclear physics is currently in a transition phase going from the current accelerators to a new generation of facilities: SPIRAL2 at GANIL (F), ELI-NP at IFIN-HH (RO), FAIR at GSI (G), HIE-ISOLDE at CERN (CH) and SPES at LNL (I). ENSAR2 is meant to support this important change.

It is ENSAR2's top priority:

- to ensure that the European communities of Nuclear Structure, Nuclear Reactions, Nuclear Astrophysics and Applications of Nuclear Science concentrate on the most prominent Joint Research Activities, for further improvements and extensions of the RI facilities,
- to stimulate multidisciplinary and application-oriented research,

- to promote the most needed R&D, as identified by the community, using as main criterion scientific and technical promise, combined with a rather rapid applicability,
- to focus on activities that are in general relevant to more than one facility, and
- to benefit from the R&D potential of the European university groups, often in leading positions.

To fulfil these objectives, **ENSAR2 strategy** is addressing various aspects that cover all current topics of interest for this community:

- Access to existing large RIs that have proven to provide high level quality services to users.
- Access to new and/or upgraded infrastructures, facilities and instruments
- R&D for the benefit of experimental studies:
 - o Production and acceleration of new beams at higher intensity and purity
 - Development of detectors for both gammas and particles with higher position sensitivity allowing for simultaneous detection with same detector array and with adapted state-of-the-art electronics
 - Theoretical support to experimentalists for nuclear structure and reaction studies
 - o Simulations, event generators and data management
- Networking and dissemination actions to strengthen the community's knowledge and know-how regarding:
 - o Developments for accelerators and detectors
 - o Small-scale facilities to reinforce and complement large-scale facilities
 - Progress in the ENSAR2 fundamental research subfields and optimising use of large RIs towards strengthening nuclear structure and nuclear astrophysics research.
- Broadening of fundamental research towards innovation and applications:
 - Networking on innovation actions between ENSAR2 consortium and industry
 - Nuclear physics for medicine: developments of dedicated detectors, ion-beam therapy, production of radioisotopes.
 - Applications of specific R&D works: ion sources for industry, homeland security, imaging techniques.

1.3.2 Integration of participating Research Infrastructures

ENSAR2 proposes access to infrastructures located in western and eastern European countries – from France to Romania– as in northern and southern member states – from Finland to Italy. These European Research Infrastructures in Nuclear Physics have in the recent past fostered a culture of cooperation between them at all levels under the guidance of NuPECC and through activities in earlier EC framework programmes. As observed in the former EC framework programmes, such an integrated activity project enhances participation of European researchers in experiments, especially participation of young researchers. New users from non-beneficiary countries, as Ireland, received also EC support. More generally, the ENSAR2 infrastructures are highly international as they have users coming for a large part from other European countries and also from abroad.

Each infrastructure has a **Programme Advisory Committee** (**PAC**), constituted of international experts, for the selection of the experimental proposals based on scientific merits and feasibility. In addition, ENSAR2 will have a **Facility Coordination Group** (**FCG**), comprising directors of infrastructures and chairpersons of PACs. The FCG is meant for exchange of good practices and harmonisation of scientific policies. Therefore, ENSAR2 will propose a very large choice of infrastructures and instruments to users through a common structured organisation with a high-level selection system, taking into account characteristic features of each infrastructure.

1.3.3 <u>National or international research and innovation activities</u>

Outside Europe, ENSAR2 infrastructures have special links with Japan (RIKEN, Tokyo & RCNP, Osaka), China (IMP, Lanzhou), United States (NSCL, East Lansing, MI & ANL, Argonne, IL), Canada (TRIUMF, Vancouver), South Africa (iThemba, Cape Town). European researchers collaborate with researchers from these institutes to perform joint experiments at ENSAR2 infrastructures in Europe or at one of the above-mentioned research infrastructures abroad taking advantage of the complementarity of the facilities. In several cases these collaborations involve moving detectors from Europe to these international infrastructures and vice versa. A recent shining example is the deployment of the European advanced gamma-detection array EURICA for a prolonged experimental campaign at RIKEN. The current approach of global cooperation is up to now mainly organised case by case. FCG will also propose a harmonisation of cooperation of all transnational access infrastructures including the international sister institutes.

In ENSAR2, a special work package, NuPIA, will be devoted to innovation activities. This network will be a transverse action involving innovation officers of infrastructures and all beneficiaries of ENSAR2. Each of them being involved in national or international initiatives, ENSAR2 will benefit directly from the outputs of these initiatives.

1.3.4 Overall approach, methodology and associated work plan

ENSAR2 infrastructures constitute the backbone of the proposal. The European nuclear-physics community proposes in a bottom-up approach an integrating activity with a coherent and complementary ensemble of Networking, Transnational Access and Joint Research Activities based on these infrastructures.

The proposed JRAs and NAs will improve the access provided by the current infrastructures, within the funding period, both qualitatively and quantitatively. In particular, the novel and innovative developments that will be achieved by the R&D activities will **improve the quality of the facilities in terms of a rich palette of beam varieties** of both stable and exotic type and excellent beam characteristics in terms of emittance, intensity and energy. This will be achieved by the JRAs RESIST, EURISOL and TecHIBA, which have clearly also interconnections among each other, as developments in one may benefit the other. In that respect, the NA MIDAS will concentrate the academic and industrial expertise available in Europe on the developments of ion sources to work together towards the goal of enhancing the JRAs and improving the infrastructures.

The other JRAs will **improve the performance, characterisation and understanding through simulation of the equipment** with which the experimental programmes at the infrastructures are carried out. This concerns the work package SATNuRSE. Detector development is essential to obtain state-of-the-art equipment that will have the technological edge compared to the competition in performing cutting-edge research. This will be performed by the JRAs PASPAG, PSeGe and TecHIBA, and the GDS NA.

Inter- and multidisciplinary applications of these detector technologies will also benefit other fields and the society at large. It is also the aim of ENSAR2 to enhance the use of the infrastructures for multidisciplinary use and industry. These JRAs have also interconnections with NUSPIN NA, which will concentrate on development and pooling of high-resolution γ -ray and neutron detection systems.

TAs have strong connections with TheoS JRA in developing theoretical formalisms for a better understanding of the experimental results.

ENSAF NA will develop a network of small-scale facilities improving the technical support to large-scale infrastructures providing transnational access.

NuPIA NA will **strengthen innovation actions** using stable and radioactive beam facilities of ENSAR2. NuPIA will have special links with MediNet NA dedicated to nuclear physics for medicine, with MIDAS NA for ion sources, PSeGe JRA for imaging techniques, PASPAG JRA for homeland security, and TecHIBA for the production of radioisotopes.

The overarching **management network** activity FISCO2 will not only deal with management of the whole consortium but will undertake impact studies and dissemination of knowledge and outreach activities. It will also oversee the full integration of the various work packages of ENSAR2.

1.3.5 <u>Sex and/or gender analysis</u>

Sciences using ion-beam facilities do not take into account sex and/or gender analysis.

1.4 Ambition

1.4.1 <u>Beyond the state-of-the-art</u>

ENSAR2 is the Integrating Activity of nuclear scientists from almost all European countries reflecting the community at large and within an equal opportunity structure. It has been established through a bottom-up approach under the auspices of NuPECC, which assured a global view on the needs for development of

Nuclear Physics within Europe. It proposes a coherent and complementary ensemble of Networking, Transnational Access and Joint Research Activities, which will ensure a qualitative and quantitative improvement of the services and access provided within the funding period by the ten infrastructures, which are at the core of this proposal. The novel and innovative developments that will be achieved by the R&D activities will also assure state-of-the-art technology needed for the new European large-scale projects.

ENSAR2 builds on a successful and rich tradition which already was initiated and recognised during preceding framework programmes. This optimisation of European Resources will not only maintain, but even **enhance the historical lead of European scientists in nuclear-physics research.**

ENSAR2 will foster international collaboration for the benefit of progress in this research area. It will also significantly **contribute to develop the next generation of European researchers**.

ENSAR2 infrastructures are at the heart of the proposal. These European Research Infrastructures in Nuclear Physics have a culture of cooperation between them at all levels. This has been fostered by activities in earlier framework programmes. The integration of the feedback from the users has been a second important accomplishment. This has triggered coherent European plans for the development of the different Research Infrastructures, particularly in the field of Radioactive Ion Beams, and of Scientific Instrumentations around them. This is in accordance with the long-range plan for the field, which has been published by NuPECC in 2010.

Networking activities

The networking activities will gather communities around themes related to improvement of the services provided by the RIs to the community of users whether in fundamental science or in the applications of nuclear science. These NAs will organise regular meetings where the participants in the project will discuss scientific and technological matters of importance for improving and enhancing access to ENSAR2 RIs. The community at large that will benefit from the RIs will be invited to participate and will be consecutively informed of all steps impacting services of and transnational access to ENSAR2 RIs.

Therefore, ENSAR2 will make use of the possibilities of networking to foster a culture of cooperation between the participants and the European nuclear-physics community, which will benefit from the research infrastructures. Furthermore, the following activities will be emphasised:

- pooling of resources, (including human capital where possible), and
- stimulating complementarity and ensuring broad dissemination of results.

The managing network **FISCO2** is organised to fulfil the requirements of the EC for the administrative handling of an Integrating Activity. It will stimulate outreach activities and broad dissemination of knowledge resulting from the other activities. It will help develop and maintain databases for the benefit of the whole community. It will take in charge impact studies for the ENSAR2 infrastructures and the whole project. The seven other networking activities have been identified by the community for fostering of future collaborations on research topics, pooling of resources, stimulating multidisciplinary and application-oriented research and dissemination of results. They can be grouped into several classes of objectives.

- **MIDAS** supports developments of ion sources by academic and industrial experts and organise trainings and workshops on this topic for the community.
- **NuSPRA** provides a forum to discuss the scientific interests of the nuclear structure and nuclear astrophysics communities, the progress in these subfields and the optimisation of the use of the large RIs for that purpose.
- **NUSPIN** aims at pooling and optimising the use of the valuable resources for high resolution gamma-ray and spectroscopy and coordinating their use at the facilities. Instruction courses for young scientists and engineers to get them acquainted with these techniques are part of this activity.
- **MediNet** is devoted to nuclear physics for medicine through the developments of beam and detection techniques and of ion-beam therapy.
- **GDS** gathers experts of gas-filled detectors and systems to develop new techniques to overcome constraints such as high-intensity beams and strong non-uniform magnetic fields.
- **ENSAF** is a network of small-scale accelerators to support technical developments and tests for experiments at large-scale infrastructures
- **NuPIA** is a transversal activity to support innovation through bridging between academic research and industry, impact study and training of industrial personnel in research institutions.

Transnational access activities

ENSAR2, representing the communities of Nuclear Physics and Applications of Nuclear Science, identifies 10 facilities of prime interest for HORIZON2020. They are: ALTO (F), CERN-ISOLDE (CH), GANIL-SPIRAL2 (F),

GSI (D), JYFL (FI), KVI-CART (NL), joint LNL-LNS (I), ECT* (I), joint NLC (PL), and joint IFIN-HH/ELI-NP (RO). These world-class facilities are prominent with regard to:

- Accelerator specifications. These facilities provide stable and radioactive ion beams of excellent qualities ranging in energies from tens of keV/u to a few GeV/u. The stable-ion beams range from protons to uranium. Radioactive ion beams are produced using the two complementary methods of In-Flight Fragmentation (IFF) and Isotope Separation On-Line (ISOL), so that several hundred isotopes are available for the user as beams.
- Available instrumentation. These include a variety of ancillary equipment to detect gamma rays, neutrons and light and heavy ions. Unique detectors include arrays of scintillators, solid-state detectors and magnetic spectrometers, etc.

Of course, most paramount is the interest of the user communities in being offered access. These facilities belong to the European Network of Complementary Large-scale Facilities which is supported by NuPECC. The facilities are monitored by the community via NuPECC. Certain experimental proposals use the same unique equipment at different facilities to take advantage of the complementarity in available beams and energies. These equipment are constructed to be moved to different facilities.

The research infrastructures of ENSAR2 allow forefront and worldwide mostly unique research opportunities for nuclear structure, nuclear reactions and nuclear astrophysics studies and also for inter-/multi-disciplinary research exploiting nuclear beams. For example, **the European physicists have the highest energy fragment and post-accelerated beams, the highest intensities for enriched isotope beams, the smallest-emittance proton beams, the largest-range and the short-lived ISOL beams.** Similarly, at all facilities one can single out unique instrumentation for a wide range of experiments with stable- and unstable-ion beams. Prominent examples are storage-cooler rings (unique in Europe) and high-performance spectrometers and high-resolution tracking arrays for particle and gamma-ray detection, respectively. An important goal of ENSAR2 will be to identify, realise, and coordinate the improvements and extensions of the instrumentation and the experimental programme of the facilities for increasing the quality and quantity of access. Specific measures for achieving these goals will include:

- Mutual information on exchange of best practices, coordination of scientific programmes, instruction courses, and services offered to users,
- harmonising/coordination of organisational aspects for users (common proposal, procedure, joint deadlines, joint advertisements for Programme Advisory Committee (PAC) meetings, and Facility Coordination Group (FCG) meant for exchange of good practices and harmonisation of scientific policies, etc.), and

• identifying future needs, e.g., by long-term prospecting of the field and the need for new infrastructures. The above points should be strongly emphasised also in view of the strong international competition from other labs (RIBF, Tokyo; NSCL/MSU, East Lansing, MI; TRIUMF, Vancouver) and future large-scale facilities (FRIB, East Lansing; ROAN, Daejeon, Korea, ...) outside of Europe. This will require additional important efforts in investment and coordination to preserve the current level of excellence in the European nuclear-physics research area. ENSAR2 will go a long way to accomplish these objectives.

Joint Research Activities for facility improvement

The Joint Research Activities of ENSAR2 are a direct consequence of the strategy described in the preceding section. These activities deal with novel and innovative technologies to improve the operation of the facilities and enhance their access. They are in general relevant to more than one facility. These activities involve all facets of operation of an accelerator facility for an experiment, i.e. from the ion source to gamma-ray and particle detection systems, theoretical developments and platforms for simulations of detector systems to optimise experimental setups:

- **PASPAG** studies detection of particles and gamma rays with phoswich scintillators allowing for simultaneous detection with same detector array. PASPAG will also develop applications of detection systems for homeland security.
- **PSeGe** is focused on 3-dimensional position-sensitive Ge detectors dedicated to nuclear structure and applications in imaging.
- **TheoS** is a theory support activity to experiments in nuclear structure and reactions.
- **RESIST** develops resonance laser ionisation techniques for the production of high-purity beams of radioactive ions.
- SATNuRSE is devoted to simulations, developments of analysis tools and data management.
- **EURISOL** develops techniques and tools for current and future ISOL facilities, such as charge breeders, beam production and a dissemination tool to inform the community on available beams and intensities.
- **TecHIBA** aims at accelerator and instrumentation developments in the framework of high-intensity beams.

1.4.2 <u>Innovation potential</u>

Innovation is an activity present in all beneficiary institutions of ENSAR2. In most of them, innovation offices are active for several years. Infrastructures devote a part of their beam time to industrial activities and applications as irradiation of electronic components for space (JYU, GANIL, KVI) or production of radioisotopes (ARRONAX, CERN-ISOLDE).

ENSAR2 emphasises this **innovation activity through the network NuPIA** that is a transverse activity aiming at bridging between academic and industry through dedicated workshop, impact study, dissemination actions, and training of industrial personnel in ENSAR2 infrastructures.

In addition, ENSAR2 will perform developments for innovation at short- and/or mid-term:

- in NA MIDAS about ion sources, with AVS and PANTECHNIC SMEs as associated partners
- in NA MediNet about medicine
- in JRA TecHIBA about radioisotopes, with ARRONAX company as beneficiary participant in this JRA
- in JRA PASPAG about scintillator materials
- in JRA PSeGe about 3D position-sensitive Ge detectors in cooperation with industrial partner SEMIKON

2. Impact

2.1 Expected impact

2.1.1 Project contribution

In this integrating activity the strongest and most immediately felt impact is the one on the users of the infrastructures. ENSAR2 infrastructures have been chosen to provide the largest palette of stable and radioactive beams worldwide with the best beam qualities considering aspects as purity, intensity, emittance, etc. to users. This clearly requires a European approach rather than a national or local one, because none of the European countries has infrastructures that provide the full palette but rather only a part of it. In addition, the uniqueness of some of the instrumentation available at ENSAR2 infrastructures gives these an edge in comparison to infrastructures elsewhere in the world. Clearly, by having such a broad and excellent network of research infrastructures that is unparalleled in the world the European user will also have an edge on the competitors internationally. However, in the spirit of healthy competition between European centres of research and international ones, fruitful collaborations emerge where joint international efforts benefit from complementarity of the excellent facilities worldwide.

Impacts of the transnational access activities

The impact of access on users from nuclear structure and nuclear astrophysics is enormous, in particular if this is taken in combination with the R&D planned to improve the quality of the research infrastructures and the equipment with which the experiments will be performed. This will be enhanced with the update of the ENRI (ENSAR Research Infrastructures) agreement in which it is foreseen to enlarge the Facility Coordination Group (FCG) to include representatives from the new ENSAR2 research infrastructures and a representative of the small-scale facilities that are partners in ENSAF NA. This FCG will activate and promote access to the joint ENSAR2 facilities and coordinate and harmonise between them in regard to scientific programmes and proposals for access. Furthermore, the ENSAR2 research infrastructures have an excellent track record for operating smoothly and efficiently providing the users with the beams of the wanted specifications and in the foreseen time windows. This does not concern users in nuclear structure, nuclear reactions and nuclear astrophysics only, but also in multidisciplinary research and industrial applications using light- and heavy-ion beams. In addition, ENSAR2 infrastructures comprise new and upgraded facilities (including ESFRI facilities) that will attract even more users.

Impacts of the networking activities

The impacts of the networking activities are also large since they will bring together experts of the fields with the aim to improve the facilities and increase their use. For example, **MIDAS** NA will bring together and coordinate the academic and industrial expertise in Europe related to ion sources. It will have impact on the production of ion beams in terms of plasma density, production rate, efficiency and variety of ion beams.

NuSPRA NA will impact the scientific progress in the subfields of nuclear structure and reactions and nuclear astrophysics through providing a forum for discussing present status and developments in the field and future perspectives within Europe and worldwide.

NUSPIN NA will coordinate and optimise the use of valuable European resources, such as Ge-detector arrays and neutron detectors, in ENSAR2-TA laboratories. It will also enhance synergies among researchers on a broad

ENSAR2

European scale to ensure the sharing, design, construction and maintenance of detectors and associated equipment in a coordinated approach.

MediNet NA will be dedicated to nuclear-physics applications to medicine, coordinating expertise on accelerator and instrumentation techniques and on ion-beam therapy, especially biological effects of radiation during therapy. **GDS** NA will gather the community working on gas-filled detectors and systems, this community being already successful at the European level with two ERC grants.

ENSAF NA will coordinate the European small-scale facilities to support large-scale infrastructures on target production and test measurements before experiments. This activity will integrate a large number of facilities spread all over Europe, with ENSAR2-TA infrastructures. It will provide training opportunities for young scientists in less complex environments than at large RIs.

NuPIA NA will be a transversal activity for innovation, gathering innovation officers acting in ENSAR2 institutions and bridging academic and industrial work through workshops, dissemination actions and trainings for industry personnel.

Impacts of the joint research activities

The Joint Research Activities will have direct influence on the quality of the European ion-beam infrastructures and the experiments performed at these infrastructures.

PASPAG JRA will broaden the physics case of gamma-ray spectroscopy by developing phoswich scintillators for detection of particles and gamma rays allowing for simultaneous detection of both with the same detector array.

PSeGe JRA will contribute to nuclear structure and applications with 3-dimensional position-sensitive Ge detectors.

TheoS JRA will bring strong theoretical support to experiments through studies on nuclear structure and reactions. **RESIST** JRA will improve the production of Radioactive Ion Beams, especially the beam purity, with resonance laser ionisation techniques.

SATNuRSE JRA will support the data analysis with simulations, analysis tools, and data-management studies.

EURISOL JRA will coordinate R&D activities towards ISOL facilities. It will have impact on the operational efficiency of these facilities through improvement of electron-beam charge breeding, development of chemically reactive ISOL beams and dissemination by developing a chart of available radioactive ion beam intensities.

TecHIBA JRA will contribute to studies with high-intensity stable beams, through the improvement of superconducting cavities, the production of radioisotopes, the developments of detectors for magnetic spectrometers, the identification of low-energy radioactive ions, and the development of generic electronics systems.

Innovation capacity

ENSAR2 institutions have their own innovation programmes including beam lines for industries, developments of applications, and transfer of knowledge to industry among many other actions.

In order to improve and coordinate these actions within ENSAR2, NuPIA NA will be the main link between innovation officers within the ENSAR2 institutions, research groups in ENSAR2 work packages and industry.

Especially, ENSAR2 will perform developments for innovation at short- and/or mid-term:

- in NA MIDAS about ion sources, with AVS (ES) and PANTECHNIC (F) SMEs as associated partners,
- in NA MediNet about medicine: accelerator and instrumentation techniques and radiotherapy,
- in JRA TecHIBA about radioisotope production,
- in JRA PASPAG about scintillator materials for homeland security, and
- in JRA PSeGe about 3D position-sensitive Ge detectors for medical imaging in cooperation with industrial partner SEMIKON.

NuPIA will enhance exchange of good practices between scientists involved in these work packages, innovation officers in institutions and industry. To achieve these objectives, NuPIA will organise bridging actions such as common workshops, trainings for industry personnel and dissemination actions, specifically in dedicated conferences. In addition, NuPIA will prepare future actions with a dedicated impact study.

Socioeconomic impacts

The socioeconomic impacts of the ENSAR2 research infrastructures span impacts on multidisciplinary research and industrial applications through granting access (free of charge or at partial/full operational cost) to communities of other scientific disciplines and industry. More than 20% of the beam time at the ENSAR2 research infrastructures is devoted to solid-state physics and life sciences with broad societal benefits. The range of use of beams, stable or radioactive, is indeed broad spanning research on and/or production of nano- and micro-scale porous films and membranes or microstructures, increasing capacity of battery storage, semiconductors and electronics radiation hardness, materials science, atomic physics, condensed-matter physics, biophysics,

radiobiology and radiotherapy, collaboration with ESA and EADS 'European Aeronautic Defence and Space' company for testing electronic components for space applications and space research, and last but not least the safeguard of Cultural Heritage masterpieces and archaeological artefacts.

The ENSAR2 research infrastructures are all located in regions where they **have large impact on training engineers and scientists for industry, and have strong impact on employment of highly-qualified personnel**. They also collaborate with local industry increasing the capacity of these to compete with national and international ones. They fulfil the role of breeding grounds for spin-off businesses and industries which invigorate high-tech activities in their regions. Examples abound, e.g. two spin-offs from KVI-RUG (Groningen), companies for applying nuclear science techniques in environmental, agricultural and industrial problems (Medusa and The Soil Company); two from JYFL-JYU (Jyväskylä), a leading NanoScience Centre in Finland and an X-ray tomography facility; two from GANIL (Caen), PANTECHNIK - the world-leading ion-source company - and Quertech Ingenierie - expert in the innovative techniques increasing hardness of aluminium; two from ALTO-CNRS, ISITECH - a company dedicated to the development of electronic cards – and ACS - a company specialised in cryogenic acceleration and more for LNL/LNS-INFN and GSI, in particular regarding medical applications related to ion-beam therapy. Patents that are produced through research at these infrastructures are usually shared with the industries for the benefit of both; a number of examples exist for GANIL, GSI, KVI-RUG, and LNL/LNS-INFN.

The ENSAR2 infrastructures participate, with local research institutions and industries, in consortia whose aim is to promote the transfer of knowledge, technological innovation and, more in general, the **development of the regions**. For example, GANIL is one of the three members of "Normandie Incubation" whose main mission is to help the creation of new start-ups for the valorisation of activities of public laboratories in Normandy. Since its creation, nearly 50 projects started, generating the creation of more than 140 new jobs in the region.

Another application of nuclear science of strong **impact is the use of radioactive isotopes** such as produced at the ENSAR2 laboratories. These have been used for condensed-matter investigations (e.g. diffusion processes) for a long time. Nuclei are now being routinely used as probes of their environment in metals and semiconductors via various methods. These techniques have also been applied to the study of complex bio-molecules, surfaces, and interfaces. With the routine availability of high-purity radioactive ion beams from isotope separators the possibilities for such investigations have been greatly expanded, permitting technologically ever more demanding experiments. In particular, the use of on-line isotope separation at, *e.g.*, ISOLDE-CERN, IGISOL at JYFL-JYU and SPIRAL at GANIL facilities, has demonstrated the great potential of nuclear probes for solid-state physics research and in biophysics research. Furthermore, research is continuing at ENSAR2 laboratories to produce new radioactive isotopes that could be used in imaging and therapy (e.g., alpha emitters for cancer therapy).

There are further applications pursued at ENSAR2 research infrastructures with major potential implications for society, *e.g.*,

- **nuclear waste management** and methodological developments useful for theoretical evaluation of waste incineration and
- development of **nuclear technology through material research** necessitated by ageing of structure materials of fission/fusion reactors due to nuclear reactions. This goes hand in hand with education and training of young nuclear physicists, which is relevant not only for health-related applications, but also for the development of novel nuclear technologies, one alternative currently discussed to face the problem of emission of greenhouse gases.

Another aspect of the socioeconomic impact is exemplified by the interesting results of a study on the impact of GANIL on the region. This showed that GANIL generated more than 250 direct jobs and 350 indirect jobs, and injects more than 32 M€in the local economy each year, through its running costs and the salaries of its employees and those of associated laboratories. It was estimated that each €that is invested by the Region Basse Normandie for GANIL is reimbursed locally within 3 years.

2.1.2 Barriers/obstacles to the impact achievements

Today the European situation in terms of regulations and standards for the use of ion-beam infrastructures allows achieving scientific, technical, innovation and socio-economic impacts of research activities with these infrastructures as described in the previous section without any foreseen obstacles.

2.2 Measures to maximise impact

a) Dissemination and exploitation of results

2.2.1 Draft 'plan for the dissemination and exploitation of the project's results'

Institutions participating in ENSAR2 have as their ultimate objective **publication of their scientific results** in renowned international journals, and, where applicable, dissemination of these results to other scientific communities and the public as well. For each NA or JRA work package, its Steering Committee (SC) will discuss the scientific results and the best possible way of publishing them with general consensus among the participants in that activity. The reports of the activities that will be produced for the EC will be placed on the website of ENSAR2. In case of results of possible exploitation by the industry, the matter will be discussed in the Steering Committee. The best possible way of achieving this will be followed taking into full consideration the rules regarding the intellectual property of each of the participants, and where the final owner of the patent, whether it is one of the institutions or industry, would consent to its free use by the participants.

In addition to management of the complex consortium, **FISCO2 will be responsible for the dissemination** of knowledge and outreach activities to society in general. The NA **NuPIA will help with the outreach activities** to disseminate ENSAR2 innovation actions to industry. FISCO2 will act in this respect for all participants in this Integrated Activity. Education and training of young nuclear physicists is foreseen in several JRAs and NAs, and in particular, ENSAF NA will provide hands-on experience at the small-scale facilities where it is easier to get beam time.

The participants in ENSAR2 deem the publication of results of importance not only for the scientific community, but also for **reaching out to society and industry**. This is clearly a main objective of this IA. The multidisciplinary applications and some of the work packages have direct benefit to society. In case of major discoveries of importance for the wide scientific community and the public, press releases will be made to ensure a strong and appropriate impact.

The coordinator and management of ENSAR2 will actively encourage and monitor the broad implementation of the techniques developed by the participants in the various activities. The ENSAR2 website will be set up to record and disseminate the technical advances and a Web page could be devoted to each of the activities with links to the participating institutes and university groups. The deliverables will be largely distributed within the community.

The dissemination of knowledge within the community will take place also via **specific workshops and collaboration meetings** organised by several JRAs and NAs. Two **town meetings** will be organised by FISCO2 for the whole community, first time thirty months after the start of ENSAR2 and a second time at its end. In these meetings, the achievements and highlights of each work package will be presented and discussed. These workshops and meetings will be very useful for the community members, in particular the large number of PhD students and young researchers, who benefit from access to ENSAR2 RIs and use of their facilities not only informing them on achieved results but also about the impact on improvement of access to RIs.

2.2.2 Achievement of the expected impacts

Scientific and technical impacts of ENSAR2 integrating activity will be ensured by scientific publications in international journals, in addition to workshops, collaboration meetings and participation to conferences.

Innovation impacts will be achieved with the support of the specific work package NuPIA that will enhance links between academic research and industry.

Socio-economic impacts will be favoured by the broad distribution of the Transnational Access infrastructures of ENSAR2 all over Europe. ENSAR2 will increase the scientific activity in all participating institutions and will enhance mobility of scientists, especially young researchers. This will have a large impact on economics of cities and regions hosting ion-beam infrastructures, as shown for GANIL in Basse-Normandie, France.

2.2.3 <u>Research data management</u>

Types of generated/collected data

ENSAR2 infrastructures will generate **multi-parameter data** which result from electronic signals obtained in singles or coincidence modes from gamma-rays, neutrons or charged particles traversing detectors that are especially designed for detecting the particles in question and determining their energies. Tracking information is often also stored for later analysis to determine the particle path.

With the SATNuRSE JRA, simulated data will be collected through event generators.

In FISCO2 and NuPIA NA, **socio-economic**, **environmental and innovation data** (number of visitors, radioactive releases, patents, etc.) will be collected **for impact studies**.

Standards

The usual standards for nuclear-physics experiments that have been developed over the years and often harmonised between ENSAR2 infrastructures in as far as data-storage formats are concerned.

Data exploitation

These data will be available to working groups during their exploitation. **Once published, the data will be available on request to all interested**, with the condition of collaboration with the working group.

Data curation and preservation

The scientific data are preserved during a certain time at the infrastructures where the experiments were performed. The data are copied to disks by the experimental groups for further analysis.

Each of the participating institutions owns its computing systems for data taking and analysis. These computing systems are also connected to computing grids or farms. In France, e.g., the calculation centre of IN2P3 specialises in the provision of IT services required for the analysis and interpretation of data obtained in the subfields of the fundamental processes of subatomic physics.

Open source software

No open source software will be used or developed by the project.

Strategy for knowledge management and protection

ENSAR2 Management will implement a consortium agreement at the start of the project in order to settle questions arising from the assignment of Intellectual Property Rights (**IPR**).

ENSAR2 partners will follow the 'green' model to provide free on-line access to peer-reviewed scientific publications produced by the project in order to favour dissemination of ENSAR2 results. Where possible, the participants will be encouraged to publish in **open-access** journals and to deposit their papers prior to publication in open-access archives. For certain important publications that deserve immediate dissemination, ENSAR2 management may consider using the "gold" open access by approving the publication costs by the groups involved.

b) Communication activities

2.2.4 <u>Communication measures for promoting the project and its findings</u>

Communication towards scientists

As presented above, the internal communication will be ensured by **workshops**, **collaboration meetings**, **town meetings and scientific publications** in all JRAs and NAs. ENSAR2 scientists will be strongly encouraged to present their results in international conferences. For a broader impact, the ENSAR2 web site will communicate about all scientific events and publications.

Several work packages of ENSAR2 will organise **trainings and schools**, as NAs MIDAS, NUSPIN, and NuPIA and JRAs PSeGe, and SATNuRSE.

In EURISOL JRA, a chart of intensities of available radioactive ion beams will be created to improve the distribution of information to users.

In addition, the NuPIA NA will organise specific communication actions for innovation, creating a communication kit to present ENSAR2 innovation activities in specific booth during international conferences.

Communication towards the layman

Information and promotion of Science towards the public are necessary to transmit the passion for Science and explain the importance of Research. There is a great interest of the public for new information about the structure of matter and how it has been generated. The layman has often a negative view of Nuclear Physics due to nuclear weapons and to problems with nuclear waste connected with nuclear energy. **The European excellent nuclear science and its positive application aspects should be emphasised**, especially applications dedicated to health, and innovations resulting from research.

In order to promote and communicate about the project, many activities are planned during ENSAR2 reaching a wide public of students, and laymen in European countries.

Actions:

• Website for layman:

Nupex.eu: this website developed by NuPECC promotes Nuclear Structure, Nuclear Astrophysics and Applications of Nuclear Science for the layman. The translation of the website will be pursued and expanded in order to provide a site available in 15 European languages.

• Wikipedia, Scholarpedia:

Update of the information about Nuclear Structure, Nuclear Astrophysics and Applications of Nuclear Science.

• Public events:

Participation to public events celebrating Science (e.g., Fête de la Science in France) every year.

2.2.5 Impact of communication activities

The communication activities will be organised from the very start of the project in order to maximise their impact. In order to improve the distribution of information, regular meetings will be organised between the work package steering-committee members and the project-coordination committee members.

Participants in ENSAR2 projects will take part in international conferences in order to diffuse information about results. They will also participate in science festivals and other local/national initiatives for public. ENSAR2 infrastructures will organise regularly 'open doors' actions.

3. Implementation

3.1 Work plan — Work packages, deliverables and milestones

3.1.1 Brief presentation of the overall structure of the work plan

ENSAR2 work plan is focused on the **Transnational Access activities**. They **are the central part of the project**, being supported by Joint Research Activities and Networking Activities, which aim at improving the access both in quality and quantity. Therefore, these latter activities are dedicated to developments ranging from ion-beam production, detector techniques, experimental studies, theoretical models, simulations to innovation actions with industry. The work plan reflects this approach that encompasses the whole process of research with ion beams. Deliverables and milestones indicate the major actions for each activity.

Special attention is paid to innovation potential of infrastructures, user projects, and developments in other work packages, **through the Networking Activity NuPIA** that will study the innovation impact of the whole ENSAR2 consortium and implement measures for information exchange, training and communication between innovation officers, researchers and industries.

3.1.2 <u>Timing of the different work packages and their components</u>

		1st	year	-		2 nd	year			3 rd	year			4 th	year	
Work Package NA1 - FISCO2	Q1	Q2	Q3	Q4	Q1	Q2	Q3	Q4	Q1	Q2	Q3	Q4	Q1	Q2	Q3	Q4
MS1.1: Meetings, dissemination - 1						Μ										
D1.1: 1st Town Meeting											D					
MS1.2: Meetings, dissemination - 2												Μ				
D1.2: Impact studies																D
D1.3: Communication activities																D
D1.4: 2nd Town Meeting																D
MS1.3: Meetings, dissemination - 3																Μ
Work Package NA2 - NuSPRA	Q1	Q2	Q3	Q4	Q1	Q2	Q3	Q4	Q1	Q2	Q3	Q4	Q1	Q2	Q3	Q4
MS2.1: Constitution of steering committee, schedule and budget distribution	Μ															
MS2.2: Workshop on nuclear structure		Μ														
MS2.3: Workshop on nuclear reactions					Μ											
MS2.4: Workshop on nuclear astrophysics								Μ								
D2.1: Synthesis of results of first workshops									D							
MS2.5: Workshop on superheavy elements											Μ					
MS2.6: Workshop on cross-combining elements														Μ		
D2.2: Future directions																D
Work Package NA3 - MIDAS	Q1	Q2	Q3	Q4	Q1	Q2	Q3	Q4	Q1	Q2	Q3	Q4	Q1	Q2	Q3	Q4
MS3.1: Steering committee established		Μ														
MS3.3: Program for hands-on training		Μ														
MS3.2: Website established for database			Μ													
D3.1: Report on setup of common database				D												
D3.2: Report on the networking activities																D
D3.3: Report on a series of workshops																D
D3.4: Report on hands-on-training																D

Work Package NA4 - NUSPIN	Q1	Q2	Q3	Q4												
MS4.1: Setup of the website, Scientific Committee and Working groups				Μ												
MS4.2: Scientific and Working groups meetings							Μ									
MS4.3: Collaboration Workshops											Μ					
MS4.4: Training courses and exchange of personnel															Μ	
D4.1: Activity of the Scientific Committee																D
D4.2: Activity of Working Groups																D
D4.3: Collaboration Workshops																D
D4.4: Training courses																D
Work Package NA5 - MEDINET	Q1	Q2	Q3	Q4												
MS5.1: Kickoff-Meeting	Μ															
MS5.2: Website		Μ														
D5.1: Annual activity				D												
D5.2: Annual activity								D								
MS5.3: Mid-term meeting									Μ							
D5.3: Annual activity												D				
MS5.4: Final meeting															Μ	
D5.4: General activity with topical highlights																D
Work Package NA6 - GDS	Q1	Q2	Q3	Q4												
MS6.1: Creation of the GDS coordination committee	Μ															
MS6.2: Creation of the GDS community		Μ														
MS6.3: GDS website		Μ														
MS6.4: News Feed		Μ														
D6.1: GDS annual meeting				D												
D6.2: GDS annual meeting								D								
D6.3: GDS annual meeting												D				
D6.4: GDS annual meeting																D

Work Package NA7 - ENSAF	Q1	Q2	Q3	Q4												
MS7.1: ENSAF webpages	Μ															
MS7.2: 1st ENSAF Workshop				Μ												
MS7.4: Meetings on Training at Small-Scale Accelerator				Μ												
D7.1: Strategy "Physics Opportunities"						D										
MS7.3: International Workshop on Accelerator Operation and Management										Μ						
D7.2: Electronic Proceedings "International Workshop"												D				
D7.3: Strategy "Training Opportunities"												D				
D7.4: Strategy "Integration"																D
Work Package NA8 - NUPIA	Q1	Q2	Q3	Q4												
D8.3: Dissemination kit						D										
MS8.3: Report – website and workshop						Μ										
MS8.1: Decision for technology transfer network								Μ								
MS8.4: Report-summary of courses								Μ								
MS8.2: End of the collection of impact data												Μ				
D8.1: Report ready to stakeholders																D
D8.2: Report on Industry days, workshops																D
D8.3: Report on Courses in Nuclear Techniques																D
Work Package JRA1 - PASPAG	Q1	Q2	Q3	Q4												
MS9.1: Crystal characterisation				Μ												
MS9.2: Scintillator readout Test-bench						Μ										
MS9.3: Hybrid readout								Μ								
MS9.4: Data processing								Μ								
MS9.5: Imaging using Segmented detector												Μ				
D9.1: Scintillator Materials												D				
D9.2: Phoswich Assemblies														D		
D9.3: Hybrid arrays																D

Work Package JRA2 - PSeGe	Q1	Q2	Q3	Q4												
MS10.1: Kick-off R&D		Μ														
MS10.2: Detector R&D Application / associated technologies workshop				Μ												
MS10.3: Detector R&D Application / associated technologies workshop								Μ								
MS10.4: Completed R&D Detector R&D Application workshop																Μ
D10.1: Segmentation Report																D
D10.2: Geometry Report																D
D10.3: p-type Report																D
D10.4: Imaging Report																D
Work Package JRA3 - THEOS	Q1	Q2	Q3	Q4												
D11.1: Beyond mean-field calculations								D								
D11.2: Transfer and CDCC calculations								D								
MS11.1: Definition of an appropriate power counting								Μ								
MS11.3: Definition of appropriate reaction observables								Μ								
D11.3: Eikonal-based code												D				
D11.4: TDHF+BCS and QRPA codes																D
MS11.2: Inclusion of quantum fluctuations																Μ
MS11.4: Understanding the dynamical effects																Μ
Work Package JRA4 - RESIST	Q1	Q2	Q3	Q4												
MS12.3 : Ionization scheme development								Μ								
MS12.4: Pulsed dye amplifier												Μ				
MS12.1: Reduction of hot cavity and gas jet radioisotope deposition																Μ
MS12.2: Supersonic, high Mach number gas jet produced																Μ
D12.1: Report on new techniques																D
D12.2: Report on new methods																D
D12.3: Report on new concepts and developments																D

Work Package JRA5 - SATNuRSE	Q1	Q2	Q3	Q4												
MS13.1: New nuclear data libraries for GEANT4								Μ								
MS13.2 : Heavy-ion penetration in GEANT4								Μ								
MS13.3: Algorithms for specific analysis and tracking								Μ								
MS13.4: Inventory finished								Μ								
D13.4: Workshop												D				
D13.1: Improved data libraries																D
D13.2: Code ENSARRoot																D
D13.3: Inventory and protocol for data management																D
Work Package JRA6 - EURISOL	Q1	Q2	Q3	Q4												
D14.1: Conceptual design of charge breeder												D				
D14.2: New targets, ion sources and beams																D
D14.3: Chart of Beams																D
D14.4: Update of ISOL Physics and Instrumentation																D
MS14.1: Determination of performances of the EBIS debuncher								Μ								
MS14.2: Experiments to find the optimal breeder configuration								Μ								
MS14.3: Progress on R&D on radioactive plasma ion sources											Μ					
MS14.4: Nuclear data of produced beams												Μ				
MS14.5: EURISOL Town Meeting														Μ		
Work Package JRA7 - TECHIBA	Q1	Q2	Q3	Q4												
MS15.3: Prototype of a PVT + PPO plastic scintillator				Μ												
MS15.2: Test batches	_							Μ								
MS15.5: Asic prototype										Μ						
MS15.1: Construction of polishing device												Μ				
MS15.4: Detector construction												Μ				
D15.1: Polishing technique of accelerating cavities																D
D15.2: Design reports of collection chamber and Bi target prototype																D
D15.3: Tests of the plastic scintillator prototype																D
D15.4: Technique and results on low energy radioactive ions																D
D15.5: Design of generic electronic systems																D

Work Package TA1 - GANIL-SPIRAL2	Q1	Q2	Q3	Q4												
D16.1: 1 st periodic report on Transnational Activities to GANIL-SPIRAL2						D										
D16.2: 2 nd periodic report on Transnational Activities to GANIL-SPIRAL2												D				
D16.3: 3 rd periodic report on Transnational Activities to GANIL-SPIRAL2																D
Work Package TA2 - LNL-LNS	Q1	Q2	Q3	Q4												
D17.1: 1 st periodic report on Transnational Activities to LNL-LNS	_					D										
D17.2: 2 nd periodic report on Transnational Activities to LNL-LNS												D				
D17.3: 3 rd periodic report on Transnational Activities to LNL-LNS																D
Work Package TA3 - ISOLDE	Q1	Q2	Q3	Q4												
D18.1: 1 st periodic report on Transnational Activities to ISOLDE	_					D										
D18.2: 2 nd periodic report on Transnational Activities to ISOLDE												D				
D18.3: 3 rd periodic report on Transnational Activities to ISOLDE	_															D
Work Package TA4 - JYFL	Q1	Q2	Q3	Q4												
D19.1: 1 st periodic report on Transnational Activities to JYFL						D										
D19.2: 2 nd periodic report on Transnational Activities to JYFL												D				
D19.3: 3 rd periodic report on Transnational Activities to JYFL	-															D
Work Package TA5 - ALTO	Q1	Q2	Q3	Q4												
D20.1: 1 st periodic report on Transnational Activities to ALTO						D										
D20.2: 2 nd periodic report on Transnational Activities to ALTO	_											D				
D20.3: 3 rd periodic report on Transnational Activities to ALTO																D
Work Package TA6 - GSI	Q1	Q2	Q3	Q4												
D21.1: 1 st periodic report on Transnational Activities to GSI						D										
D21.2: 2 nd periodic report on Transnational Activities to GSI												D				
D21.3: 3 rd periodic report on Transnational Activities to GSI																D
Work Package TA7 - KVI-CART	Q1	Q2	Q3	Q4												
D22.1: 1 st periodic report on Transnational Activities to KVI-CART						D										
D22.2: 2 nd periodic report on Transnational Activities to KVI-CART												D				
D22.3: 3 rd periodic report on Transnational Activities to KVI-CART																D

Work Package TA8 - NLC	Q1	Q2	Q3	Q4												
D23.1 – 1 st periodic report on Transnational Activities to NLC						D										
D23.2 – 2 nd periodic report on Transnational Activities to NLC												D				
D23.3 – 3 rd periodic report on Transnational Activities to NLC																D
Work Package TA9 - IFIN-HH/ELI-NP	Q1	Q2	Q3	Q4												
D24.1: 1 st periodic report on Transnational Activities to IFIN-HH/ELI-NP						D										
D24.2: 2 nd periodic report on Transnational Activities to IFIN-HH/ELI-NP												D				
D24.3: 3 rd periodic report on Transnational Activities to IFIN-HH/ELI-NP																D
Work Package TA2 - ECT*	Q1	Q2	Q3	Q4												
D25.1: Multi annual implementation plan over 18 month						D										
D25.2: Multi annual implementation plan over 36 months												D				
D25.3: Multi annual implementation plan over 48 months																D

3.1.3 Table 3.1a: Work package description

3.1.3.1 Networking Activities

Work package number	1	Start I	Date or Sta	arting Eve	ent	1			
Work package title	NA1-FISC	CO2: FI	nancial and	SCientific	c Organisat	tion			
Participant number	1	1							
Short name of participant	GANIL								
Person-months per participant:	36								

Objectives

The FISCO2 network constitutes the effective consortium management. It will coordinate all technical, scientific, financial, administrative, contractual and legal activities of the ENSAR2 Integrating Activity. It will oversee issues concerning science and society issues, and all other issues related to the research activities conducted within the project. It will also contribute to further integration of all the research activities of the participating infrastructures. An appropriate management framework linking together all the project components will be implemented. Due to the size and complexity of the ENSAR2 Integrating Activity, this requires a specially constituted FISCO2 management team with dedicated staff having the necessary skills.

Description of work:

FISCO2 will coordinate the actions, organise meetings/workshops, and handle administrative, legal, financial matters in order to ensure a smooth functioning of the collaboration. These tasks will be:

Task 1 - Management

- Propose a framework in order to ensure consistency and efficiency in administration and financial management.
- Prepare the Grant Agreement/ Consortium Agreement/ ENRI Agreement.
- Establish an overarching Facility Coordination Group: mutual information, coordination, harmonisation and exchange of best practices between the ENSAR2 research infrastructures.
- Organise meetings of the consortium.
- Represent the project.

Task 2 - Studies and reporting

- Perform impact studies.
- Coordinate the reporting work.

Impacts of ENSAR2 and its research infrastructures

FISCO2 will hire a dedicated person to carry out research on impacts of the ENSAR2 research infrastructures (direct and indirect, on social, environmental and economic levels) and beyond of ENSAR2 itself. These studies will start during the 3rd year of the project in order to benefit from its first results and developments. The research studies on ENSAR2 impacts will be performed in close collaboration with the work package dedicated to innovation.

Task 3 - Dissemination and Exploitation of results

- Web Site: participate in development and translation of nupex.eu in collaboration with NuPECC.
- Capitalise knowledge, and diffuse scientific knowledge.
- Communicate results.
- Exploit results.

Expected Outcome

A plan for the dissemination and exploitation of results will be updated regularly and completed at the end of the project. As additional action for dissemination, there will be a report on completed and planned communication actions. Both plan and report will be inserted in periodic and final reports.

Dissemination on access opportunities are supported by infrastructures through special web pages and advertisements during conferences. FISCO2 will supervise these dissemination actions. To disseminate and promote the knowledge derived from the various activities of ENSAR2 within and beyond the consortium, a special website, where all the scientific periodic reports will be published, will be established and updated.

This website will also be used for the internal communication.

Two workshops, one 30 month after the start of the contract and one at its end, will be organised for the community at large in the format of "Town Meetings".

In order to optimise the meeting budget and ensure a large attendance to scientific events, FISCO2 will encourage the ENSAR2 work package teams to organise their own meetings and workshops jointly with the Town Meetings.

On the basis of a consortium agreement between all participants, questions arising from the assignment of Intellectual Property Rights (IPR) will be settled.

The activity reports planned as milestones include the minutes of PCC (Project Coordination Committee), FCG (Facility Coordination Group) and GA (General Assembly) meetings and the update of the plan for dissemination of results.

Deliverables

- D1.1: Report of 1st Town Meeting (Month 32)
- D1.2: Report on impact studies (Month 48)
- D1.3: Report on communication activities to society (Month 48)
- D1.4: Report of 2nd Town Meeting (Month 48)

Work package number	2	Start Da	ate or Starting	Event								
Work package title	NA2 - 1	NuSPRA (Nuc	clear Structure	e Physics, Re	actions, As	strophysics						
	and Su	and Superheavy Elements Network))										
Participant number	17	10 30										
Short name of participant	JLU	IFIN-HH	MTA									
			Atomki									
Person-months per	10	2	8									
participant :												

Objectives

The pillars of current research in low- and intermediate-energy nuclear physics are

- studies of nuclear structure,
- investigation and proper description of nuclear reactions,
- synthesis of new isotopes and new elements as well as study of their physical and chemical properties
- nuclear astrophysics with its interdisciplinary character.

Progress in the field comes from several factors:

- Increase of intensity of stable and exotic nuclear beams by several orders of magnitude, and significant improvement of quality of these ion beams
- Broadening of the spectrum of nuclei available for study away from the valley of stability towards the proton and neutron drip lines and superheavy elements.
- Advances in many-body theory and in computing power.
- New experimental facilities already existing or under construction like FAIR, SPIRAL2, HIE-ISOLDE and ELI-NP, and of no less importance new, complex items of experimental and dataacquisition equipment which offer richer experimental information.

All these are expected to broaden our knowledge horizon in the coming years. As such, networking and exchange between scientists working in the field become mandatory to make better, more efficient use of the experimental facilities, devices, theories and computing codes. Combining outstanding technologies with unique physics expertise can only be achieved at this scale at the European level.

This networking activity will provide platforms for the community to bring up, discuss, plan and coordinate research topics, experimental methods and pieces of equipment that are, through their novelty, complexity or financial demands, beyond the reach of individuals or small groups. In order to cope with the new opportunities mentioned above; it will create exchange between the TA user groups, the JRA participants of ENSAR2 and theoreticians of the field. The NuSPRA network will push forward an idea to organise an Integrated User Group for all TAs, which will allow better communication and coherent actions of the user

community in Europe. A link to the ESFRI process and to NuPECC will help to prepare the ground towards the next NuPECC Long-Range Plan.

Description of work

Task 1. Coordination of activities and dissemination(All)

A steering committee to be formed will establish contacts to other ENSAR2 activities with fundamental science connection (like PASPAG, PSeGe, RESIST, SATNuRSE, EURISOL, TecHIBA, MIDAS, NUSPIN, GDS, and ENSAF) and will manage the activities of this NA. In particular, it will coordinate Task 2: a) decide on the annual workshops (topical focus, key participants, expected outcome, etc.) and allocate the necessary funds, and b) promote the information exchange in the scientific community, guide the scientific discussions, and inspire the development of new physics directions and instrumental methods. Close consultations and interactions with TA coordinators, user-group representatives, researchers and facility management will be implemented. Contact to NuPECC, ESFRI and possibly to other relevant groups will be established. The steering committee will also organise the WWW-presentations of this activity.

Task 2. Physics goals, synergies, future directions (JLU)

The steering committee will organise the discussion and exchange forums for the major activities of the field (see sub-tasks below). The NUSPRASEN workshops will be organised in synergies with the European EURORIB conference series and the regular user meetings of the ENSAR2 access facilities, such as the GANIL/SPIRAL2 Week, ISOLDE Collaboration Meeting, NUSTAR Week, and ELI-NP User Meeting.

Subtask 2.1: Nuclear structure

The ENSAR2 access facilities provide beams of exotic nuclei for forefront research opportunities in nuclearstructure physics. The complexities of nuclear many-body problems, in which the interactions between constituents are still not fully settled, have made nuclear physics a phenomena-driven field. Progress is achieved by the close interplay of theory and experiment. The objective of this task is to develop new complementary and specific profiles for the development of theory-driven experiments and instrumentation. This will be based on the modern key questions of nuclear-structure physics with radioactive ions and lead to new experimental campaigns at accelerator laboratories offering unique new physics opportunities. The network will facilitate novel programmes in nuclear-structure physics of nuclei under extreme conditions.

Subtask 2.2: Nuclear reactions

The interplay between nuclear structure and reactions is now attracting increasing attention and the important content in increasingly more exclusive observables is a future challenge. Experimental studies of reactions on nuclear systems that exhibit exotic structural features, such as di-neutron configurations or so-called "halos", are well established. The influence of the continuum also makes reactions with loosely bound nuclei a tool for advancing fundamental reaction theory. Experimental data using energies ranging from MeV/u to GeV/u are needed if we want to describe these exotic systems in terms of fundamental theories, such as ab initio microscopic calculations of structure and reaction. They are or will be provided by the new experimental facilities and instruments being planned or being under construction for the next-generation facilities. In order to achieve such a basic understanding, development of reaction theory and intense mobility of experimental group members and facility representatives are mandatory.

Subtask 2.3: Nuclear astrophysics

Nuclear astrophysics brings the nuclear reactions, which take place in astrophysical objects, into the laboratory. These reactions are responsible for the synthesis of chemical elements and energy production in stars and cataclysmic events. In order to mimic the environment of the astrophysical objects, we have to measure the probability of nuclear reactions at such low energies where the cross sections are tiny. Another difficult feature of the field is that the reaction partners are exotic (unstable) many times. Our goal is to strengthen the collaboration between the existing groups working in nuclear astrophysics in terms of a) identification, discussion and assessment on the advances of indirect methods, in particular of those using radioactive beams, and b) the formation of new collaborations and user groups, mainly attracting students and young scientists through dedicated workshops.

Subtask 2.4: Superheavy elements

Because of production cross sections on the picobarn level and (sometimes) very short half-lives, this field, which is at the forefront in nuclear physics, requires extreme performance in terms of beam intensities and target techniques for the production, and highest selectivity, sensitivity and speed in the separation and

detection process. In recent years the focus in superheavy element research extended from the pure production and identification towards the study of their atomic, chemical and detailed nuclear-structure properties. This shift is reflected by the recent application of instruments like ion traps, laser spectroscopy or complex gamma-ray spectroscopy setups for superheavy-element research. This subtask aims at the discussion of present achievements, new directions and efficient use of instrumental equipment.

Deliverables:

- D2.1: First report: Synthesis of results of first workshops (month 27)
- D2.2: Final report: Future directions (month 48)

Work package number	3	Start D	ate or Star	ting Eve	ent	1					
Work package title	NA3 – MIDAS: MInimisation of Destructive plASma processes in										
	ECRIS										
Participant number	4	1	5	6	7	30					
Short name of participant	JYU	GANIL	CNRS	GSI	RUG	MTA Atomki					
Person-months per participant :	4	3	2	3	2	8					

Objectives:

The research programmes of the European large-scale accelerator facilities tend to set increasing demands on ion beams in terms of their intensity, quality and variety. As an example, high-intensity, high charge-state metallic ions are often requested in projects like FAIR or SPIRAL2. It can be foreseen that the most critical research and development topics in the field of ECR ion sources are:

- technological development to increase plasma density (increases intensity and charge state)
- studies to understand the limitations and processes (both creative and destructive) affecting the volumetric production rate of highly charged ions
- development of plasma and ion-beam diagnostics
- technological development to improve the efficiency and variety of ion beams available for the European nuclear-physics facilities (especially refractory elements).

This networking activity (NA) brings together the participant research teams and those of CERN and IFIN-HH, developing ion sources and beams for the needs of these facilities, and industrial partners (AVS and PANTECHNIK) having wide technological know-how. Maximising the knowledge transfer and efficient dissemination of results will ensure that the latest results are available for all infrastructures participating in MIDAS-NA. Such a networking activity can bring substantial advances in ion-beam development being crucial not only for the large international projects like FAIR and SPIRAL2, but also, for all partner institutes and their scientific programmes. This structure may offer a link for the commercialisation of the scientific developments for benefit of society, and an opportunity to the ECR community to progress toward the use of best practices. An active dialogue with the user community of the accelerator facilities, i.e. other NAs and JRAs, will be also maintained in order to ensure the common knowledge base about the future challenges of the European accelerator infrastructures.

The MIDAS–NA will include the following aspects:

- to promote the collaboration and sharing of expertise between the partners
- to promote and coordinate the pooling and exchanging of different equipment to make their efficient use, new applications and new experimental studies possible
- to explore new applications and technical solutions with the industrial partners

The objective of the MIDAS-NA is to enhance the networking between partner teams in order to further improve the ion beams in terms of their intensity, energy, quality and variety in the most effective way. The exchange of instruments and know-how will be improved in order to perform new and complicated experiments, as an example, to study and eventually to minimise the destructive plasma processes like charge exchange. In addition, this networking combines the know-how of world-class research teams and industrial partners, AVS and PANTECHNIK, to develop technological solutions beyond the present limits. As an example, a new type of ECRIS having an innovative magnetic structure will be developed and tested in collaboration between GANIL and industrial partners. The MIDAS networking can have a strong impact on the future ion-source technology and diagnostics needed for the development of highly charged ion beams.

Description of work:

Task 1: Coordination of scientific activities and dissemination (JYU)

The Steering Committee to coordinate and organise Task 2 and Task 3 will be formed by the representatives of the partner teams. The Committee will organise the web site including the references to all manuscripts published during the NA, and prepare an ion-beam table with necessary information regarding the production techniques/methods and database of different ion-beam related requirements to optimise the use of resources. The Steering Committee will also promote the pooling of resources and equipment to use new experimental setups in an efficient and innovative way. The Steering Committee will also behave as a link between the MIDAS-NA and ENSAR JRAs to guarantee the interaction and exchange of information.

Task 2: Collaboration workshops (GANIL)

The annual workshops will be organised in order to present the most important results and new requirements regarding the research and development of ECR ion sources and their beams. It is an open forum for fruitful discussions and brainstorming. The workshops can also promote an open discussion with the users of nuclear-physics large-scale facilities. This can be done, for example, by inviting the representative of the institute organising the workshop to give a dedicated seminar focusing on the future requirements of the ion beams and to participate in discussions. The workshop makes also the optimisation of different research resources possible and will improve the transfer of new technology and instrumentation.

Task 3: Hands-on-training (GSI)

The hands-on training will promote the transfer of the optimised and the most useful methods among the partners. Training activities will be defined and organised by the Steering Committee. On-site training offers an inspiring environment for experts, young physicists and engineers to improve their expertise by the courses offered by the partner institutes. As an example, the training regarding the ion-beam and plasma diagnostics and metal ion-beam production can be offered.

Deliverables

- D3.1: Report on setup of common database showing the ion-beam related requirements of each partner institute (Month 12)
- D3.2: Report on the networking activities and programmes (Month 48)
- D3.3: Report on a series of workshops addressing the most relevant results and developments performed by the partners (Month 48).
- D3.4: Report on hands-on training and exchange of personnel (Month 48).

Work package number	4	Start 1	Date or Sta	arting Eve	ent	1				
Work package title	NA4 – NI	USPIN: N	Uclear SPe	ectroscopy	INstrumer	itation				
Participant number	2 5 6 25 28									
Short name of participant	INFN	CNRS	GSI	CSIC	ULIV					
Person-months per participant:	5	3	3	3	3					

Objectives

The main goal of the NUSPIN network is to strengthen the nuclear-structure community by the exchange and transfer of knowledge and the enhancement of synergies between the different collaborations active in the European Infrastructure Facilities.

The research in nuclear structure constitutes a very important part of the scientific programmes of the infrastructures in ENSAR2. The high-resolution γ -ray spectroscopy is the most powerful technique to understand the behaviour of the nucleus at the extreme conditions of excitation energy and angular momentum, as well as to study the properties of exotic nuclei far from the valley of stability at the frontline of the experimental research and applications. The sensitivity of these devices increases dramatically if combined with ancillary detectors such as high-efficiency fast-timing gamma-ray detectors, calorimeters, neutron detectors, devices for lifetimes and nuclear moments measurements. Highly complex experiments require joint employment of different types of these detectors.

The gamma-spectroscopy research community is involved in the development of the most powerful Gedetector array, AGATA, based on the innovative gamma-ray tracking technique. The AGATA research community has invested and continues to invest important resources in the R&D of different new techniques to cope with the complexity of the array and the specific challenges of experimental campaigns at the radioactive-beam facilities and ELI-NP, under construction in Europe, which will highly benefit from this kind of activities. The collaborations in nuclear structure operating at the different infrastructures are also investing much efforts and resources in developing new instrumentation, experimental methods and techniques for frontline research. Most of these techniques are of common interest and the exchange of information as well as the development of synergies will be of great benefit to the whole research community.

For example, in the case of AGATA, the data acquisition (DAQ) and processing requires specific skills that need to be developed and transferred among the experts and to new users. These techniques (in particular digital electronics, pulse-shape analysis simulations, data acquisition, etc.) can be extended to other types of devices, such as particle detectors and high-efficiency scintillator detectors.

Within NUSPIN, the nuclear-structure community will address:

- The coordination of the preparation and analysis of the AGATA data, the optimisation of the algorithms for pulse-shape analysis. The boost of the performance of each actor in the DAQ flow.
- The cooperation in the development, design and construction of ancillary detectors.
- The integration of Ge detectors with large complementary instrumentation such as scintillator detectors for fast timing and high-energy photon detectors, arrays of charged-particle telescope detectors, devices for nuclear moments and transition amplitudes measurements, etc.

NUSPIN will also promote:

- The efficient and innovative use of the valuable European gamma-ray spectroscopy resources at the different ENSAR2 infrastructures, each with its specificity in beam species and energy ranges and the coordination of the experimental campaigns at the different infrastructures providing and exchanging information on their potential opportunities.
- The collaboration and sharing of expertise between different research domains.
- The encouragement and organisation of the pooling of distributed equipment in order to enhance synergies between complementary resources for common large-scale projects.
- The exploration of new applications of well-established gamma-detection techniques in other fields, as for example the extension of the total-absorption technique to in-beam studies of astrophysical interest.
- The building of bridges between the scientific developments and the applications for the society.

This cooperation will give an added value to the resources and therefore to the hosting infrastructures, also in view of the present and future investments.

Description of work

These objectives will be achieved through the following tasks:

Task 1: Coordination, promotion and dissemination (INFN)

<u>Subtask 1.1: Steering Committee:</u> to coordinate and organise the different activities and tasks. To administrate the funds at the different nodes. To guarantee the communication and facilitate the interaction and exchange of information between the Working Groups and the Scientific Committee.

<u>Subtask 1.2: Scientific Committee:</u> to promote collaborative ventures for the optimisation of the use of the resources and to encourage the pooling of distributed equipment at the different infrastructures; to enhance synergies between complementary resources for common large-scale projects; to promote the research on new detection methods and techniques.

Subtask 1.3: Coordination between the Infrastructures: to organise annual meetings between the Management of the gamma-spectroscopy collaborations and the directorates of the hosting infrastructures to ensure the best exploitation of the opportunities provided by the different laboratories; to define timelines and coordinate the distribution of the resources for physics campaigns.

Task 2: Working groups for the different types of detectors (INFN)

The activity of the WG will be to cooperate on the use, research and development of the detectors and to improve the performance and compatibility of the devices. To collaborate on the simulation tools, the design and construction of the electronics and data acquisition. To cooperate on the optimisation of the data acquisition flow, the data processing and related algorithms. To promote the R&D on detection techniques. To optimise the mechanical integration of the different actors in dedicated experimental campaigns. Subtask 2.1: Working Group 1: High-resolution gamma-ray spectroscopy.

Subtask 2.2: Working Group 2: Particle detectors.

Subtask 2.3: Working Group 3: High-efficiency and fast-timing scintillator detectors.

Subtask 2.4: Working Group 4: Devices for nuclear moments and transition probabilities.

ENSAR2

Task 3: Collaboration Workshops (All)

The Steering Committee will organise annually the NUSPIN Workshop where the most important achievements in gamma-spectroscopy research will be presented and discussed. These workshops will serve not only for the exchange of information but also to strengthen the community, to start new ventures, to discuss the perspectives with theoreticians and with colleagues involved in nuclear-structure research outside Europe. They will host the annual AGATA Collaboration Open meeting.

Mini-Workshops dedicated to specific issues of interest of the different Working Groups will be also organised by the conveners.

Task 4: Training of new users and exchange of experts (All)

The transfer of knowledge to new users, with particular regard to young researchers, and from one community to the other constitutes a very important goal of the Network. The exchange of key technical personnel is another important goal.

<u>Subtask 4.1: Organisation of on-site training courses</u> for scientists, engineers and new users will be done annually. The courses will cover the most important and useful subjects and techniques. Subtask 4.2: Exchange of technical experts between infrastructures and research institutions will belp to

<u>Subtask 4. 2: Exchange of technical experts</u> between infrastructures and research institutions will help to spread the expertise and ensure a widespread knowledge base.

The associated institutions involved in this network are:

CEA, GANIL, UCO, TUD, STFC, UMAN, Univ. Birmingam, UNIS, UoY, UWS, Univ. Lund, KTH, Univ. Uppsala, JYU, UNIWARSAW, IFJ-PAN, IFIN-HH, NCSRD, UHU, UAM, USC, UCM, CIEMAT, Univ. Salamanca, MTA Atomki, RBI, Univ. Zagreb.

Deliverables

- D4.1: Final Report on the activity of the Scientific Committee (Month 48)
- D4.2: Final Report on the activity of the Working Groups (Month 48)
- D4.3: Final Report on the Collaboration Workshops (Month 48)
- D4.4: Final Report on the training courses for young researchers and engineers exchange of key technical personnel (Month 48)

Work package number	5	Start Date or S	tarting Ev	ent	1	
Work package title	NA5 – N	MediNet: Medical N	Network			
Participant number	19	12	2	3	5	6
Short name of participant	LMU	EBG	INFN	CERN	CNRS	GSI
		MedAustron				
Person-months per participant:	8	8	20	4	16	4
Participant number	7	8	9		25	
Short name of participant	RUG	IFJ PAN	UNIWAF	RSAW	CSIC	
Person-months per participant:	4	4	4		4	

Objectives

Cancer ranges amongst the most severe challenges to modern society, rendering the development of effective tumour treatment of highest societal significance. Nuclear-Physics-related knowledge, technology and expertise are highly relevant to improve tumour diagnostics as well as therapy, thus contributing importantly to the advancement of public healthcare. Particle therapy has undergone major technological developments in the last two decades and has been shown to be effective especially for the treatment of tumours in the vicinity of sensitive organs at risk. The increasing importance of particle therapy manifests itself in the increasing number of proton and carbon-ion therapy facilities worldwide, e.g. more than ten facilities are operational in Europe, while a similar number is under construction or in the planning stage. Noteworthy in this context is the interest expressed by the US Department of Energy (DOE) and the National Cancer Institute (NCI) to learn from the experience and perspectives of modern particle-therapy technologies in Europe¹. At the same time, also the more widespread forms of radiotherapy, such as those based on intensity

¹http://science.energy.gov/~/media/hep/pdf/accelerator-rdstewardship/Workshop_on_Ion_Beam_Therapy_Report_Final_R1.pdf

modulated photon beams (IMRT), are continuously being optimised. The optimisation of radiation therapy in general and particle therapy in particular requires research on a variety of topics such as beam delivery optimisation, in-vivo monitoring of the delivered dose, dosimetry, radiobiology and radiation quality. Expertise in nuclear techniques for the detection and characterisation of charged particles and photons is crucial to each of these objectives. Large efforts are therefore devoted to the development of innovative detector technologies and modelling by several European research groups, focusing on both clinical and preclinical applications of particle therapy.

Under the common topical umbrella of nuclear tools applied to the medical environment, two distinct but complementary pillars (Task 1 and Task 2) are jointly pursued within the MediNet NA:

Task 1 comprises research on beam-delivery methods, large-area transmission detectors, non-destructive beam-intensity measurements, improved imaging technology (proton and ion radiography and tomography, in-situ PET systems, prompt- γ imaging detectors, vertex imaging), and reliable online dosimetry. It is noted that several of these activities are expected to contribute to the development of novel instrumentation for IMRT as well. The groups participating in this proposal carry world-renowned expertise and cutting-edge technologies in the pertinent research fields, including a strong connection to operating or planned particle-therapy facilities for the clinical translation of the pursued developments. Potential involvement of industrial partners may be considered, and could be effectuated utilising existing contacts and collaborations of the core group partner institutions.

Task 2 focuses in one of the most critical fields of ion-beam therapy, that is the forecast of the biological effects to the radiation used in therapy (today proton and carbon-ions are the particles selected). The objective in this task is the response to the outcomes of separate projects financed by the EC during the previous Seventh Framework Programme, (in particular ULICE and Bio-QuaRT). The researchers and experts from ion-beam therapy centres, from European metrology institutes, and from industries in the field, recommend the development of specific instruments and, in general, of a new multidisciplinary approach to the estimation of the biological weighted dose. This second pillar of MediNet will focus on the study of soft and hard tools from nuclear physics - as Monte-Carlo codes, tissue equivalent proportional counters, solid-state micro-dosimeters - to be integrated with the studies on cell signalling, biological dosimetry, and biocompatibility and obtain new insights for the biological characterisation of the radiation. Valuable members of this initiative are scientists from national (France Hadron) and international networks (ENLIGHT and NuPECC) to guarantee the widest visibility and the continuity of this plan with previous actions in ion-beam therapy.

Common goals of NA MediNet:

- to disseminate results within the community, thus avoiding costly parallel developments
- to exchange knowledge and technology
- to coordinate detector developments in order to achieve more efficient progress
- to provide a forum for discussion and stimulation of novel ideas especially with clinicians to provide solutions to therapeutics' requirements more efficiently
- to define clinical feasibility of the development
- to organise communication via network and working group meetings; maintain a joint website

Specific goals of Task 1:

- to establish working groups for specific project tasks to provide a training ground for students (Master and PhD level) by mutual exchange within a mobility programme
- to act as a forum for establishing new collaborations between ENSAR2 groups and preparing joint projects of ENSAR2 laboratories and high-tech companies involved in detector R&D
- to foster the liaison and shared knowledge with US and Japanese communities

Specific goals of Task 2:

- to establish working groups for specific project tasks
- to promote further research and development projects based on the outcomes of this NA
- to coordinate the discussion with the ion-beam therapy experts to develop a common language and guarantee applicability of the tools in the clinical environment.

Description of work

Task 1 (LMU)

Subtask 1.1: Working Group Activities

The following working groups (WG) will be established. According to their expertise and scientific interests, the partner institutions have expressed their interest to contribute to the WGs.

WG1: Detector developments for photon detection

WG2: Detector developments for charged-particle detection

WG3: Novel scintillators and their application

WG4: Development of new photosensors (MCP-PMTs, SiPMs, dSiPMs, radiation hardness)

WG5: Development of efficient data-acquisition electronics

<u>Subtask 1.2: Mobility programme – network exchange of (young) researchers in the field of Detector</u> <u>Instrumentation for Radiation Therapy</u>

Exchange of knowledge and expertise on detector developments will be a central goal within Task 1, to be realised via presentations and discussions at the periodical network meetings. Moreover, direct contact of young researchers involved in the various R&D projects at the partner institutions or other laboratories with their colleagues at other labs is regarded as an equally efficient manner to achieve this goal. The networking effects of mutual lab visits and joint research work will not only enable a direct flow of information, but will also greatly widen the horizon of all involved young scientists, thus enhancing their physical understanding, practical skills as well as forming a basis for future collaborations and paving the way for new ideas and projects. Both the involved researchers as well as their host and home laboratories will benefit from such a lively exchange culture that is envisaged to be seeded within Task 1. All partner institutions contributing to Task 1 have agreed to temporarily host young scientists from network member groups sponsored within Task 1 for internships or research visits within their on-going R&D projects on detector developments at their respective facilities.

Part of the working group activities will include coordinated experimental efforts, e.g., via comparative studies of complementary (or alternative) detector approaches, pursued by joint experimental campaigns.

The network task could also play a role in coordinating experimental efforts, which could be helpful to (i) avoid duplicate work, (ii) have an easier/fairer comparison of different detector systems by (a) agreeing on common experimental protocols and (b) possibly agreeing to test different systems at the same time in one location, and (iii) generally enable progress in a more efficient way.

Task 2 (EBG MedAustron)

Subtask 2.1: Working Group Activities

The following working groups (WGs) will be established. According to their expertise and scientific interests, the partner institutions have expressed their interest to contribute to the WGs.

WG6: Development of Monte-Carlo modelling of physical and biological parameters for ion-beam therapy WG7: Cellular signalling and biological studies for biological dosimetry

WG?: Cellular signalling and biological studies for biological dosimetry

WG8: Development of micro-dosimeters for ion-beam therapy and comparative studies

WG9: Study of biological and imaging compatibility of detectors for in vivo applications

Subtask 2.2: Advisory Committee Meetings

Task 2 promotes the discussion between the two communities of experts, the specialists in ion-beam therapy and the physicists. A selected group of scientists operating in European ion-beam therapy centres will be asked to take part in the Advisory Committee, which will meet two times during the MediNet programme. Its main role will be to maintain the focus of the network activity on the needs of the users and to assess the feasibility of the tools developed.

Task 3: Network Meetings (LMU, EBG MedAustron)

This task includes the organisation of the annual meetings of the networking institutions, held at varying, well accessible locations in Europe and locally organised by partner institutions. These meetings serve as a platform for working group summaries as well as for discussions on topics of general interest across the working groups. They foster the relationships between the participating groups and offer the possibility to include also contributions from distinguished external experts working on comparable scientific issues.

The associated partners involved in MediNet activities are: Univ. Pisa, Univ. Roma, UMIL.

Deliverables

- D5.1: An Annual Report, summarising the main results of the subtasks/working groups (Month 12)
- D5.2: An Annual Report, summarising the main results of the subtasks/working groups (Month 24)
- D5.3: An Annual Report, summarising the main results of the subtasks/working groups (Month 36)
- D5.4: A Final Report which will describe the topical highlights as well as the general assessment of the networking activity at the end of the project (Month 48)

Work package number	6 Start Date or Starting Event 1							
Work package title	NA6 – GDS: Gas-Filled Detectors and Systems							
Participant number	1 2 5 13 15 26							
Short name of participant	GANIL	INFN	CNRS	KU Leuven	CEA	USC		
Person-months per participant:	12	10	18	12	16	4		

Objectives

The aim of the present network activity is to assemble and coordinate a large group of research collaborations that are in the process of developing new capabilities with gas-filled detection and active-target systems in the field of nuclear physics. Gas-filled time-projection chambers and active-target detection systems have found profitable applications in nuclear physics due to their high efficiency and ability to detect low-energy particles. Examples include the CENBG TPC, designed for studying 2-proton radioactivity and the active targets IKAR at GSI, MAYA at GANIL, and TACTIC at York/TRIUMF that are used for scattering and reaction studies over a wide range of energies. While these detectors have each been extremely successful, recent advances in high-density front-end electronics now permit very large numbers of channels to be read and processed. Smaller pixel sizes, higher data rate throughput, the ability to change gains and thresholds on a channel-by-channel basis, and software-level fully numeric triggering are some of the main advantages that next-generation detectors will have over previous ones. Between 2010 and 2013, new detector projects including MINOS, ACTAR TPC, and SpecMAT have all been funded through competitive grants awarded by the European Research Council (ERC) and together represent a total EU investment of nearly 4.4M€ These projects highlight the potential for these types of detection systems in nuclear physics and imply that the demand for a networking activity between these collaborations, and several others interested in using these technologies, is both essential and timely.

This network activity will encompass all applications of gas-filled detectors and systems in the nuclearphysics community such as position-sensitive beam tracking and monitoring detectors, continuous-flow gas targets, high-rate gas counters, and gas-filled magnets and spectrometers. It aims to coordinate solutions towards several of the long-standing challenges that must be overcome before gas-filled detector systems can achieve their full potential. High-intensity beams in excess of 10^6 ion/s, large energy losses associated with heavy-ion beams, and large dynamic ranges are some examples. Requirements for new types of gases and mixtures will be coordinated including conceptual designs for integrated gas chambers and ultra-pure gashandling and recycling systems for rare and expensive gases (such as ³He). Organisation of the needs for auxiliary detectors, such as scintillating materials and semi-conductor devices, that need to be operated inside the gas volume or within large magnetic fields will be studied.

The GDS network will exchange information through dedicated workshops and topical meetings between physicists and engineers already working on these projects across Europe. It will assist and promote collaborations and personnel working on similar projects and will encourage the support and training of highly qualified personnel in this rapidly evolving field.

Description of work:

The work package will be divided into 5 tasks:

Task 1: Management/GDS Coordination (GANIL)

The main objectives of this task are to harmonise the various activities described in the tasks of the GDS network (see below), assist with the dissemination of information and knowledge gained to the broader community, and suggest ways to combine the existing resources of the various collaborations in order to

maximise the efficiency and potential of these projects. This task will provide the platform for these activities through the organisation of workshops between all of the EU communities working on GDS projects.

Task 2: GDS in strong and non-uniform magnetic fields (CEA, KU Leuven)

To reach particle identification and energy resolution over an extended dynamic range several detector projects require magnetic fields. However, access to magnets with strong fields of 2-5 Tesla and with "volumes" that can house an active target or time projection chamber of around 0.5 m^3 with their auxiliary detector arrays is non-existent in Europe. The role of this task is to combine the available knowledge and expertise to support and assist existing projects and to develop new ideas and capabilities for future ones.

Task 3: Novel detection systems for high-intensity and heavy-ion beams (USC, GANIL)

The large number of ionisation electrons produced from unreacted high-intensity ($>10^6$ ions/s) or heavy-ion beams (i.e., Ni, Sn, Pb, U) creates significant space charge that degrades the homogeneity of the drift electric field in gas-filled detection systems. Experiments suffer from poorer resolution, or in some cases, cannot be performed at all. New solutions to operate an active-target detection system at the highest possible beam intensities, exploring different possibilities and investigating new detection capabilities for auxiliary detection systems will be coordinated in this task.

Task 4: Rare-gas target handling and recycling systems (CNRS, CEA)

This task aims to propose solutions towards the realisation of a gas-handling system for rare-gaseous targets for use in rare-isotope beam experiments. Among the most important is ³He as it provides several unique probes such as one-proton transfer (³He,d) reactions or charge-exchange (³He,t) reactions. Rare gases are essential for certain types of experiments but the cost of obtaining such gases in useable quantities is often a major deterrent. It is therefore imperative to recirculate a limited volume of gas, while retaining its quality for long-term operation. This task will collect the available data on what handling and recycling systems are already in existence, assess their main limitations, and propose how they could be improved. Data on the operational characteristics of new gas mixtures will also be collected in this task.

Task 5: Auxiliary detectors (INFN, KU Leuven)

Depending on the physics goals of each experiment, different types of auxiliary detectors such as neutron and γ -ray detectors must be coupled to GDS to complement the identification and track reconstruction in the gas volume. Silicon detectors, inorganic and organic scintillators need to be used in various compact geometries around the gas volume (or even operating inside it) and in the vicinity of strong magnetic fields. Despite the obvious improvements in overall sensitivity, the actual realisation of coupling a GDS to an array of auxiliary detectors is far from trivial. This task will be devoted to sharing the available information on new types of detector materials and their operational characteristics as it pertains to the joint use of different types of auxiliary detectors with the next generation GDS.

Deliverables

- D6.1: GDS annual meeting 1 (Month 12)
- D6.2: GDS annual meeting 2 (Month 24)
- D6.3: GDS annual meeting 3 (Month 36)
- D6.4: GDS annual meeting 4 (Month 48)

Work package number	7 Start Date or Starting Event 1									
Work package title	NA7-EN	NA7- ENSAF: European Network of Small-scale Accelerator								
	Facilities	Facilities								
Participant number	21	27								
Short name of participant	NCSRD	USE								
Person-months per participant:	9	6								

Objectives:

Low-energy stable-beam facilities will continue to contribute to our understanding of nuclei through research in nuclear structure, reactions and nuclear astrophysics, and will be important in high-level education of students and training of young researchers in nuclear physics. Small-scale national facilities played, and still do so, a crucial role in providing expertise in developing experimental techniques and equipment for the flagship facilities from the ESFRI Roadmap. The role of small-scale national facilities was highlighted in the last NuPECC Long-Range Plan of 2010, where one reads among the recommendations: *Fully exploit smaller scale national and university Nuclear Physics laboratories across Europe dedicated to nuclear structure and astrophysics experiments, fundamental interactions and nuclear applications*. ENSAF is in line with these recommendations as its primary objective is to strengthen the role of small-scale facilities in the European Research Area by bringing together scientists from many European small-scale accelerator facilities to:

- 1. Organise extended data bases of resources available at small-scale accelerator facilities, and increase the community awareness of the capabilities of these facilities and identify niches for scientific research.
- 2. Develop good practices and exchange know-how related to a) the operation of accelerators and ion sources, b) target preparation and recycling, c) detector and instrumentation maintenance, and d) laboratory management and coordination of users.
- 3. Develop and coordinate common scientific efforts with emphasis on projects around the Transnational Access facilities of ENSAR2 and furthermore around the upcoming ESFRI infrastructures.
- 4. Elaborate and formulate action plans aiming at an effective use of small-scale accelerator facilities for training young scientists. This becomes particularly important as our field concentrates top research in large-scale facilities with complex detection and data-acquisition systems accessed through highly competitive research proposals and procedures. In this context, small-scale facilities should complement the early stages of the formation of future generations of experimentalists and serve, when necessary, as introductory laboratories to TA facilities.

ENSAF will be coordinated by NCSRD and CNA Sevilla (on behalf of USE). ENSAF gathers a large collaboration of accelerator facilities: CMAM, Madrid (Spain), UCO, Cologne (Germany), MPI, Rez (Czech Republic), University of Oslo (Norway), University of Bochum (Germany) and TUD (Germany).

Description of work

Task 1: Awareness (NCSRD)

This task aims at producing a survey of resources available at the ENSAF accelerator facilities (scientific instrumentation, analytical facilities, services provided, etc.). Collaboration with NuPECC, the IAEA and other Integrating Activity projects is envisaged within this task. A workshop dedicated to Task 1 will be organised around project-month 12 with the tentative title "Physics Opportunities and Innovation at European Small-Scale Accelerators" that will result also in a corresponding strategy report.

Task 2: Exchange of know-how and best practices (USE)

Reliable operation of an accelerator requires specific maintenance works and skills from the operating and scientific personnel. Ion sources, up-charging systems, remote control software, etc. are often causing failures due to numerous technical problems. For addressing these problems and finding solutions, different groups have often applied different approaches, gaining this way valuable experience. In addition, all nuclear-physics experimentalists have to provide independently of the goal of their measurements a "target" to perform an experiment. The production of a target is often a demanding procedure and the personnel performing this acquire with time increased skills and an extended knowledge of physical properties of different target preparation techniques. Moreover, small-scale accelerator laboratories are increasingly receiving beam-time requests for experiments of interdisciplinary character. Hence, groups of users from other disciplines are gradually forming around these laboratories setting specific conditions to their management. Best practices in this respect are not widespread. A review and evaluation of management approaches in small labs would

therefore be very useful to perform. To achieve the goals of Task 2, ENSAF foresees some financial support for mobility of experts between the participating laboratories. The corresponding requests will be forwarded to the ENSAF Coordinator and will be evaluated centrally, i.e., by the Facility Coordination Group (FCG) of ENSAR2. For this purpose, the ENSAF Coordinator will participate in the FCG meetings to report on ENSAF progress and present these applications. Within Task 2, an International Workshop of experts in Accelerator Operation and Management will be organised by project month 30 under the auspices of ENSAR2.

Task 3: Linking ENSAF and TA facilities (NCSRD)

TA facilities within ENSAR2 are expected to provide beam time for forefront research. Hereby, a strong competition between excellent proposals is expected. The preparation of these proposals often requires time demanding preparatory measurements for, e.g., instrument calibration, radiation-hardness tests (especially with secondary neutron beams) or feasibility studies, notably off-beam tests of unique setups. As TA labs are often overloaded by running PAC (programme advisory committee) approved experiments, the time offered for preparatory work is very limited. Small-scale facilities can therefore serve, whenever this is technically feasible, to contribute indirectly to the "access" TA labs offer. Hence, Task 3 aims at partially supporting such activities, i.e. preparatory work at an ENSAF lab with the primary aim to subsequently setup a research proposal to be submitted to the PAC of a TA laboratory, or feasibility studies at a TA facility by ENSAF scientists, in general. Activities to be implemented within Task 3, should be in line with the scientific goals of ENSAR2, i.e. nuclear structure, nuclear astrophysics and related applications and will have to be scheduled twice a year (on a six-month cycle) before being presented to the ENSAR2 FCG. As in Task 2, applications for mobility support will be forwarded to the ENSAF Coordinator who will participate in the FCG meetings to report on the ENSAF progress and present these applications. Support will be decided by the FCG.

Task 4. Training of students and young researchers at small facilities (UCO)

A working group will be setup to discuss and evaluate best ways to use small accelerators and the installed instrumentation for training young researchers at the beginning of their careers. This will be in connection with Task 3 about linking ENSAF and TA facilities, but will be treated with special emphasis on using smaller accelerators for training. Mobility of post-docs will be supported, in line with the procedures set for Task 3. The working group will have two collaboration meetings and will deliver by project month 36 a corresponding strategy report.

Deliverables

- D7.1: Strategy Report "Physics Opportunities and Innovation at European Small-Scale Accelerators" (Month 18)
- D7.2: Electronic Proceedings "International Workshop on Accelerator Operation and Management" (Month 36)
- D7.3: Strategy Report "Training Opportunities at European Small-Scale Accelerators" (Month 36)
- D7.4: Strategy Report "Integration of the ENSAF labs with the European TA Accelerator Facilities" (Month 48)

Work package number	8	Start l	Date or Starting Eve	1			
Work package title	NA8 – NuPIA: Nuclear Physics InnovAtion						
Participant number	1	4					
Short name of participant	GANIL	JYU	UNIWARSAW	CEA			
Person-months per participant:	10	7	48	4			

Objectives:

The Network Activity NuPIA (Nuclear Physics InnovAtion) is a transversal activity meant to reinforce the links between ENSAR2 institutions and industry and to promote the use of the ENSAR2 facilities by industrial partners.

NuPIA will be a network gathering innovation and technology transfer officers within the ENSAR2 institutions, research groups in ENSAR2 Work Packages and industry.

In particular, innovative developments at short- and/or mid-term are already foreseen:

- in NA MIDAS about ion sources, with AVS and PANTECHNIC SMEs as associated partners
- in NA MediNet about medicine

- in JRA TecHIBA about radioisotopes
- in JRA PASPAG about scintillator materials
- in JRA PSeGe about 3D position-sensitive Ge detectors in cooperation with industrial partner SEMIKON

NuPIA will enhance the exchange of good practices between scientists involved in these work packages, innovation officers in institutions and industry. This will ensure that companies will be aware of the potentialities offered by the ENSAR2 facilities and partners and that companies will be in a position to build long-term relationships with ENSAR2 partners.

The NuPIA network will be coordinated by GANIL with a collaboration gathering all ENSAR2 institutions. As a new community, we need to structure the WP during the project: a NUPIA steering committee will be formed by the coordinator, deputy coordinator and task leaders. The committee will meet twice per year in order to perform an efficient and consistent management of the NA. The committee will organise the web site including all documents published during the NA. The committee will also behave as a link between the NA and ENSAR2 Work Packages active in innovation to guarantee the interaction and exchange of information. To fulfil these objectives, NuPIA will be divided into 3 tasks.

Description of work

Task 1: Survey of innovation within the ENSAR2 WPs (CEA)

The objective of this task is to highlight the innovative capacity of the ENSAR2 partners and quantify the impact in terms of direct and indirect benefits for industry and society. A survey of the innovative developments of possible interest for industry or for other scientific domains will be carried out. The impact in terms of direct and indirect benefits for industry and society will be assessed. Direct benefit assessment will include services to industry, such as providing beam or technical expertise, innovation transferred to industry, start-up creation, etc. Indirect benefit will be estimated through regional impact, job creation, skill transfer to industry, etc. The results of this impact study will complement the more general impact study done in WP Management (FISC02). This task will be conducted by persons/departments in charge of innovation/industrial partnership in each ENSAR2 partner laboratories.

The work will begin by a definition of the methodology and choice of the impact indicators (12 months). The innovative developments achieved or expected during the ENSAR2 project and the impact indicators obtained from the ENSAR2 partners will be collected (18 months). The results will then be compiled and analysed. In particular, the opportunity to create a technology transfer network specific to nuclear physics, or to join the existing network HEPTECH, will be discussed and the decision will be taken at the end of the 2nd year (organisation of a dedicated meeting). A report to be largely distributed among stakeholders, end-users and funding agencies will be issued at the end of the project.

Task 2: Bridging and dissemination (UNIWARSAW, GANIL)

The ENSAR2 facilities have often established links with their national industry and some local SMEs. The goal of this task is to create a strong European network of SMEs and industrial partners in close relation with all the ENSAR2 facilities and partners. This, for instance, will enable industry and SMEs necessitating beam time to be aware of all the offered possibilities and access to the most appropriate facility. In case of technology transfer, this will allow them to select the best suited European company and for the company to access a wider market. This task will be achieved through the following subtasks:

Subtask 2.1: Bridging (UNIWARSAW)

The innovation work within the various ENSAR2 work packages will be presented through direct and indirect contacts to industrial users, small and medium enterprises, and the European Atomic Energy Community. For this purpose, project participants will organise a European workshop, for people from nuclear physics industry in main activities: research and development, design and development, and production. The first step of the workshop preparation will be for each ENSAR2 partner, to identify the industries among its various industrial networks, to be invited to the workshop. The Subtask 2.1 leader will coordinate the actions: organisation of the workshop for end-users industries and industrial partners, website creation with information about the workshop and various links, and reporting work.

The main innovative areas as a result of cooperation between research facilities and industrial partners involve medicine and pharmaceutical industry, nuclear power and energy industry, defence industry,

environmental protection industry. Cooperation with related industries will lead to a European network for technology transfer and knowledge of innovative results.

Subtask 2.2: Dissemination and communication activities (GANIL)

The purpose of this subtask is to create a teaching package with different tools in order to present the most important result on innovation of ENSAR2 research activities. The kit will promote innovation in all TAs of ENSAR2 and will be distributed to all partners (NAs, JRAs and TAs) who need to organise or participate in an event (exhibition, meetings) during the period of the grant. The working group will collect information about innovation from each infrastructure and develop various items. This kit will include for instance: a film about ENSAR2 innovation, posters, and kakemonos.

Task 3: Training in nuclear techniques : Schools for employees of industrial companies (JYU, ULIV) This task will be carried out mainly at the Accelerator Laboratory of the University of Jyväskylä, Finland and the University of Liverpool in the UK.

Other ENSAR2 institutions may be involved, for topics in which they are able to offer specific and highlevel training. The Task 3 leader will conduct a survey of the courses available in different European countries and contact the various institutions during the first year in order to establish synergies of these specific courses.

Industrial companies, European research and industrial organisations will be able to send their employees on one-week long training courses to develop their practical skills and gain an understanding of different aspects of radiation detection and safety, imaging, ion-beam analysis techniques and the effects of radiation on electronics component.

In Liverpool courses will be provided based on the Radiometrics, Instrumentation and Modelling MSc course.

http://www.liv.ac.uk/study/postgraduate/taught/faculty-of-science-and-engineering/school-of-physicalsciences/physics/taught/radimetrics-instrumentation-and-modelling-msc/overview/

In Jyväskylä hands-on training will be provided in the Accelerator Laboratory. Courses will combine short lectures and practical experience.

In other laboratories, the descriptions of the various courses will be defined during the first year.

Deliverables

- D8.1: Report ready to be distributed to stakeholders, end-users and funding agencies (Month 48)
- D8.2: Report on Industry days, workshops (Month 48)
- D8.3: Dissemination kit (Month 18)
- D8.4: Report on Courses in Nuclear Techniques for industrial partners (Month 48)

3.1.3.2 Joint Research Activities

Work package number	9	St	1							
Work package title	JRA1 –	JRA1 – PASPAG: Phoswich scintillator assemblies: Application to the								
	Simulta	Simultaneous detection of PArticle and Gamma radiation								
Participant number	25	2	5	8	9	10				
Short name of participant	CSIC	INFN	CNRS	IFJ PAN	UNIWARSA	W IFIN-HH				
Person-months per participant:	36	36	36	36	12	6				
Participant number	26	29								
Short name of participant	USC	UoY								
Person-months per participant:	36	48								

Objectives

The PASPAG JRA aims to improve the infrastructure for European large-scale facilities such as FAIR, SPIRAL2 & ELI-NP to make best use of the high investment into delivering radioactive ion beams. Efficient gamma-ray and charged-particle detection systems are key tools for experimental nuclear physics. Future nuclear-physics facilities will make strong demands on the capability and performance of such detector systems. For example, the optimum gamma-ray spectrometer would combine a maximum of solid angle with good rate capability and energy resolution. New scintillator materials and photon detector technologies in combination with high granularity will help to tackle the challenges associated with extreme Doppler shifts at relativistic energies.

Description of work

In this JRA, we will exploit novel scintillator materials and explore new techniques and concepts such as phoswich detectors and segmented or hybrid scintillators. We will focus on developing the capability to detect high-energy gamma rays, neutrons and charged particles with the same type of detectors thus making it possible to detect them simultaneously with the same detector array. The emphasis will be on a modular approach both for the scintillator crystals and photosensors as well as for the electronics where improved throughput and effective data processing will allow for compact scalable devices. This JRA will also prepare the ground for taking this technology out of basic science so that it can be exploited for societal applications, for example, within the areas of nuclear medicine and homeland security. Depending on the applications, features like energy resolution, position sensitivity, high-rate capability and insensitivity to magnetic fields or radiation hardness are of varying importance.

The work of this JRA serves to broaden the physics cases which can be addressed by gamma-ray spectroscopy. There are important synergies with other work packages within this overall project, e.g.: NA NUSPIN, JRAs PSeGe and TecHIBA (particularly detection at high-rate conditions) and TAs as NLC for detector tests.

The JRA is organised into different tasks, strongly connected with each other which range from the identification and characterisation of new materials (Task 1) to the construction of small-size phoswich prototypes (Task 2) and hybrid detectors (Task 3) to be used in applications.

Task 1: Novel Scintillator Materials (INFN)

A wide range of promising new scintillators are becoming commercially available, such as CeBr₃, CLYC and GAGG. Others, such as GYGAG:Ce, CLLB and CLLC will be available in the near future. It has also recently been discovered that co-doping inorganic scintillators might increase the crystal proportionality and significantly improve the energy resolution. It is not clear, however, how these developments in scintillator performance might translate into practical applications for nuclear physics and the new materials need to be characterised in this regard.

<u>Subtask 1.1(CNRS)</u>: Basic R&D on developing new scintillators is outside the scope of this project. Instead, we will obtain commercially available scintillators and work closely with industry, using our contacts to obtain small samples of new materials not yet on the market. The project will focus on characterising such materials and exploring their combination with different photosensors in order to identify their usefulness in basic research and societal applications. Key parameters to be explored are energy resolution, timing resolution, particle identification via pulse-shape discrimination, radiation hardness and efficiency.

<u>Subtask 1.2 (USC)</u>: Thin crystals of high light-yield scintillators such as LaBr₃:Ce could potentially provide position sensitivity due to the effective localisation of the scintillation light. This feature could be used to

tackle the challenge of Doppler broadening in nuclear physics but would also be extremely useful in several societal applications, e.g., homeland security, medical imaging or radiotherapy. We will construct an 'imager' using scintillators with one or two transparent windows. The system will be optimised in terms of choice of photosensor and geometry. Algorithms will be designed and tested to determine the position resolution.

The output of this Task will be two-fold: firstly, a report on the performance of various novel scintillators for nuclear-physics applications in terms of response to gamma rays, thermal and fast neutrons; the second deliverable will be the prototype 'imager'.

Task 2: Phoswich detectors (IFJ PAN)

Phoswich detectors use two different scintillators which are optically coupled. Typically, the scintillators are chosen so that the light output of the two materials has very different timing properties so that the energy deposited in the two parts of the phoswich can be extracted. Phoswich solutions are attractive for discriminating high-energy charged particles and gamma rays. They can also be a good solution for making economic use of novel scintillators to produce detectors which have high energy resolution for low-energy gamma rays and high efficiency at the expense of resolution for high-energy gamma rays.

<u>Subtask 2.1(CSIC)</u>: As the peak wavelength of emission from novel scintillators can vary strongly, it will be necessary to explore the optimum coupling to high-performing photosensors including ultra-bright PMTs and solid-state replacements such as silicon drift detectors (SDD) and silicon photomultipliers (SiPM).

<u>Subtask 2.2 (TUM)</u>: To separate the different components in the light emission, digital systems based on flash ADCs may be the most flexible solution. The amount of data has to be reduced by digital preprocessing at the frontend. Optimised algorithms have to be developed to deliver sufficient performance and throughput. Dedicated in-beam tests are foreseen at the proton-beam facility in Krakow and heavy-ion facilities in Orsay and Warsaw.

The output of Task 2 will be a report on the construction and evaluation of various prototype phoswich designs.

Task 3: Hybrid arrays and their applications (UoY)

A third task of this project will be to investigate hybrid detector arrays. By hybrid arrays we mean highlysegmented assemblies of different scintillator materials as well as the combined use of photosensors in the same detector package, e.g., position sensitivity achieved with SiPMs on one side and a PMT on the other to obtain the best energy or timing resolution. This task will also address societal applications outside of fundamental research. Such applications span a broad range from medical imaging to homeland security.

<u>Subtask 3.1 (UoY)</u>: Novel scintillators with improved energy resolution, coupled to silicon photomultipliers or APDs in combination with digital pulse processing will provide a route forward for various applications requiring good timing properties or high-rate capability. Timing resolutions of hundreds of ps for some silicon photomultipliers mean that this technology is very relevant to applications like PET imaging. We will exploit the Compton camera technique to construct hybrid detector systems (phoswich) with layers of different scintillators and semiconductors boasting high timing and energy resolutions in order to improve SPECT imaging by removing physical collimation.

<u>Subtask 3.2 (CSIC)</u>: Applications in the area of homeland security, where the illicit movement of fissile material and dirty bombs are of particular concern. Radioactive material should be localised and identified from drones or other mobile vehicles. Advances in signal processing and digital electronics offer considerable scope for development and improvements for these applications. Greater sensitivity can be envisaged in radionuclide identification and characterisation. We will use the phoswich technique in combination with digital pulse identification to build segmented detectors that can be carried by drones, and thus will be able to help to localise and to identify hidden radioactivity.

<u>Subtask 3.3 (GSI)</u>: New scintillator materials are of particular interest in nuclear structure applications with radioactive beams. Excellent timing and energy resolution is needed in order to discriminate rare events of interest from dominant background. A test setup, combining particle-tracking detectors with high-resolution scintillators, will be realised and employed at GSI.

Deliverables

- D9.1: Report on Scintillator Materials (Month 24)
- D9.2: Prototype Imager (Month 42)
- D9.3: Report on Phoswich Assemblies (Month 42)
- D9.4: Report on Hybrid Arrays (Month 48)

Work package number	10	Start Date of		1				
Work package title	JRA2 - PSeGe (R&D on Position-Sensitive Germanium Detectors for							
	Nuclear Structure and Applications)							
Participant number	25	2	5	6	20	28		
Short name of participant	CSIC	INFN	CNRS	GSI	UCO	ULIV		
Person-months per participant:	28	28	4	28	28	4		

Objectives

The European experimental gamma-ray spectroscopy community has a long-standing tradition of coordinated efforts. Since the early nineties it has been joining forces to build instruments with the highest possible sensitivity, e.g., the escape-suppressed spectrometer EUROBALL (1995-2004), which contributed in a significant way to the impressive progress of nuclear-structure research achieved in the last decades. In recent years, new important technical developments, namely HPGe detector segmentation, pulse-shape analysis and gamma-ray tracking, opened the possibility to obtain unprecedented detection efficiencies and at the same time improved energy resolution under the extreme experimental conditions expected for the new generation of facilities for intense radioactive-ion beams (FAIR, SPIRAL2 and SPES) and high-intensity stable-ion beams (ECOS facilities), requiring unprecedented levels of sensitivity and count-rate capabilities. The present project will contribute to the R&D of detector technology for position-sensitive HPGe detector arrays. While the first developments were applied successfully and new devices have already been put into operation it is obvious that several aspects still require basic research and ongoing development. Key areas are detector production technology, the basic characteristics of the novel detectors, electronic instrumentation and software developments.

Our collaboration will be strongly committed to the development of new applications especially in the field of high-resolution gamma-ray imaging. In this respect, the exchange of technologies and know-how is crucial to advance the expertise within our community. The networking activity associated with this JRA will be an important tool to reach these goals, as several European institutions will contribute with their specific expertise. In this way, the best resources already existing will be available for this work package and will be combined in pursuit of the ambitious future goals in a timely and efficient manner.

Description of work

This Work package will be divided into the management and 4 tasks:

Management (CSIC, INFN, UCO)

There will be one coordinator and two deputies for this work package. In addition, a Steering Committee will be installed at the start of the work package. The list of Steering Committee members will be posted on the web page of the work package soon after the start.

Task 1: New technologies on passivation and segmentation (INFN)

The technology used for production of standard coaxial detectors is well established and reliable. The situation is quite different for the new generation of highly segmented detectors for gamma tracking. The aim of this task is the improvement of the present technologies for passivation and segmentation in

The aim of this task is the improvement of the present technologies for passivation and segmentation in HPGe detectors, to solve the problem of the intrinsic instabilities of the Ge surface. The intrinsic surface between the segments can become unstable and lead to an increase of the leakage current and noise and/or to a reduction of the isolation between the segments. It is then necessary to find passivation methods that could

be applied on the segments boundaries or on the whole surface of the detector without affecting the performance of the contacts in the segments: passivation and segmentation techniques need to be developed together. It may also be possible to investigate the benefits of coating or other surface treatments.

Careful 2D scans of the full Ge volume at a 2-mm pitch (in effect 3D scans) will enable us to properly determine the charge collection and deduce the electric field in the prototype crystals in order to quantify the benefit of the different surface-treatment techniques tested. Detailed studies in selected parts of the crystal volume can be performed with much better spatial resolution down to 0.5 mm.

At INFN, the work will be done at the Materials Laboratory of the LNL where an interdisciplinary group will study chemical and physical methods of passivation of the inter-segment area.

The goals of this task include: R&D of segmented contacts in HPGe detectors and of the passivation of the boundary regions between contacts, charge collection and electric-field exploration via 2D scans.

Task 2: R&D on novel Ge-detector geometries for ultimate position resolution and efficiency (GSI)

In "planar" detectors with high position resolution, the detector geometry design and contacts are still an issue. The structure of the detector requires a guard ring forming a dead region which uses about 20% of the Ge volume. The high position resolution of a planar Ge detector is important for future arrays with imaging capabilities as well as for the applications based on gamma-ray imaging.

The aim of this task is to develop a prototype of a 3D position-sensitive Ge gamma-detector with 1-2 mm position resolution and maximal active/total volume ratio. For that purpose, novel contact technologies for planar and quasi-planar "point contact" detectors will be investigated. Ge-crystal processing is to be done by a specialised industrial company.

The goals include: modelling and simulation of electrical-field distributions aiming to maximise the active volume, evaluation of the 3D position resolution obtainable, production of a prototype detector in cooperation with the industrial partner SEMIKON and the experimental determination of the position resolution; other performance figures with the produced prototype will also be determined.

Task 3: R&D on segmented p-type coaxial detectors (CSIC)

A dilemma faced when making contacts on Ge crystals is that most materials available for contacts form an *electron* barrier. Amorphous germanium produces a barrier of about 0.35 eV on average at 90-95 K. The *hole* barrier is fundamental to reach the high resolution required for Ge detectors but it is not possible to obtain a long-term stable segmentation in a lithium contact subject to several annealing cycles. Therefore, the use of n-type Ge detectors, the only available alternative, has consequences on the quality of the segment signals in detectors with neutron damage.

In position-sensitive detectors for tracking arrays, the most important signals are the ones from the segments. Thus, a development focused on the possibility to use p-type HPGe detectors will greatly benefit present and future detector arrays.

The goals of this task include: R&D on basic properties of the material producing high hole-barrier n-contacts, evaluation of the barrier and stability of amorphous germanium and yttrium contacts, alternative materials for n-contacts and a feasibility study of segmentation with these materials.

Task 4: Network activity: Demonstration of imaging applications and associated detector technologies (ULIV)

Subtask 4.1: Demonstration of imaging applications

Compton Imaging using segmented germanium detectors is a key technological goal. Its realisation relies on research on highly segmented germanium detectors and on the complex analysis of the pulse shape needed to reach the necessary position resolution of the point of interaction. In most medical-imaging applications, a conventional gamma camera (Anger camera) or a Single-Photon Emission Computerised Tomography (SPECT) is used. An alternative solution is Compton imaging. Thanks to position-sensitive photon detectors, the collimator can be removed and the physical properties of the interactions between gamma-rays and matter can be used to reconstruct the path of individual photons from the source, thus retrieving information on the source location. Compton cameras have been extensively used in nuclear medicine and astrophysics. Medical imaging faces markedly different challenges than those in astronomy. The commonly used radioactive isotope ^{99m}Tc, which emits low-energy gamma rays, is well-suited for mechanically collimated systems.

This task aims to contribute to the dissemination of imaging techniques for applications through the organisation of schools and conferences

Subtask 4.2: Detector encapsulation techniques

The costs of the encapsulation process in the AGATA capsules are significant due to the complexity of the

mechanics (low yield in the production) and the electron-beam welding. Additionally the possibility to reuse the capsule in case of repairing is limited to a few times. Therefore, the actual complex and elaborate encapsulation technique should be replaced by a cost effective and reusable mechanical solution.

Subtask 4.3: Low-power pre-amplifiers & cryostat R&D / BSD, HV, LV distribution

We propose to enhance collaboration to revise the design of the complex cryostats to improve their reliability, in particular that of the clusters of highly segmented AGATA detectors. A collaborative exploration of ways to reduce the power consumption will help the integration of future digital preamplifiers. One of the most promising lines to explore is the integration of the reset pre-amplifier in an ASIC design. We will collaborate on Pulse-Shape Analysis (PSA) to produce pulse-shape databases that are of paramount

importance for the tracking technology. The position resolution depends primarily on a thorough understanding of the phenomena that shape the electronic pulses coming from the detectors.

Subtask 4.4: Pulse-Shape Analysis and neutron-gamma discrimination

This task aims to understand how pulse-shape analysis can discriminate between the interaction of gammas and neutrons. If the discrimination becomes feasible the latter transforms from being a source of background for the tracking processes into a sensitive source of reaction channel information.

The polarisation sensitivity of position-sensitive, electronically segmented HPGe detectors has been demonstrated. Both Compton and Rayleigh scattering polarimetry techniques can be applied for the purpose of measuring the polarisation of X-ray and γ -ray photons. It has been shown that the use of pulse-shape analysis greatly improves the polarisation sensitivity relative to that obtainable using the electronic segmentation alone. The ELI facility is an important representative of the type of facility where polarimeters will need to be developed for beam diagnostics and physics.

The associated partners involved in PSeGe activities are: CEA, Univ. Uppsala, UMIL, STFC, Univ. Valencia, Univ. Salamanca, IFIN-HH, KTH.

Deliverables

- D10.1: Segmentation Report (Month 48)
- D10.2: Geometry Report (Month (48)
- D10.3: p-type Report (Month 48)
- D10.4: Imaging Report (Month 48)

Work package number	11	Start D	ate or Sta	1				
Work package title	JRA3 - TheoS (Theoretical Support for Nuclear Facilities in Europe)							
Participant number	5	2	14	22	27			
Short name of participant	CNRS	INFN	ULB	UMIL	USE			
Person-months per participant:	85	68	100	80	170			

Objectives

The main objective of TheoS is to provide a strong and reliable theoretical support to the experiments that will be performed at the TAs of ENSAR2, including the ESFRI projects FAIR, SPIRAL2 and ELI-NP. This goal will be reached by improving our knowledge of nuclei both starting from first principles and by improving existing phenomenological models in nuclear structure and reactions. Links with other areas of physics, like hadron physics and astrophysics, will be emphasised within TheoS. In addition, this JRA will build a community to coordinate the research in nuclear theory within Europe. To do so, a new impetus will be given to the theoretical modelling of nuclear structure and dynamics along two main areas of research:

- 1. The improvement of microscopic theories of nuclear structure by using, among other inputs, the recent progresses in Effective Field Theory (EFT) for low-energy nuclear physics. The purpose is to increase the predictive power for unstable nuclei of the models based on the mean-field approximation or going beyond mean-field (BMF).
- 2. The development of new reaction models able to describe accurately the processes through which nuclei are studied away from stability, and those that lead to the formation of chemical elements in astrophysical environments.

We will focus on developing tools to relate measurable observables to theoretical inputs. In the first area of research, this translates into clarifying the link between spectroscopic data and mean-field, or BMF, ingredients. This will help interpreting the experiments conducted within the TAs of ENSAR2. A particular focus will be put on gamma-ray experiments and on the measurement of nuclear electromagnetic moments far from stability. The improvements planned in the Radioactive-Ion Beam (RIB) facilities of ENSAR2 will help us set foot in still unexplored areas of the nuclear landscape. TheoS will work in close collaboration with experimentalists for the search of new features in nuclear structure, such as new collective modes. In addition to these direct applications to experiment, the link between measurements and theoretical inputs will provide a stringent test of the nuclear interactions used in BMF approaches. The connection with EFT in the nucleonic sector will be used to provide less empirical mean-field and BMF theories. A bottom-up approach will be applied to relate sub-nucleonic degrees of freedom to nucleon-nucleon forces. EFT will also be used to properly define the hierarchy of terms in BMF theories.

The study of exotic nuclei is usually performed through reactions like (in-)elastic scattering, nucleon or cluster transfer, breakup, knockout etc. To infer reliable structure information from such data, accurate reaction models are needed. The second area of research aims mostly at improving the way reaction analyses are performed at RIB facilities. This goal will not only be reached by developing more precise reaction models, but also by improving the interface between structure and reaction. For example, two-particle correlations are expected to be observed in two-particle transfer, breakup or knockout. We will develop accurate models for these reactions and analyse their sensitivity to structure inputs. We will also improve our understanding of the physics of fusion, fission and fragmentation reactions by developing a dynamical BMF theory. Using these new models, we hope to suggest new reaction observables that will be more sensitive to the structure of the exotic nuclei that are studied at RIB facilities. To reach these objectives the following tasks are planned.

Description of work

Task 1: Description of the structure of stable and exotic nuclei with beyond-mean-field (BMF) approaches (INFN)

Subtask 1.1: Development of suitable effective interactions in mean-field and BMF theories (CNRS)

We plan to develop new effective interactions specifically tailored for BMF approaches using most recent advances in EFT. The power-counting analysis and the proper treatment of ultraviolet divergence will allow us to better control and possibly introduce in the interactions new terms that may have different relevance at the mean-field and the BMF levels. We also aim at a better understanding of specific interaction channels, like the neutron-proton asymmetry terms. Deliverables of this subtask (new less-empirical effective interaction) will be obtained as a priority since they are crucial for Subtasks 1.2 and 1.3.

Subtask 1.2: Fingerprint of correlations in BMF approaches (UMIL)

Using Subtask 1.1, we aim at describing effects beyond the independent-particle picture, including nuclei with odd particle number, and exploring different ways to deal with correlations such as particle-vibration coupling, many particle-many hole couplings or configuration-mixing. Outcome of this Subtask will serve as structure inputs for Subtasks 1.3 and 2.2.

<u>Subtask 1.3:</u> Improvement of BMF theory for small- and large-amplitude collective motion and dissipative aspects of nuclear dynamics (INFN)

BMF will be improved to include effects of Subtasks 1.1 and 1.2. Collective motion, either at low or medium energy, will be used to benchmark different approaches, to understand the appearance of new modes in exotic nuclei and provide new constraints on the nuclear effective interaction away from the beta stability line. This analysis, in parallel with the development of new, less empirical interactions based on EFT (Subtask 1.1), will also provide stringent constraints on the nuclear equation of state (EOS), that are crucial for the understanding of some important features of compact stellar objects. Outcome of this subtask will serve as structure inputs for Subtask 2.2.

Task 2: Calculate reaction observables to compare state-of-the-art structure models with novel experimental data in exotic nuclei (USE)

Subtask 2.1: Development of new reaction formalisms (ULB)

To develop models suited to the needs and particularities of reactions involving exotic nuclei we will proceed in three steps: (i) validate approximations made in state-of-the-art reaction models; (ii) when necessary, suggest corrections and improvements, such as the development of suitable polarisation potentials for elastic and transfer processes, or the inclusion of cluster collective degrees of freedom in few-body reaction models (CDCC, Eikonal, Faddeev, etc.); and (iii) develop new reliable reaction models, such as formalisms for quasifree scattering processes or reactions involving three-body projectiles. Emphasis will be made on the interplay between the various reaction channels (elastic scattering, breakup, knock-out and transfer). Applications of these developments to reactions of astrophysical interest will also be studied, such as the calculation of production rates in two- and three-body capture reactions.

Deliverables of this subtask will be used in Subtask 2.2.

Subtask 2.2: Improvement of the interface between nuclear structure and nuclear reactions (USE)

This subtask is a crucial step to properly analyse experiments made in new and future RIB facilities. Its goal is to develop proper interfaces between structure models, such as those mentioned in Task 1, and reaction models, like those developed in Subtask 2.1. This will provide clear signatures within reaction observables of the structure properties of exotic nuclei. In particular, the effect of correlation in nuclei will be studied through this Subtask. This includes inferring information on the structure of three-body nuclei from the analysis of breakup observables, such as fragment distributions. In connection with Subtask 2.1, we will study the influence of the collective degrees of freedom of the projectile clusters on reaction observables.

The accurate analysis of the data collected in future RIB facilities will also benefit from the development of new reaction observables that are less sensitive to the reaction process, such as the ratio method developed in Brussels, Surrey and MSU. We plan to explore this method in more detail and to extend it to other reactions like three-body breakup and transfer reactions.

TheoS will also serve as a core for a wider platform for nuclear theory in Europe. Although the present JRA is built on five main nodes, this ambitious research programme will be realised in close collaboration with associate partners: Univ. Surrey, Univ. Warsaw, Univ. Zagreb, IST-Univ. Lisboa, Univ. Padova, CEA, CENBG Bordeaux, Univ. Bucharest, Univ. Autonoma Madrid, Univ. Granada, INFN-Pisa, Univ. Erlangen, LM-Univ. München, Mines-Nantes, Univ. Frankfurt, TU München, Univ. Barcelona, Univ. and INFN-Catania, IFIN-HH Bucharest.

To foster exchanges between these different groups, we plan to have annual meetings at ECT*, the ENSAR2 TA, which provides the perfect forum for organising workshops in this area of research. These meetings will be set up to present new achievements in nuclear theory and report on the progresses made by the different groups in the aforementioned tasks. To discuss relevant new experiments made with RIBs and to improve our support to experiments, members of other ENSAR2 activities will be invited to these meetings. In such workshops, a special emphasis will be set on the synergies with both high-energy nuclear physics and nuclear astrophysics. With the aim of enlarging our collaboration to other nuclear-theory groups within and outside Europe, these meetings will be advertised internationally.

Deliverables

- D11.1: New effective interaction for beyond-mean-field calculations (Month 24)
- D11.2: Codes for transfer and CDCC calculations with core excitation (Month 24)
- D11.3: Eikonal-based code to describe dynamical effects in scattering, breakup and knockout reactions (Month 36)
- D11.4: Report and package of the TDHF+BCS and QRPA codes (Month 48)

Work package number	12	5	Start Date	or Starti		1			
Work package title	JRA4 -	JRA4 - RESIST : RESonance laser Ionisation Techniques for separators							
Participant number	4	4 1 2 3 5 6 13 18							
Short name of participant	JYU	GANIL	INFN	CERN	CNRS	GSI	KU Leuven	JOGU Mainz	
Person-months/participant:	11	9	15	18	13	13	11	26	

Objectives

The Joint Research Activity (JRA), RESIST, aims to refine the highly successful Resonance Ionisation Laser Ion Source (**RILIS**), In-Gas Laser Ionisation and Spectroscopy (**IGLIS**) and Laser Ion Source Trap (**LIST**) technologies, coupled to hot cavities or to gas cells at on-line facilities for the production and study of radioactive-ion beams (**RIBs**). In this manner, **RIBs** of the **highest purity** regarding selection of isobaric as well as isomeric species will be obtained, which are indistinguishable for conventional mass spectrometers. The research will, for the first time, jointly address both **ISOL** <u>AND</u> **In-Flight** facilities. Through this approach, dedicated studies on the shortest-lived exotic and refractory isotopes far from stability become possible. Laser spectroscopic studies of exceptional sensitivity are anticipated using carefully optimised experimental environments. Radionuclides produced in the rarest quantities will thus be accessed, extending and complementing earlier nuclear and laser spectroscopic techniques.

The participants reflect the variety of facilities which utilise three main mechanisms for the production of radioactive atoms, namely:

- Thick hot-target approach (ISOL): Radioactive atoms are thermalised within a catcher or target material and are transferred to a hot cavity for ionisation;
- Low-energy projectile thin-target approach: Recoil release is followed by thermalisation and neutralisation within a buffer gas cell with subsequent in-cell or in-jet ionisation;
- High-energy projectile thin-target approach: Recoil release directly into an in-flight pre-separator followed by thermalisation and neutralisation within a large-volume buffer gas cell followed by incell or in-jet ionisation.

The laser ionisation source RILIS enjoys a dominant position as the most fruitful and in-demand ionisation mechanism for RIB production worldwide. The LIST approach is a particular upgrade of RILIS. At ISOLDE, the hot cavity LIST has recently demonstrated outstanding advantages for the improvement of ionbeam purity. A plume of radioactive atoms, stemming from either the RILIS hot cavity or within a supersonic jet ejected from the gas cell, are resonantly excited and ionised in a multi-step process. The photo-ions are captured, guided and possibly even trapped and cooled in a RF multipole structure and are subsequently injected into the mass analyser. The technique has the potential to generate RIBs of ultimate purity, including complete suppression of isobaric interferences, enhancement of isotopic abundance sensitivity and even selection of isomeric states.

By utilising the unique environments, highly attractive opportunities are within reach for sensitive in-source laser spectroscopy on the shortest-lived exotic isotopes far from stability, in regions such as very heavy species, which so far have been inaccessible to on-line experiments using, for example, high-resolution collinear laser spectroscopy.

For the first time, RESIST exclusively aims to address the state-of-the-art research in the fields of laser physics and spectroscopy, ion manipulation, materials research and isotope separation, as provided by the different partners. The need to suppress contamination and to enhance the radioactive-ion beam of interest is an issue which will grow even more acute with the next-generation facilities. This JRA will therefore have a direct impact on the search for the answers of key questions to be found within the nuclear landscape, covering evolution of nuclear structure, nuclear astrophysics, fundamental physics as well as applied research in the fields of material, life and bio-medical sciences, After post-acceleration of the radioactive ions, the JRA will impact on the field of nuclear-reaction studies.

RESIST will provide support and added value to the TecHIBA JRA, specifically in the optimisation of the production of α emitters at ISOLDE for targeted alpha therapy. Within a more international context, participants within RESIST are directly involved in the REGLIS (Rare Elements in-Gas Laser Ion Source and Spectroscopy) project at GANIL, recently funded through the French National Agency. Furthermore, the international network **IGLIS-NET** (In-Gas Laser Ionisation and Spectroscopy NETwork, http://kekrnb.kek.jp/iglis-net) exchanges regular information on developmental research between 14 participating research groups and institutes including four members of RESIST. The investigation of new concepts for solid-state laser technology links RESIST with industrial partners.

Description of work

Three key research areas have been identified within this JRA forming the Tasks, each with a set of reachable milestones. For each task, a coordinating institute is indicated in parentheses. Subtasks are also presented.

Task 1: Pre-LIST techniques to enhance ion-beam purity (CERN)

Placing the LIST between the target and mass-separator extractor electrode enables an electrostatic suppression of ions created in non-laser ionisation processes which take place in a hot cavity and gas cell. However, the presence of the electric field can generate fast electrons which produce impact ionisation of unwanted species and reduce the purity of the produced ion beams. Solutions for the optimal configuration of electric fields when coupling the LIST with the target are to be investigated.

The geometry of the laser-atom interaction is of highest importance both for selectivity and efficiency. Optimisation of the LIST geometry with the goal of reducing the contribution of non-laser ionisation processes in the hot cavities, LIST and in the gas-cell volume is required. Linked to this effort is the development of low work-function materials resistive to the high-temperature conditions.

- <u>Subtask 1.1 (JOGU Mainz, CERN)</u>: Reduction of secondary electron ionisation processes pre-RF structure. Minimisation of radioisotope deposition on RF structure leading to isotope-dependent ionisation mechanisms.
- <u>Subtask 1.2 (KU Leuven, JYU)</u>: Optimisation of laser-ionisation geometry in the gas jet to minimise or even preclude photo-ion creation in the gas-cell volume and minimising the deposition of radioisotopes on the RF structure.
- <u>Subtask 1.3 (GANIL, INFN)</u>: High-temperature materials research for transfer line and laser ionisation cavity for surface-ion suppression.

Task 2: Advancements in efficiency, selectivity and spectral resolution (KU Leuven)

RILIS, IGLIS and LIST techniques are already used in combination with hot-cavity targets or gas-cell systems to selectively generate intense radioactive-ion beams. To meet the expectations for experiments at active and planned In-Flight and ISOL facilities the method needs to be refined in efficiency, selectivity and especially spectral resolution. Efficiency plays a significant role in laser spectroscopy of isotopes far from stability, becoming a limiting factor in the region of trans-einsteinium elements due to the limited amount of sample atoms or the low production rates at in-flight facilities.

As a complementary approach to gas-cell techniques, in-cell spectroscopy will be optimised using catcher filaments, which promises higher efficiencies when used in conjunction with buffer gas cells for low-intensity radioactive beams behind recoil separators.

Extensive laser spectroscopy on atomic spectra and excitation ladders all over the periodic table of elements will be used to optimise ionisation parameters and isobaric, isotopic and isomeric selectivity. The optimisation of the ionisation process will also involve the intercomparison between non-resonant and resonant laser ionisation via bound Rydberg-states or auto-ionising resonances.

The development of well-collimated gas jets with high Mach numbers will improve both efficiency and selectivity in the gas-cell system by better laser-atom overlap and will substantially increase the spectral resolution to line widths below ~200 MHz. This will ensure isomeric selectivity for beams with mass number $A \ge 80$ but also allow for laser spectroscopy combining high resolution and highest sensitivity. Gas-jet diagnostics, nozzle design and spectroscopy on gas jets with optimum spatial overlap between the gas jet and laser beams and optimised injection into the RF ion guide will ensure efficiency.

- <u>Subtask 2.1 (GSI, KU Leuven, JYU, GANIL)</u>: Optimisation of gas-cell coupling to a mass separator to target selectivity improvements of the future IGLIS technique at in-flight facilities.
- <u>Subtask 2.2 (KU Leuven, JYU)</u>: Development of well-collimated, high Mach-number gas jets.
- <u>Subtask 2.3 (JOGU Mainz, CERN)</u>: Extensive excitation-scheme development to optimise isobaric, isotopic and isomeric selectivity.

Task 3: New concepts and development of laser technologies (JOGU Mainz)

In the last years, major advances have been made in the laser systems used for the selective and efficient production of RIBs, as well as in sensitive in-source spectroscopy for the extraction of fundamental nuclear structure parameters of rare isotopes. In order to exploit the promising environments for spectroscopy, for example the gas jet, it has been recognised that the next step must be taken in terms of considerably narrowed line width using state-of-the-art concepts.

In order to match the spectral broadening of gas-cell-based ion sources with the current solid-state

Ti:sapphire technology, laser line widths of <1 GHz provide the optimal overlap. This may be achieved using dual-etalon resonators, operating in an automated manner. For gas-jet spectroscopy, ultra-narrow line width pulsed lasers are needed, requiring amplification techniques or injection-locking of CW lasers. Both approaches promise Fourier-limited laser radiation. New technologies aim to close the visible gaps in the wavelength spectrum of Ti:sapphire lasers that require difference frequency mixing or Raman shifting. This would open up access to greater coverage of selective and efficient ionisation schemes for RIB production.

- <u>Subtask 3.1 (JOGU Mainz, CERN)</u>: Optimisation of automated wide-range tunability of solid-state laser systems for atomic spectroscopy and scheme development.
- <u>Subtask 3.2 (JYU, Leuven, CNRS)</u>: Generation of high-power Fourier-limited laser radiation using injection-locking techniques with a narrow bandwidth CW laser and pulsed dye amplification of a CW-diode laser radiation for in-jet spectroscopy.
- <u>Subtask 3.3 (JOGU Mainz, JYU, CERN, INFN)</u>: Investigation of new laser concepts for future RIB facilities as well as difference-frequency mixing and Raman shifting to provide visible radiation from Ti:sapphire lasers.

Deliverables

- D12.1: Report on new techniques to enhance ion beam purity prior to the LIST multipole (Month 48)
- D12.2: Report on new methods to improve the efficiency, selectivity and spectral resolution (Month 48)
- D12.3: Report on new concepts and developments related to laser technologies (Month 48)

Work package number	13	Start 1	Date or	1						
Work package title	JRA5 - SATNuRSE (Simulations and Analysis Tools for Nuclear									
	Reactions and Structure in Europe)									
Participant number	7	15	17	23	24	25	26			
Short name of participant	RUG	CEA	JLU	FFCUL	CIEMAT	CSIC	USC			
Person-months per participant:	30	36	36	30	30	18	30			

Objectives

The nuclear structure and reaction community is at a stage where a substantial amount of R&D work has been performed for various emerging experimental facilities but a lot still needs to be done before we are ready for the next generation experiments at medium and large-scale facilities. At the same time, one needs to prepare for the analysis of the obtained data as they become available in the coming years. We have achieved a number of goals in this direction within the SiNuRSE work package of ENSAR as is evident from the milestones and the deliverables. A platform based on the GEANT4 simulation code has been developed and can now be used for experiments foreseen at the ENSAR2 facilities. New event generators and improved physics models relevant in the energy domain of ENSAR2 facilities have now been implemented in GEANT4 and specific "physicslists" created. Expert members of the community know how to deal with databases and working examples have been developed to show how all this would work. Some members of SiNuRSE have become members of the GEANT4 collaboration, which is very important to make sure that the needs of the nuclear-physics community will be taken into consideration. We now need to take further steps to advance our simulation tools, in particular in the domains defined further in this project and also to come up with new tools which are essential for the analysis of the events. These developments have to be done within ENSAR2 to maximise the output of the efforts which will be spent on these issues as the developers are also members of the experimental collaborations within ENSAR2.

The work-package is divided into four tasks, which are described below.

Description of work

Task 1: Development, benchmarking and validation of physics models and event generators (CEA)

The objective of this task is to provide, benchmark and validate physics models and event generators usable in GEANT4 so that the code can be used to simulate the experiments foreseen at the ENSAR2 facilities. Emphasis will be put on domains of nuclear reactions which have a limited implementation in GEANT4, are also relevant for facilities of ENSAR2 which were not included in ENSAR, or are important for specific key experiments. In the following, the different subtasks and the responsible partners are listed:

Subtask 1.1: Improvement and validation of neutron transport models in GEANT4 at neutron energies below 20 MeV (CIEMAT)

In the framework of the ENSAR/SiNuRSE project, the CIEMAT group has made available (https://www-nds.iaea.org/geant4/) a complete set of evaluated neutron-data libraries for GEANT4 and performed a systematic comparison between the GEANT4 and MCNPX codes. Within SATNuRSE, new evaluated nuclear-data libraries for neutrons and charged particles (ENDF, JEFF, JENDL, TENDL...) will be made available for GEANT4 and validated by comparing GEANT4 with MCNPX. In addition, a correlated particle-production model for breakup reactions described in the ENDF format will be developed. Lastly, the model for the transport of thermal neutrons in GEANT4, relevant for the simulation of very low-energy neutrons, will be revised and benchmarked.

Subtask 1.2: Extension/improvement of the INCL physics models (CEA)

The intra-nuclear cascade model, INCL, modelling nucleon and, thanks to ENSAR/SiNuRSE, light-ion induced reactions in the 100 MeV-3 GeV energy domain, has become a reference in the field, and is available in GEANT4. However, further improvements and extensions are still needed, which will allow the code to be universally used in the simulations of experiments or to address specific reaction channels that will be studied in the community of ENSAR2. This will concern in particular: introducing strange-particle production channels that will allow the model to be used for simulations of experiments studying hypernuclei, which could be a key domain of R3B and Super-FRS at the future FAIR facility; and improving the predictive power of the model in light-ion induced reactions in the domain of few-particle removal channels which are important for both simulation of nuclear-structure experiments and medical applications for prediction of the production of β^+ -emitter ¹¹C used in carbon therapy.

Subtask 1.3: Inclusion of modern atomic-interaction routines in GEANT4 (JLU)

The passage of heavy ions through matter exhibits several peculiarities, which are absent for light particles like electrons or protons. Most obvious is charge-exchange (ionisation and electron capture) and contributions from higher orders in projectile atomic number to the stopping power of relativistic heavy ions. Measurements of stopping powers, charge-changing cross sections and charge-state distributions have been performed at GSI, GANIL, Berkeley, and elsewhere in the last decades. These experiments prompted theoretical developments and codes, which are available at Giessen and GSI and which are able to reproduce accurately the data over the energy range up to 1 GeV/u. These codes, specific for heavy ions, ought to be available to the global nuclear-physics community, by incorporation into GEANT4 and used for experiment simulation and analysis within the present project.

Subtask 1.4: Electromagnetic cascade model and evaporation of protons and alphas (IFIC)

In the framework of the SiNuRSE project, the IFIC group has developed an event generator for beta-decay studies that goes beyond what is presently available in GEANT4, which is dependent on the available nuclear data. The idea was to allow the user to override this limitation by using the available information of lower-lying levels in the daughter nucleus from databases and complementing the upper part of the level scheme with a statistical model based on level densities and gamma-strength functions. This event generator implemented de-excitation of the levels populated in the beta decay by gamma cascades and for levels above the neutron-separation energy by the emission of beta-delayed neutrons. Within the SATNuRSE project, we plan to further develop the electromagnetic cascade model in such a way that it can be complementary to other models and event generators, and also implement the evaporation of other particles like protons and alphas. Discussion will take place to implement these developments in GEANT4.

Task 2: Development of analysis tools (USC)

ENSARRoot has been developed during the working period of the ENSAR project as a platform for the simulation and analysis of nuclear-physics experimental setups. The code is functional but it lacks of a proper set of example cases that allow the users to select and copy from applications or detector implementations similar to their own utilisation. The specific tasks we plan to perform are:

Subtask 2.1: Implementation of physical applications (USC, FFCUL)

a) PIGE: We plan to include a PIGE (Proton-Induced Gamma-ray Emission, based on the detection of the prompt gamma rays emitted from nuclei that are in an excited state following a proton-induced nuclear reaction) simulation and data-analysis application in ENSARRoot, linked to the Tandem accelerator of the CTN/IST (Lisbon).

b) (p,gamma) reactions: Simulation and analysis code for a set of reactions for the detailed analysis of the gamma cascades from the decay of unbound systems in the nuclei ⁵⁶Fe and ⁶⁰Ni, near or at the shell closer

Z=28, providing very valuable insights in the understanding of the nuclear continuum just above the particle threshold.

Subtask 2.2: Further development of ENSARRoot code (USC, FFCUL)

The package ENSARRoot offers a basic platform for constructing simulation and analysis applications for nuclear-physics experiments. Further development of the code includes the modularisation and increase of the different applications and examples; the general maintenance of the code, including the update to newer library versions and the enhancement of documentation, user forums and support.

Subtask 2.3: Track-reconstruction routines and pattern recognition (RUG, USC, FFCUL)

Smart and generic track finding and rough track-reconstruction algorithms will be designed for several cases utilised by the community. The purpose of these methods is to analyse large numbers of events on a very short time scale, reducing computational complexity using pattern-recognition and morphological techniques, and thereby reducing the number of potential events to a level at which more precise methods can be utilised effectively. The project will also include Support for ANN (Artificial Neural Networks) algorithms for the pattern recognition of intermediate- (Compton dominated) and high-energy (Pair Production) events in the energy range between 100 keV and 30 MeV.

Task 3: Data management protocol (RUG)

The general trend towards open access to data and how the community should deal with experimental data is an issue that will be tackled in this task. The work will include:

- an inventory of the efforts at facilities involved in ENSAR2, and
- a proposal of a protocol specific for the community using ion beams, which various partners can use for the management of data obtained in the near future.

Task 4: Dissemination of knowledge and workshop organisation (RUG)

The main objective of this task is to inform the community at large and interested groups in particular about the achievements of the work package and the usefulness of its results for the whole community. This will be done in the form of setting up a site which includes all the work done in the work package, by setting up a discussion platform, and by organising workshops with participants from the community as well as from outside the community who work on these subjects.

Subtask 4.1: Organisation of workshops between the GEANT4 code developers and advanced users from the nuclear-physics community (CIEMAT, IFIC, USC, FFCUL, RUG, JLU)

Goals:

- To identify the priorities of the Nuclear-Physics community in different fields and inform the code developers.
- To facilitate the porting of code developed by advanced GEANT4 users inside/outside the ENSAR2 community to the GEANT4 framework.

Deliverables

- D13.1: Creation and validation of improved data libraries and models and implementation into GEANT4 (Month 48)
- D13.2: Code ENSARRoot with generic codes with specific reactions and tracking (Month 48)
- D13.3: Inventory and protocol for data management (Month 48)
- D13.4: Organisation of a workshop on developments of the nuclear-physics community for GEANT4 (Month 36)

Work package number	14	14Start Date or Starting Event1									
Work package title	JRA6 - I	JRA6 - EURISOL									
Participant number	5	1	2	3	8	9					
Short name of participant	CNRS	GANIL	INFN	CERN	IFJ PAN	UNIWARSAW					
Person-months per participant:	42	60	22	26	10	56					

Objectives

The EURISOL concept was defined during the EURISOL Design Study in the Sixth Framework Programme. This JRA builds on that work and includes Research and Development activities necessary for the future EURISOL facility which is one of the priorities of the NuPECC long-range plan. It will also contribute to enhance the performances and output of the ISOL facilities which are participants in ENSAR2, mainly SPIRAL and SPIRAL2 at GANIL, HIE-ISOLDE at CERN and the future SPES at Legnaro. The JRA EURISOL consists of four activities: Improvement of electron-beam ion-charge breeding (EBIB), development of chemically reactive ISOL beams (BEAMLAB), development of a chart of ISOL beam intensities available through a website (CRIBE) and structuring of the community (STUC). This proposal is coordinated by the EURISOL Project Office and the contact person is Yorick Blumenfeld from CNRS-IN2P3/IPN-Orsay.

Description of work

Task 1: Electron-Beam Ion Breeder – EBIB (CERN)

Contributing institutes: CERN, GANIL, UNIWARSAW

During the last decade the Electron-Beam Ion-Source (EBIS) technology has established itself as a key method for preparation of radioactive beams for further post-acceleration, and Europe has been the worldleader in the field. Now several oversea laboratories are either commissioning (ReA at NSCL-MSU and CARIBU at ANL, both US), designing (ARIEL at TRIUMF, Canada) or considering using (iThemba, South Africa and IBS-RISP, Korea) EBIS devices as charge breeders. Two of the tasks described below would reinforce our position and increase the EBIS-based charge-breeder knowledge. The future challenges for these breeders lie in the higher beam intensities delivered by the primary target, the request for curbed breeding times and the demand for fully stripped heavy ions (or few-electron systems) to be injected into consecutive storage rings. In addition, the experiments would profit from a CW extracted beam structure. This work package will address the important issues related to the achievement of these goals and to validate the feasibility of an EBIS/T type charge breeder for EURISOL. It should be based on recent developments related to the most crucial items, i.e. the production of a very high current, high energy and compression electron beam needed for such a charge breeder and the CW-preparation Paul trap. The first tests of an electron gun partially fulfilling these specifications will take place during 2014. The path to the successful production of CW EBIS beams has been paved within the EMILIE-NUPNET project during which an EBIS debuncher prototype was built.

Furthermore, charge breeders of ECR ion-source type are of interest for several facilities within Europe and elsewhere. Its high breeding throughput and relative simplicity are especially appealing. Experiments have indicated that the injection conditions into the plasma are very critical for the overall efficiency. Task 3 will optimise the capture and ionisation efficiency inside the ECR cavity through study of the impact of the injection electrode configuration, of the ion scattering on the support gas, and of the injection beam energy.

Task 2: Development of chemically reactive nuclear beams - BEAMLAB (CNRS)

Contributing institutes: CERN, GANIL, IFJ PAN, INFN, CNRS

The ongoing development of isotope separation on-line (ISOL) facilities illustrates the power of the technique to produce radioactive nuclear beams. In Europe two major existing facilities are on an upgrade path: ISOLDE towards HIE-ISOLDE and SPIRAL towards SPIRAL2. In addition, ALTO recently became a running TA facility and SPES is in the construction phase. Such developments go hand in hand with R&D on the target and ion-source system (TIS) at the heart of the ISOL technique. With recent collaborative work on targets and ion sources, new nuclear beams of interest have been produced. The ActILab JRA in ENSAR has brought together common efforts and has provided a major step forward in the development of UC_x targets, as well as for delivering more intense light beams such as ³⁰Na or neutron-rich Be beams.

Because of the use of thick targets, the efficiency of the ISOL technique strongly depends on the physicochemical properties of the nucleus of interest, as well as those of the TIS material. However, this sensitive dependence can be turned into an advantage by a clever combination of material and chemical products. Various approaches have already been tried and tested to selectively extract nuclei of a particular

chemical species or to improve the beam purity. In particular, the use of a chemical vapour to form a volatile molecule containing the nuclei of interest has proved its feasibility. Developing such devices would lead to the production of completely new nuclear beams using the ISOL technique and open the way to unexplored fields and applications. This approach has also been a cornerstone for Super-Heavy Elements research, a fast evolving research field at GSI, GANIL and JYFL.

The objective of this task is to address the required developments to produce nuclear beams for isotopes which are challenging because of the chemical reactivity of the element. These efforts will focus on the development of molecular beams exploiting gas-phase chemical reactions obtained by controlling the gas phase in the target volume. This requires an evaluation of the different physicochemical interactions which occur in the rest of the unit, from the target container, the transfer line to the plasma of the ion source itself. This task will be organised in four main subtasks:

- Subtask 2.1: Efficient ion sources for difficult ISOL beams
 - Different ion sources will be characterised in physicochemical conditions favouring the production of the ion species of interest. Computer calculations are also planned to optimise key parameters.
- <u>Subtask 2.2: Material compatibility in reactive gas atmospheres</u> Because of the importance of the physicochemical interactions at the material surface, such a study will supply invaluable data to optimise chemically selective devices and to improve beam purity.
- <u>Subtask 2.3: New molecular beams</u> Based on the chemical properties of the nuclei to be produced, suitable chemical products will be used to create volatile compounds containing the nucleus of interest.
- <u>Subtask 2.4: Specific target designs for non-volatile elements</u> Key target parameters will be investigated to best release the nuclei of interest produced: target configuration, thickness and target material.

These subtasks are related and the work will focus on nuclei of interest such as rare-earth or non-volatile transition metals. Thus, the results of this R&D programme are expected to directly benefit existing ISOL facilities. Furthermore, the produced experimental data will directly serve for the forthcoming 2nd generation ISOL facilities.

Task 3: Chart of Radioactive Ion Beams in Europe – CRIBE (GANIL)

Contributing institutes: GANIL, IFJ PAN

A huge volume of data concerning produced or predictable radioactive-ion beams (RIBs) available at different nuclear facilities in Europe exists in principle. Access to these data, which is of great interest for researchers in many fields of science, is quite complicated today. A unique, homogeneous and easily accessible database for all European RIB facilities, present and future, is not available.

The main idea of this activity is to collect available data (essentially intensities and energies) of radioactiveion beams produced in the existing European nuclear facilities dedicated to the production and the acceleration of RIBs. Both low-energy (at the exit of a mass separator) and post-accelerated RIBs will be taken into account. These data will be accessible and visualised through a nuclear chart. The experience already gained at GANIL in this type of project will be used to carry out this project successfully. This chart will present beams that are already available in the nuclear facilities (ALTO, GANIL, GSI, ISOLDE, Jyväskylä University, LNL, LNS, SLCJ, CCB) or that will become available during the ENSAR2 period (2015 – 2019).

The chart will be publicly accessible via a website.

Task 4: Structuring the Community – STUC (INFN)

Contributing institutes: All

EURISOL related activities are currently coordinated by the EURISOL project office. The future users of a EURISOL facility are members of the EURISOL User Group (UG) which has more than 500 members. These scientists are represented by a 9-member Executive Committee (UGEC) which is elected by the members. The UGEC lobbies for the advancement of the EURISOL concept, organises meetings and workshops of the community to update the ISOL and EURISOL scientific case and disseminates the R&D which furthers the ISOL and EURISOL concepts. During the Seventh Framework Programme these activities were supported in the framework of the EURISOL-NET network, part of the ENSAR contract. In this spirit we plan to keep contact with the ongoing physics and instrumentation developments at the existing European ISOL facilities by organising (through the EURISOL User Group) two one-day

workshops, conjointly with the user's workshops at other facilities (i.e. SPIRAL2 week or Isolde user's workshop). During this dedicated day we will present the progress of the JRA EURISOL and strengthen the synergies with other facilities. Ongoing activities will regularly be described on the User-Group web page and through newsletters. Near the end of the ENSAR2 contract, we plan a dedicated EURISOL Town Meeting at which the work accomplished during the project will be presented. The deliverable will be a report updating the Physics and Instrumentation developments for ISOL facilities.

Deliverables

- D14.1: Conceptual design report of a new generation charge breeder (Month 36)
- D14.2: New targets, ion sources and beams (Month 48)
- D14.3: Chart of Beams (Month 48)
- D14.4: Update of ISOL Physics and Instrumentation (Month 48)

Work package number	15	S	tart Date	or Starti	ng Event	1				
Work package title	JRA7 –	RA7 – TecHIBA (Technologies for High Intensity Beams and Applications)								
Participant number	5	1	2	3	9	15	16			
Short name of participant	CNRS	GANIL	INFN	CERN	UNI- WARSAW	CEA	GIP ARRONAX			
Person-months/participant:	24	18	24	4	12	12	12			

Objectives

This proposal is a natural evolution of the ECOS-Network Activity within ENSAR, based on a large initiative called ECOS endorsed by NuPECC. This initiative accessed the capability offered today in Europe of stable-ion beam facilities and their high-intensity upgrades to cope with the needs of scientists to fully exploit unique physics cases in nuclear structure, reactions, astrophysics and applications. Within ENSAR2, a number of the foreseen TAs will be delivering stable-ion beams. The TecHIBA-JRA proposal joins efforts among the large European scientific community in order to provide support to these TAs both in fundamental research and activities related to accelerators and applications. The TecHIBA-JRA will ensure a breakthrough in all aspects related to the production and use of high-intensity heavy-ion beams. It is also of full benefit to future projects of high-intensity stable-ion beams such as at GANIL, Huelva and GSI. The TecHIBA-JRA consists of 6 tasks presented below.

Description of work

Task 1: Improvement of Superconducting Accelerating Cavities – ISACA (CNRS)

Contributing institutes: CEA

The aim of ISACA is to study and build an innovative set-up to improve, quality-wise and safety-wise, the surface polishing of superconducting cavities. The current surface treatments typically used are either a buffered chemical polishing or an electro-polishing in a concentrated acid mixture containing highly concentrated hydrofluoric acid which is extremely delicate and expensive. Mechanical polishing techniques have now been used for decades achieving unsurpassed surface quality with a surface roughness below a few nanometres. Metallographic techniques allow preparing the surface with reduced crystallographic damage. Combining and transferring this knowledge and adapting the techniques to the needs of the superconducting-RF community would be a major step. The real challenge would be to achieve defect-free, non-polluted mirror-like surfaces on complex, closed geometries. Moreover, the development of this process combined with advanced surface studies and RF testing should allow to better understand the effect of surface structure on a superconducting material subjected to an intense radio frequency (RF) wave.

Task 2: Radio-Isotopes for Therapy and Medical Imaging – RITMI (CERN, ILL)

Contributing Institutes: GANIL, UNIWARSAW, GIP ARRONAX, CNRS

RITMI focuses on new production technologies for medical radioisotopes that cannot be produced with conventional methods at medical cyclotrons. The ENSAR2 facilities provide unique technologies, such as intense alpha and light-ion beams, high-energy proton beams, high neutron flux, and efficient mass

separation methods. RITMI will demonstrate how these technologies can be applied to provide radioisotopes that are in high demand for preclinical and clinical research, namely alpha emitters and "matched pairs" of Sc isotopes.

Subtask 2.1: Dedicated collection chamber to improve ¹⁴⁹Tb, ²¹¹At and ²²⁵Ac supply from ISOLDE

Spallation production at ISOLDE gives access to promising alpha emitters, but at present the activities of alpha emitters are seriously constrained by the Swiss authorisation limit of the ISOLDE hall. Full use of the ISOLDE capability requires a dedicated collection chamber certified as local "class A" area. We propose to develop a collection chamber for higher activities of alpha emitters and other radionuclides that are presently facing administrative limitations. It will also constitute a base for similar chambers of other RIB facilities. <u>Subtask 2.2: Improved</u>²¹¹At production</sup>

²¹¹At production is usually performed batch-wise by irradiating solid Bi targets with alpha beams and extracting by dry distillation. An alternative method is based on irradiation of liquid Bi with continuous online extraction of ²¹¹At collected on cold catchers. This method has the potential for upscaling to higher activities thanks to the convective cooling of the liquid metal target. When irradiated with ^{6,7}Li beams a molten Bi target gives also access to ²¹¹Rn that may serve as longer-lived generator for remote ²¹¹At supply.

Subtask 2.3: Matched pair of scandium isotopes for Theranostics (therapeutic-diagnostic)

For certain applications ⁴³Sc can be a viable alternative to the emerging PET isotope ⁴⁴Sc. It has a similar half-life, a shorter positron range and less disturbing high-energy gamma rays. Production via ⁴³Ca(p,n) requires rare and expensive enriched targets. We propose alternative production by ⁴⁰Ca(α ,n) reaction on cheap natural Ca targets. The therapeutic match ⁴⁷Sc can be produced from Ti targets but the resulting product has limited radionuclide purity. Alternatively, we propose to explore the routes ⁴⁶Ca(n, γ)⁴⁷Ca or ⁴⁸Ca(γ ,n)⁴⁷Ca which lead to the generator isotope ⁴⁷Ca from which the daughter ⁴⁷Sc can be separated.

Task 3: NEW Detection Opportunities for Magnetic Spectrometers – NEWDOMS (INFN) Contributing institutes: CNRS, IFIN-HH, Univ. Valencia

In recent years, large-acceptance and high-resolution magnetic spectrometers have been installed in leading European laboratories for nuclear physics, with a major impact in several branches of nuclear structure and reaction mechanisms. Important upgrading of the existing facilities is foreseen, especially in view of emerging detection technologies and the availability of stable intense beams. The improvement of the exclusive measurement capability is one of the main directions that should be considered with higher priority in this field. NEWDOMS proposes to investigate the use of new scintillator materials to detect neutrons and gamma-rays in coincidence with charged particles measured by spectrometers to be adapted to the scientific opportunities offered by the European laboratories. This will be performed in close collaboration with PASPAG JRA, which is investigating use of phoswich scintillators for gamma and charged particle detection. The possibility of manufacturing plastic scintillators with efficient neutron/gamma pulse-shape discrimination (PSD) has been recently demonstrated by a system of a PVT polymer matrix over-loaded with a PPO scintillating dye. First characterisation results show that PSD in plastic scintillators can be of similar quality to standard commercial liquid scintillators. Another recent result is the implementation of a compact PSD electronic for liquid scintillators based on fast-stretcher generating highly performing signals for PSD and timing purposes. These two seminal technologies open the door to a massive use of plastic scintillators in applications where neutrons and gamma-rays have to be detected and identified. The purpose of NEWDOMS is to develop a prototype of a PVT+PPO scintillator, interface it with the fast stretcher and install it in coincidence with a magnetic spectrometer.

Task4: Identification of Low-Energy Radioactive Ions – ILERI (CEA)

Contributing institutes: GANIL, CSIC, CNRS, UNIWARSAW, MTA Atomki, Univ. Uppsala, USE

Fusion-evaporation are paramount reactions to produce exotic nuclei in the neutron-deficient side of the stability valley, from the N=Z nuclei up to the superheavy elements. But those nuclei are produced at very low recoil energy, and many reaction channels may be open. It is then very complex to unambiguously identify those nuclei. One possibility is to measure their decay properties, either atomic (X rays, electrons) or nuclear ones (proton, alpha, electron or gamma emission). In this activity, we propose to focus on the use of silicon detectors to detect and measure the decay particles. The first task aims at the design of a detection set-up for the atomic signature through X-ray detection, while the second one aims at identification of the nuclear decays, notably through an analysis of signal shapes.

Task 5: Generic Electronics Systems – GES (CEA)

Contributing institutes: GANIL, CNRS

Modern semiconductor detectors used in nuclear-physics experiments are increasingly more segmented, so

ENSAR2

that they require massively multi-channel readout electronics. Readout solutions based on ASIC are very attractive as they are compact, have highly reduced power consumption and are cost effective. The design of generic ASICs suitable for several experiments has been demonstrated by MUST2 and presently the success of the GET project (a project funded by French National Research Agency, on electronics) for gaseous detectors overcomes the large initial investment required of ASIC development. This task, performed within the skilled team which has designed the MATE and AGET chips, aims at the design of a multi-channel very front-end ASIC optimised for silicon detectors, including the preamplifier and shaper stages with configurable parameters, and with a dynamic-range capability of 14-15 bits to be split on two 12 bits sub-ranges. It will be compatible with standard ADC or the existing AGET chip. As with the GET development this development will be deployed also for gaseous and scintillator devices.

Task 6: TecHIBA coordination – TecHIBA-COOR (CNRS)

Contributing institutes: GANIL, INFN, JYU, GSI, IFJ PAN, UNIWARSAW, UHU

Coordination of the new JRA activities and continuation of some of the activities within the ECOS network that has been launched within ENSAR.

Deliverables

- D15.1: Development of a polishing technique for complex geometries and start of polishing tests on new device (Month 48)
- D15.2: Design reports of collection chamber and molten Bi-target prototype. Publication on Sc production (Month 48)
- D15.3: Report on experimental results of the tests of the plastic-scintillator prototype (Month 48)
- D15.4: Report on the technique for identification of low-energy radioactive ions and on the obtained results (Month 48)
- D15.5: Final design report on the Generic Electronic System (Month 48)

Work package number	16	Start I	Start Date or Starting Event			1			
Work package title	TA1 – GA	TA1 – GANIL-SPIRAL2							
Participant number	1								
Short name of participant	GANIL								
Person-months per participant:	0								

Description of the infrastructure

Name of the infrastructure: Grand Accélérateur National d'Ions Lourds

Location of the infrastructure: Caen, FRANCE

Web site address: http://www.ganil-spiral2.eu/

<u>Annual operating costs:</u> 8,000,000 €(without manpower), 22,300,000 €(including manpower)

<u>Description of the infrastructure:</u> GANIL/SPIRAL2 is one of the major nuclear-physics facilities in the world with SPIRAL2 selected on the ESFRI list. The accelerator complex delivers:

- High-intensity light- and heavy-ion beams, ranging from protons up to ²³⁸U, including a unique-in-Europe pallet of rare stable-isotope beams like ³⁶S, ⁴⁸Ca, ⁵⁰Ti, ⁶⁴Ni and ⁷⁰Zn, in the energy range between a few keV to 95 MeV/u.
- Wide range of high-intensity exotic beams produced either in flight with the LISE and S3 (from 2016) fragment separators or with the ISOL method at the SPIRAL 1 facility.

• Up to four different beams for users simultaneously.

The infrastructure consists of the following parts:

- Two injector cyclotrons right after two ECR ion sources, which can be operated in parallel.
- The **IRRSUD** beam line which allows to use low-energy beams from any of these injectors in a dedicated experimental area.
- **CSS1**: separated-sector cyclotron number 1 (delivers beams in the experimental area labelled SME in the energy range 5-15 MeV/u).
- **CSS2**: separated-sector cyclotron number 2, which is fed by CSS1, to reach the maximum beam acceleration (E = 30-100 MeV/u) and delivery to any experimental area.
- **SPIRAL 1**: Low-energy radioactive beams (30 keV) are available for decay spectroscopy and fundamental symmetries research at the **LIRAT** facility. These radioactive beams can also be injected into the **CIME** cyclotron and accelerated in the energy domain 2-25 MeV/u. This facility is unique in Europe.
- **SPIRAL 2 Phase 1** (to be operational from 2015): SC LINAC accelerating beams from protons to heavy-ions with A/Q=3 in the energy range from 0.75 MeV/u to 20 MeV/u (up to 33 MeV for protons, up 14.5 MeV/u for heavy ions). The LINAC will deliver beams with the highest intensities in the world for this energy range (up to 5 mA for deuterons and up to 1 mA for heavy-ions).

In the GANIL experimental halls, a diverse array of experimental infrastructure is fully available to all users with technical support provided by local physicists, engineers, and technicians. In particular, GANIL runs two large magnetic spectrometers:

- **VAMOS** is a large-acceptance spectrometer and is used for various types of experiments: direct and deep-inelastic reactions for new spectroscopy studies of exotic nuclei, fusion-evaporation reactions, etc. The focal-plane detection system will undergo a significant upgrade in the coming years.
- The LISE III spectrometer, which separates projectile fragments from an enormous flux of incident unreacted beam, focuses and unambiguously identifies these fragments using several types of detectors. LISE is also used for Atomic Physics experiments.
- Two new experimental halls with corresponding instrumentation are currently under construction at SPIRAL 2 Phase 1: Neutrons For Science (NFS) facility and Super Separator Spectrometer (S3) that will be operational in 2015 and 2016, respectively. These new experimental areas will open completely new opportunities in the study of nuclei far from stability, neutron science and applications.
- Other detectors on the GANIL research site are designed and exploited for investigations on exotic nuclei and highly excited nuclei:
- The **EXOGAM** device is a large solid angle, high-efficiency germanium gamma array, well adapted to low-spin spectroscopy.
- **MUST2/TIARA:** modular set-ups consisting of solid-state detector telescopes dedicated to the study of direct reactions induced by radioactive beams on light particles.

- ACTAR TPC: an active target and time projection chamber is presently under construction at GANIL with funds awarded via an ERC starting grant (2013). This detector will be essential for experimental studies of nuclear structure and rare-decay modes. It is expected to be available in 2016/17.
- The period covered by HORIZON2020 will see the first campaign with the AGATA γ -ray tracking array at GANIL, starting in 2015. The AGATA campaigns are already scheduled in 2015 and 2016. GANIL has requested to extend the AGATA campaigns at GANIL into 2017 and 2018. The combination of AGATA with the VAMOS spectrometer and other auxiliary detectors (plungers, a high-energy γ -ray spectrometer PARIS, a neutron-wall NEDA and others) will, together, provide **a world unique facility** for in-beam nuclear spectroscopy studies.

GANIL experimental areas offer to the users a variety of equipment for the detection of particles and γ rays: **INDRA and FAZIA (by 2016/2017)** 4π multi-detectors for charged particles, the **Chateau de crystal** scintillator array for γ rays, and the **Neutron wall**. In addition, three beam lines with dedicated equipment are now available for **Atomic and Condensed-Matter Physics**, at low energy (around 1 MeV/u), at medium energy (after CSS1) and at high energy (95 MeV/u). A dedicated beam line is devoted to **industrial beam applications**, and to **biological research**. The activity on this line has been increased considerably over the last few years, with the creation of a new laboratory dedicated to radiobiology on the GANIL campus (LARIA) and with a special effort to attract new industrial partners. In total (including low-and medium-energy beams), between 50 and 60% of GANIL beam time is allocated to interdisciplinary and applied research to tackle major societal challenges including cancer therapy, medical radioisotopes and safe/clean carbon-less energy.

The laboratory has access to the major computer centres of the CNRS (CC IN2P3 in Lyon) and the CEA. It is also in an active academic environment with a large campus dedicated to Sciences across the street: Université de Caen, ENSICAEN and other engineering schools, IUT (University Technology Institute).

<u>Services currently offered by the infrastructure:</u> All stable and rare isotope beams and all experimental areas at GANIL/SPIRAL2 are open to external users. Each area has both a technical and a scientific coordinator, who act as liaisons with the outside users. They provide assistance to the users with regards to setting up and performing the experiment.

GANIL presently provides around 5000 hours of beam time per year. This corresponds to 40-50 experiments on average. From 2016, SPIRAL2 will provide an additional 2500-3000 hours approximately of beam time per year for users. Around 700 scientists come regularly to the facility, with about 300 physicists from the EU (non-national) and associated countries. International users contribute actively to funding and construction of all major experimental devices and new halls of GANIL/SPIRAL2 with an overall budget exceeding $2 M \in$

The average number of scientific publications related to GANIL experiments is around 130 per year.

Description of work

Modality of access under this proposal:

GANIL/SPIRAL2 fully meets the requirements for open access to the facility for the international community. All proposed experiments are evaluated and prioritised as a function of their scientific merit, by an International Programme Advisory Committee (PAC). Once an experiment has been recommended by the PAC and approved for scheduling by the directorate of GANIL, the beam coordinator contacts the spokesperson(s) to define a possible schedule. The final beam schedule is finalised around 3 months before the experiment. The duration of a user's stay can range between a few days for the short solid-state physics experiments to several weeks for long nuclear physics experiments or campaigns of experiments. The users have to follow a specific procedure for any experiment, after it has been included in the GANIL/SPIRAL2 beam schedule. The spokespersons receive several documents which will be used as a basis to define more precisely the conditions of the experiment: beam optics, beam quality, detection systems, list of targets, expected data-acquisition support, specific needs (cryogenics needs, use of explosive gases...) and the corresponding safety, security and radioprotection requirements. Allocation of beam time implies that the users group will benefit from all the laboratory infrastructures and equipment during its stay. The unit cost is determined taking into account consumables, energy and maintenance costs necessary to provide heavy-ion beams during one hour. The output of the experiments are the experimental data stored on disks that the research teams take back to their home laboratories for analysis. Deliverables include PhD theses, published articles in major international journals and talks/seminars in workshops/meetings/international conferences.

Support offered under this proposal:

- Scientific and technical assistance is routinely provided to GANIL/SPIRAL2 users, in the experimental halls where scientific and technical coordinators take part in the set-up of the experiments including the electronics and associated data-acquisition systems. The beam is tuned to the user's experimental setup by beam operators and liaison scientists. The facilities user support provides access to the computers and networks, to data-storage devices, to workshops, to electronics laboratories, etc.
- The GANIL/SPIRAL2 Users Board specifically ensures that user teams receive maximal support; it oversees the adequacy of the physics equipment for experimental programmes.
- GANIL/SPIRAL2 users can also benefit from the local logistical infrastructure: a guest house, cafeteria, library and a general store for materials, components, and supplies.
- GANIL/SPIRAL2 covers from its own budget all additional expenses not covered by the unit cost (that means more than 90% of the full cost) of all fundamental research experiments performed at the facility.

Outreach to new users:

- Information about GANIL/SPIRAL2 facilities (technical and scientific information, calls for proposals, European support) is available online: <u>pro.ganil-spiral2.eu/users-guide/</u> and widely announced via extended mailing lists. Within Integrating Activities (under FP6, FP7 and HORIZON2020), the priority for the financial and logistic support is given to young scientists, PhD students and postdoctoral fellows.
- All workshops and conferences organised by GANIL/SPIRAL2 are also widely advertised by email distribution, and information posted on the GANIL/SPIRAL2 website.
- For industrial applications, outreach is achieved via an active participation in the RADECS association that gathers companies and beam providers, and also through participation in related conferences.
- The number of users will increase with the new facility SPIRAL2 Phase 1 by about 200, as it will provide an additional 2500-3000 hours of beam time per year to current and new users. All GANIL/SPIRAL2 users are registered which allows for an easy monitoring of their number on a year-by-year basis.

Review procedure under this proposal:

When a group of physicists submit a written proposal to conduct an experiment at GANIL/SPIRAL2, the proposal is directed to the Nuclear Physics or Interdisciplinary Research Programme Advisory Committees (PAC consisting of 12 members and iPAC, respectively). For information on submitting proposals and procedure for evaluation and granting access see "Review procedures for Transnational Access to experimental infrastructures" in Section 3.2.

Deliverables

D16.1 – 1 st periodic report on Transnational Activities to GANIL/SPIRAL2 (month 18)
D16.2 – 2 nd periodic report on Transnational Activities to GANIL/SPIRAL2 (month 36)
D16.3 – 3 rd periodic report on Transnational Activities to GANIL/SPIRAL2 (month 48)

Work package number	17Start Date or Starting Event1									
Work package title	TA2 - LN	TA2 - LNL-LNS								
Participant number	2									
Short name of participant	INFN									
Person-months per participant:	1296									

Description of the infrastructure

Name of the infrastructure : LNL-LNS of INFN

Location (town, country) of the infrastructure: "Laboratori Nazionali di Legnaro" (LNL, at Legnaro, Padua) and "Laboratori Nazionali del Sud" (LNS at Catania) are both property of Istituto Nazionale di Fisica Nucleare (INFN) and are devoted to Fundamental and Applied Nuclear Physics.

The research activities in the two laboratories are strictly coordinated and complementary, due to the different beams and experimental apparatuses offered to the users.

Web site address: http://www.lnl.infn.it, http://www.lns.infn.it

Annual operating costs: 5,756,896.56 €

Description of the infrastructure:

Accelerator Facilities

The LNL and LNS laboratories have different accelerators providing light- and heavy-ion beams up to 80 MeV/u (**NSDBF** = Nuclear Structure and Dynamics Based Facilities + **AIPF** = Applied and Interdisciplinary Physics Facilities). In particular, the accelerators in use are:

- the **PIAVE/ALPI** accelerator complex at LNL, equipped with an **ECR** source and the superconducting RFQ injector PIAVE, delivering ion beams with A>90 up to approximately 15 MeV/u;
- the **Tandem/ALPI** accelerator complex at LNL, hosting the 16 MV XTU-Tandem accelerator (for beams with A<90) coupled to the ALPI superconducting Linac delivering heavy-ion beams with energies up to 10 MeV/u;
- the **Superconducting Cyclotron** at LNS providing a wide variety of heavy-ion beams with energies up to 80 MeV/u;

• the **15 MV SMP Tandem** accelerator at LNS providing heavy-ion beams with energies of a few MeV/u.

The **FRIBs** (in **F**light **R**adioactive **I**on **B**eams) facility at LNS produces light- and heavy-ion RIBs at intermediate energy by using the In-Flight technique.

During the period of the offered Transnational Access the ISOL-type SPES facility for radioactive beams will be installed and commissioned at LNL and the first low-energy rare beams will be available for the experimentalists. The building that will host the driver is presently under construction.

Both Laboratories host accelerator-based facilities devoted to applied, interdisciplinary and biomedical physics (AIPF) centred on:

- the **SIRAD** facility dedicated to bulk damage and Single-Event Effects studies in semiconductor detectors and associated electronics
- thanks to the presence of two exit ports, the **SPES driver** (a cyclotron accelerating protons up to 70 MeV energy, 700 mA intensity) will be also available for research studies on the production of new radioisotopes for medicine and neutrons for applied physics (e.g., radiation-damage studies)
- the **CATANA** facility at LNS where, besides the proton-therapy, biomedical physics experiments using proton and carbon beams from the cyclotron are performed.

The associated research instrumentation

The two laboratories LNL and LNS have several detection equipment installed at dedicated beam lines (see web pages). A brief description is given only for those which, due to the fact that they are either new or recently upgraded, have a major impact in increasing the number of users.

- The new 4π GALILEO spectrometer at LNL is an advanced device in the field of nuclear-structure studies through gamma-ray spectroscopy. GALILEO will be easily integrated with different ancillary detectors such as light charged-particle detectors (EUCLIDES, TRACE), heavy-fragment detectors (DANTE, RFD), neutron detectors (NW, NEDA), plunger devices, etc.
- The large acceptance magnetic spectrometer PRISMA at LNL for the study of grazing reactions is being upgraded with the installation of a second arm to perform kinematic coincidence measurements
- The EXOTIC beam line at LNL for the production of light RIBs ⁷Be, ⁸B, ¹⁷F and ¹⁵O beams are available in the energy range of a few MeV/u with intensities between 10³ and 10⁵ pps
- For the study of nuclear structure at finite temperature, the **GARFIELD** + **RCo** (Ring Counter) array at LNL and the MEDEA + SOLE array at LNS are used.
- The **RIPEN** multi-detector system for neutron spectroscopy at LNL is now available for coupling with different charged-particle detectors for reaction mechanism studies.
- The MAGNEX + EDEN (a time-of-flight neutron array) facility at LNS represents a unique instrument worldwide opening a very wide range of possibilities in the field of nuclear physics.
- The CHIMERA array at LNS has been upgraded to be used with **new** fragmentation beams of the **FRIBS** separator. In addition, new measurements will be performed together with the **FARCOS** detector (Femtoscope ARray for COrrelations and Spectroscopy).
- The first block of the **FAZIA** array for charged-ion identification is now in the commissioning phase at LNS. An experimental campaign with four blocks is foreseen during 2014-2015.
- Among the main instrumentation devoted to applied and interdisciplinary research there is:
- the new detector **STARTRACK** for nano-dosimetry studies
- the LANDIS equipment for non-destructive in situ analysis of archaeological samples.

Services currently offered by the infrastructure:

Outside users receive support by the local teams and have access to well-equipped laboratories and services with quality expertise. The main services offered to users are the following: 1) **Detector Laboratory** at LNL, for testing and repairing large-volume HPGe detectors; 2) **Target laboratories** at LNL and LNS; 3) **Experimental Hall services** at LNS and LNL providing technical assistance to users; 4) **Computer centres and Data-Acquisition Services** at LNL and LNS; 5) **Cellular and molecular biology laboratories** at LNL and LNS; 6) **Superconductivity laboratory** at LNL.

An indicator of the global quality of the research performed at LNL and LNS, which well represents the exciting scientific environment offered to users, is the number and high quality of the peer-reviewed published papers (around 200 per year). The complete list of publications is available in the Annual Reports (<u>www.lnl.infn.it/~annrep/index.htm</u>, <u>www.lns.infn.it/index.php?option=com_docman&Itemid=164</u>). Among the scientific highlights we can mention:

- for nuclear structure and reactions: Lifetime measurements in neutron-rich 63,65 Co isotopes using the AGATA demonstrator (*Phys. Rev. C 88, 044326 –2013*); The RGB and AGB star nucleosynthesis in light of the recent O-17(p, alpha)N-14 and O-18(p, alpha)N-15 reaction-rate determinations (*Astrophysical Journal 764, 128 2013*); Non-statistical decay and α -correlations in the 12 C+ 12 C fusion–evaporation reaction at 95 MeV (*J. Phys. G: Nucl. Part. Phys. 41 075108-2014*); Study of the rainbow-like pattern in the elastic scattering of 16 O on 27 Al at Elab. = 100 MeV (*J. Phys. G: Nucl. Part. Phys. 40 105101- 2013*)
- for interdisciplinary research: Track structure of light ions: experiments and simulations (*New J. Phys.* 14 093010 -2012); Conversion from dose-to-graphite to dose-to-water in an 80 MeV/A carbon ion beam (*Physics in medicine and biology 58 (2013)5363)*

The broad international interest to conduct research (nuclear and interdisciplinary physics and related applications) at the LNL-LNS research infrastructure and use its services is testified by the number of users per year (approximately 1200). Among them, about 40% are foreigner. In addition, contacts and fellowship programmes currently exist with Russia, India, China and developing African countries.

The expertise of LNL-LNS finds application in several fields such as the hadron-therapy (CATANA facility), the safeguard of Cultural Heritage masterpieces (LANDIS laboratory – patent nr. 9807435 and nr. 2885370), the development of advanced composite materials (patent nr. EP 0826434 (A1), and patent nr. RM2007A000522), the development of new techniques for the fabrication of resonant cavities, and the making of maps of the natural radioactivity of the territory (agreement with the Toscana and Veneto regions). Moreover, **both laboratories have irradiation facilities and offer beam time to industries**.

Description of work:

Modality of access under this proposal:

All the above mentioned facilities (accelerators and/or experimental set-ups) are open for access. For information on submitting proposals and procedure for evaluation and granting access see "Review procedures for Transnational Access to experimental infrastructures" in Section 3.2.

Support offered under this proposal:

A number of main services with internal support are offered, including: 1) engineering project service and mechanical machine shops; 2) vacuum laboratories; 3) cryogenics and superconductivity laboratory; 4) laboratory for sputtering and composite materials; 5) laboratory for treatment of materials; 6) Nuclear Analytical Laboratory and 7) Micro and Nano-dosimetry Test laboratory.

Important logistics support includes: 1) General store for goods and components; 2) Canteen and cafeteria service for LNL employees and users; 3) Guest-house for guests and users; 4) Library and documentation service.

Outreach to new users:

Calls for proposal at LNL-LNS are advertised on the web pages (http://www.lnl.infn.it, http://www.lns.infn.it) and distributed through an e-mail list including PhD students and post-doctoral fellows. In addition, the minutes of the meeting of the Laboratory user groups (every 6-12 months) are distributed to inform the community on practical questions such as the time schedules related to work (maintenance, upgrade or new implementation) at the installation.

Review procedure under this proposal:

Scientific proposals requiring access to both laboratories undergo a peer review evaluation based on scientific merit and carried out by the local PACs, instituted by INFN, whose composition is available on the lab web sites. The final decisions about the selection of projects which can benefit of TA funds is left to a unique User Selection Panel. See also "Review procedures for Transnational Access to experimental infrastructures" in Section 3.2.

This proposal version was submitted by Muhsin Harakeh on 02/09/2014 15:51:56 CET. Issued by the Participant Portal Submission Service.

Deliverables

- D17.1: 1st periodic report on Transnational Activities to INFN-LNL-LNS (month 18)
- D17.2: 2nd periodic report on Transnational Activities to INFN-LNL-LNS (month 36)
- D17.3: 3rd periodic report on Transnational Activities to INFN-LNL-LNS (month 48)

Work package number	18Start Date or Starting Event1								
Work package title	TA3 – ISO	TA3 – ISOLDE							
Participant number	3								
Short name of participant	CERN								
Person-months per participant:	0								

Description of the infrastructure

Name of the infrastructure: ISOLDE

Location (town, country) of the infrastructure: European Organisation for Nuclear Research (CERN), Geneva, Switzerland

Web site address: www.cern.ch/isolde

Annual operating costs: 7,820,000 €

Description of the infrastructure:

ISOLDE is the radioactive beam facility at CERN. The 1.4 GeV proton beam with average intensity of 2 μ A from the PS-Booster accelerator impinges on thick targets producing a large variety of radioactive isotopes. The high proton energy and the accumulated target and ion-source knowledge allow for the extraction and separation of about **1000 different isotopes of more than 70 elements; this number of isotopes available for users is by far the highest at any ISOL-facility worldwide.**

The facility provides low energy 30-60 keV and post-accelerated radioactive beams. The energy of the latter will increase with a new superconducting linac to 4.3 MeV/u in 2015 and later to 10 MeV/u in 2017 within the HIE-ISOLDE upgrade programme. This linac will build on the success of REX-ISOLDE and be able to accelerate nuclei of various masses, lifetimes and production rates. The new energy regime will allow a new class of experiments to be performed, thus increasing the physics reach of the installation even further. Future plans include the coupling to HIE-ISOLDE of the test storage ring, TSR, from MPIK Heidelberg, making ISOLDE the only ISOL-type facility worldwide coupled to a storage ring. The TSR will further open the physics domains of research at ISOLDE.

The ISOLDE Facility consists of the following parts:

-Two target and ion source units. There are 20 different types of targets including neutron converter that are combined with three types of ion sources to chemically select ions of the different elements. When no chemical selection is possible lasers are used for selectivity.

- Two mass separators with resolving power of 2000 and 6000 unit of mass, used for isobaric separation.

- A radiofrequency cooler and buncher, ISCOOL, to bunch the ion beam, used especially for laser-based experiments.

-Three beam lines, which can simultaneously deliver radioactive beams: the central beam line connects to the main experimental devices through many different branches, the other two can deliver simultaneously beams differing 15 % in mass from the central one.

As part of the HIE-ISOLDE project a design study to improve further the purity and beam quality is presently on-going, which will attract new users.

Present experiments mainly deal with nuclear structure questions, explored via measurements of ground state properties (mass, radii, moments) and decay studies or Coulomb excitation and transfer reaction studies. Part of the programme is devoted to nuclear astrophysics and fundamental physics. Close to 20% of the beam time is given to solid state physics and life sciences with broad societal benefits.

The Associated Research Instrumentation:

Appropriate experimental and laboratory infrastructure is provided for external users, including electronics, radiation detectors, multi-parameter data acquisition systems, laser installations, chemistry and radioactive laboratories.

The ISOLDE hall connects the central beam line through different switchyards with more than a dozen beam lines. Shielded collection points and laboratories for the handling of radioactive samples are also available.

Two beam lines for post-accelerated beams will be operational in 2015. The presently existing fixed experimental setups are listed below:

- **MINIBALL** is a highly efficient germanium array placed after the post-accelerator for Coulomb excitation and transfer studies together with a Si-Array called **T-REX**. In 2015 an electron conversion spectrometer, SPEDE, will be added for spectroscopy studies on actinides.
- A versatile scattering chamber is available behind the post-accelerator for reaction studies.
- The Collinear laser spectroscopy (**COLLAPS**) and resonance ionisation laser spectroscopy (**CRIS**) setups are used to determine ground-state and isomer charge radii, spin and magnetic and quadrupole moments. In addition COLLAPS can be used for beta-detected NMR while CRIS for decay studies on isomeric pure samples.
- The **ISOLTRAP** setup with its Penning traps and **MR-TOF** spectrometer is devoted to high-precision mass measurements.
- Low-temperature dilution refrigerator for nuclear orientation (NICOLE).
- Total Absorption Spectrometer (TAS) for beta decay studies.
- New fixed setup dedicated to decay studies (IDS).
- UHV experimental chambers for surface and interface studies (ASPIC).
- Several angular-correlation spectrometers for perturbed angular-correlation studies, online and offline emission-channelling apparatus and a photoluminescence system for solid-state physics.
- A new line for studies with polarised beams (VITO) applied to material science and biology. The line will accommodate UHV experimental chambers for surface and interface studies (ASPIC).

Due to the increasing number of ISOLDE users and experiments **a new class C laboratory will become operational in August 2014.** It will host an extended laboratory for condensed-matter and bio-physics with a separate chemistry laboratory, as well as 3 enlarged laser laboratories, a mechanical workshop, and a new detector laboratory.

Services currently offered by the infrastructure:

- The 700 different nuclei produced at ISOLDE in quantities high enough for spectroscopic studies are available for the users. Approved experiments (see below) have access to all common installations at ISOLDE. The ISOLDE physics and technical groups provide advice and assistance to the users with regards to setting up and performing the experiment.
- All ISOLDE users have access to the standard CERN services, including computing, library 24h, magazine store, electronics pool, restaurants, housing service, etc.
- ISOLDE presently provides about 3500 hours of beam time per year for about 50 experiments realised with the leading and participation of more than 400 external users.

An overview of the outcome of the scientific programme at ISOLDE can be found through the publication lists on the web (<u>www.cern.ch/isolde/publications</u>) with an average of 80-100 publications per year. *To illustrate the quality of research one should mention the recent publications in Nature:*

- The first determination of the ionisation potential of astatine (Nature Communications 4 (2013)1835)
- The mass measurement of calcium-54, providing evidence for a new neutron shell closure N=32 and being a test-ground for ab-initio calculations in this middle mass region (F. Wienholtz et al, Nature 498 (2013) 346)
- The study of pear shape (octupole deformation) in radon-220 and radium-224, with impact on nuclear models and searches for the permanent electric dipole moment in atoms (P.L. Gaffney et al, Nature 497 (2013) 199)

Description of work

Modality of access under this proposal:

ISOLDE fully meets the requirements for open access to the facility for the international community.

- ISOLDE users are registered at CERN's Users' Office as associates and have full access to the services offered by this international research centre. To be given access to the experimental hall they must pass a safety course and obtain a personal dosimeter.
- The access to the radioactive beams is given according to the operational schedule whereas other infrastructures of the ISOLDE facility are continuously available for all users. The work is normally done on-site during 1-15 days depending on the project, typically accompanied by further measurements and/or data analysis performed in the users' home institutes.

• The beam scheduling of approved experiments is done to maximise the overall facility efficiency, scientific output and quality. The ISOLDE physics coordinator schedules approved experiments according to the users' request and technical constraints.

Support offered under this proposal:

- More than 95% of ISOLDE users are external, and the support offered to external users will also be provided to users covered by this proposal.
- New users are invited to participate in regular training courses on machine operation to run their experiments efficiently and responsibly. A support office(r) is available to ISOLDE users for administrative and organisational problems. General assistance and information is provided as well by the CERN's Users Office and on the official CERN website.
- All new users are fully integrated into the scientific environment via seminars, lectures, etc. and access to libraries and computing facilities.
- Both internal and external transport services for material exist. The so-called "team accounts" are provided to assist users in managing their finances at CERN.
- The ISOLDE physics group and the technical teams comprised of some of the world-leading technical experts in radioactivity handling, high-temperature target technologies, ion sources, and radioactive beam production.
- Due to the increasing number of users we will have to provide a larger support within the proposal. This will be achieved through the presence of the transnational access project coordinator who also acts as administrative liaison through extended secretarial services.

Outreach of new users:

- Information for new users is published through the web page (<u>http://www.cern.ch/isolde</u>), where calls for TA support are also announced. E-mail lists of experiment spokespersons and of all users are employed as well to ensure efficient communication.
- Yearly user workshops are held where new experimental possibilities are presented. The ISOLDE facility and the possibilities it provides for new users are presented frequently at international meetings.
- Community funding of transnational access will help new users to establish their own scientific programmes at ISOLDE. The funding is crucial to give to young researchers access to international scientific environment at an early stage of their career.

Review procedure under this proposal:

Proposed experiments requesting access to ISOLDE beams are evaluated scientifically by the ISOLDE and nTOF Committee, INTC, with scientific members from outside CERN. The INTC committee is advised on the feasibility of the experiments by the Technical Advisory Committee. For information on submitting proposals and procedure for evaluation and granting access see "Review procedures for Transnational Access to experimental infrastructures" in Section 3.2.

The procedure is also described online: <u>www.cern.ch/isolde/financial-support</u>

Deliverables

- D18.1: 1st periodic report on Transnational Activities to ISOLDE (month 18)
- D18.2: 2nd periodic report on Transnational Activities to ISOLDE (month 36)
- D18.3: 3rd periodic report on Transnational Activities to ISOLDE (month 48)

Work package number	19	Start 1	Date or Sta	ent	1					
Work package title	TA4 - JYF	TA4 - JYFL								
Participant number	4									
Short name of participant	JYU									
Person-months per participant:	5200									

Description of the infrastructure

<u>Name of the infrastructure :</u> Accelerator Laboratory, Department of Physics, University of Jyväskylä (JYFL) <u>Location (town, country) of the infrastructure:</u> Jyväskylä, Finland

Web site address: http://www.jyu.fi/accelerator

Annual operating costs : 2,920,000 €

Description of the infrastructure

Accelerator facilities:

- A K=130 MeV heavy-ion cyclotron with two ECR ion sources and a multi-cusp ion source delivers one of the largest varieties of stable-ion beams (from p to Xe) suitable for modern nuclear-physics research and applications. Its annual operation time has been close to 7000 hours during the last years. Laboratory has got the funding for the construction of a third ECR ion source in 2014-2017. It will increase the intensity and energy range of the beams delivered by K130.
- A new 800 m² extension of the JYFL target hall has been equipped with an additional new K=30 MeV light-ion cyclotron, which enables long difficult experiments and development work at both cyclotrons. Beam time for applications will be doubled.
- A Pelletron accelerator (1.7 MV) is attached to the JYFL target hall offering users to perform ion-beam tests. No supported access is offered for this facility.

Associated research instrumentation:

One third of the K=130 cyclotron beam time is dedicated to **tagging studies of exotic nuclei at the proton drip line and of super-heavy elements**. The **RITU gas-filled recoil separator** with detector arrays at the target area (JUROGAM Ge-detector array) and the focal plane (GREAT spectrometer) is the most efficient system in the world for such studies. Optionally, **a new SAGE spectrometer** composed of a JUROGAM II array of Ge clover detectors and a novel in-beam electron spectrometer will be available at the RITU target. A new vacuum recoil-separator will enable detailed studies of nuclei close to the N=Z line in 2015.

A large amount of beam time is used for comprehensive studies of nuclear ground state and exotic decay modes at the **IGISOL ion-guide facility**. It delivers various species of cooled and bunched radioactive ion beams to beam lines equipped with ion traps for accurate nuclear-mass measurements, detector systems for exotic decay modes and laser-spectroscopy systems for hyperfine-structure studies. A new laser-ion-source will be commissioned in 2014 to generate new low-energy radioactive species. Radioactive beams from IGISOL are also used for applications, such as studies of atomistic transport processes in nanoscale solids.

There is a designated beam line, equipped with a **RADiation Effects Facility (RADEF)**, for studies of single-event effects (SEE) in electronics. The RADEF facility is also available for various radiation hardness tests of materials, sensors and detectors with light ions and heavy-ion beam cocktails delivered by the K=130 cyclotron.

Two beam lines are available for **nuclear-reaction studies and test experiments**. One of them is equipped with a scattering chamber of 1.5 meters in diameter.

The Pelletron accelerator is equipped with beam lines for the modification and characterisation of materials and MeV ion-beam lithography.

Scientific environment:

The JYFL Accelerator Laboratory is attached to the Department of Physics of the University of Jyväskylä. Services of all the laboratories at the Department, including the new Nanoscience Centre (http://www.jyu.fi/nsc/en/) are available to all users. The Accelerator Laboratory also has close contacts with the experts of experimental and theoretical high-energy and materials physics at the Department of Physics.

Services currently offered by the infrastructure:

All the accelerators and associated instrumentation are available for the users. In addition, JYFL has wellequipped mechanical and electronics workshops ready for fast deliveries. The requested beams are delivered by the JYFL staff. Each experiment proposed by the users has a local liaison and is typically carried out in collaboration with one of the six in-house research teams.

The international exchange programmes have led to a significant transfer of foreign users (around 200 foreign visitors annually) and equipment (value of $10 \text{ M} \oplus$ to JYFL.

Among the recent **highlights** obtained by the users:

- RITU:
 - Shell-Structure and Pairing Interaction in Superheavy Nuclei: Rotational Properties of the Z=104 Nucleus ²⁵⁶Rf: Phys. Rev. Lett. 109 (2012) 012501
 - Spectroscopy of proton-rich ⁶⁶Se up to $J = 6^+$: Isospin-breaking effect in the A = 66 isobaric triplet: Phys. Rev. C 88 (2013) 041308(R)
 - Blurring the Boundaries: Decays of Multiparticle Isomers at the Proton Drip Line, Phys. Rev. Lett. 112 (2014) 092501
- <u>IGISOL:</u>
 - Precision mass measurements beyond ¹³²Sn: Anomalous behaviour of odd-even staggering of binding energies: Phys. Rev. Lett. 109 (2012) 032501
 - Reactor decay heat in ²³⁹Pu: Solving the gamma discrepancy in the 4-3000 s cooling period: Phys. Rev. Lett. 105 (2010) 201501
- <u>Applications:</u>
 - Depth profiling of Al₂O₃ + TiO₂ nano-laminates by means of a time-of-flight energy spectrometer: Nucl. Instrum. Meth. B 269 (2011) 3021
 - Ultra-high resolution mass separator Application to detection of nuclear weapons tests; Applied Radiation and Isotopes 68 (2010) 450

Since 2005, the JYFL Accelerator Laboratory with the RADEF facility is recognised by the European Space Agency (**ESA**) as an official **radiation test facility** for space electronics. Among the RADEF users there are more than 30 international companies.

As a university laboratory, the JYFL Accelerator Laboratory provides a unique environment for graduate students and young scientists for active participation in experiments as well as in the design and construction of instrumentation.

There is a strong national support for the research activities at JYFL: the JYFL Accelerator Laboratory was awarded by the Academy of Finland a status of a **Finnish Centre of Excellence (CoE)** in Nuclear and Accelerator-Based Physics for 2012-2017. It also has a special task given by the Ministry of Education as a centre of expertise in radiation and ion-beam applications in general.

Description of work

Modality of access under this proposal:

Beam times of typically one week are allocated for the user groups based on the proposals approved by the Programme Advisory Committee. Users are encouraged to contact local scientists at JYFL already when preparing the scientific proposal to discuss the available equipment and beams as well as feasibility of the proposed experiment and its scheduling. The users' experiments can employ the JYFL research instrumentation (see above), their own instrumentation or combinations of the two. The user group is responsible for the analysis of the collected data and has its proprietary right. Deliverables are typically scientific publications.

Support offered under this proposal:

In preparing and running the experiment one of the local research teams offers all the scientific, technical and logistic support needed to perform a successful experiment. Help is offered in setting up the instrumentation, running the data-acquisition systems and analysis of the data. The accelerator team is responsible for delivering of the ion beams and stable running conditions through the entire experiment. Theory support is also available by the strong nuclear physics theory team of JYFL. Accommodation for the users is organised by the JYFL staff on request.

Outreach to new users:

JYFL are published in **JYFL** Accelerator News biannually, which is posted to nuclear physicists all over the world and published at http://www.jyu.fi/accelerator/anews.

Access is also advertised via NuPECC Nuclear Physics News.

An announcement of the Annual Users Meeting is published well in advance.

Results and achievements are also published in **JYFL Annual Report** posted to nuclear physicists all over the world and published at https://www.jyu.fi/fysiikka/en/info/ann_reports/

For the industrial applications, JYFL Accelerator Laboratory is a partner in the RADECS association. Thanks to the EU access support, the JYFL Accelerator Laboratory is today one of the leading stable-ion beam facilities in nuclear physics in Europe. Possible EU support in the future will further guarantee the high number of European users. Today, practically all the outside users of JYFL are foreign users. Due to the new developments and improved collaboration with the new EU countries, the number of new international users is expected to increase from the present annual share of 40%.

<u>Review procedure under this proposal:</u> Proposals for the experiments (projects) are evaluated by the Programme Advisory Committee comprised of 6 international scientists. The criterion of new users is taken into account in awarding the financial support. For information on submitting proposals and procedure for evaluation and granting access see "Review procedures for Transnational Access to experimental infrastructures" in Section 3.2.

Deliverables

- D19.1 1st periodic report on Transnational Activities to JYFL (month 18)
- D19.2 2nd periodic report on Transnational Activities to JYFL (month 36)
- D19.3 3rd periodic report on Transnational Activities to JYFL (month 48)

Work package number	20	Start Date or Starting Event					1		
Work package title	TA5 – AL	TA5 – ALTO							
Participant number	5								
Short name of participant	CNRS								
Person-months per participant:	321								

Description of the infrastructure

<u>Name of the infrastructure :</u> ALTO (Accélérateur Linéaire et Tandem à Orsay) <u>Location (town, country) of the infrastructure:</u> Orsay, France <u>Web site address: https://ipnwww.in2p3.fr/Installation-ALTO</u> <u>Annual operating costs :</u> 1,551,229 €

<u>Description of the infrastructure:</u> The ALTO facility consists of two accelerators in the same area. A Tandem accelerator dedicated to stable (ions and cluster) beam physics and a linear electron accelerator dedicated to the production of radioactive beams. This gives a **unique opportunity to have in the same place cluster beams for interdisciplinary physics and stable and radioactive beams for astrophysics and nuclear physics.**

Tandem Accelerator:

The Orsay Tandem Van de Graaff accelerator is of the MP type. Its nominal voltage is 15 MV and it is usually operated up to 14.6 MV. **Stable ion beams ranging from protons to gold** can be delivered. **Cluster beams and micro-droplets** are also routinely delivered, but at lower voltage (10 MV). The ion sources of the Tandem accelerator have been recently improved in order to deliver **5 times more** beam intensity. **Intense cluster beams** (C_{60} and gold droplets) and **rare ion beams** (^{14}C , ^{48}Ca ...) are now available. **e-LINAC:**

The e-LINAC accelerator is an electron accelerator (50 MeV 10 μ A) used as a driver to induce fission in a thick heated uranium-carbide target. The number of fissions reached in the target is 10¹¹ fissions per second. Separated beams of neutron-rich nuclei are available for studies in nuclear structure, decay heat in reactors and solid-state physics.

The Associated research instrumentation

Six beam lines are available for experiments for stable beams. One beam line is devoted to industrial irradiation and two others to cluster physics which are equipped with dedicated setups for irradiation and new generation of detection apparatus. One separator and two spectrometers are available for nuclear-physics experiments as well as state-of-the-art Ge multi-detector arrays. LICORNE, a new neutron source producing intense, kinematically focused, mono-energetic beams of neutrons with energies between 0.5 and 4 MeV, is also available for the users.

<u>Services currently offered by the infrastructure:</u> All the above-mentioned experimental setups are open for access. Other services are offered by the

ENSAR2

infrastructure such as a detector laboratory, a target laboratory, an experimental hall service, a computer centre and data-acquisition service, a radioprotection and security service and a laser laboratory. The ALTO facility has a long tradition to work with different research communities such as: atomic physics, solid-state physics, accelerator physics, nuclear physics, particle physics, nanotechnology, interaction of ion with matter, and biology with around 250 external users (150 international).

Description of work

Modality of access under this proposal:

To apply for access to the accelerator and experimental facilities, a written project proposal has to be submitted. The call for proposals at ALTO is advertised on the web pages (http://ipnwww.in2p3.fr). An additional application form has to be submitted by the users interested in the EC support. Preliminary contacts with the manager of the facility of interest must be established in advance in order to ascertain the feasibility of the experiment and/or obtain information about the characteristics and the use of the facility. To comply with the scientific scheduling and safety rules, preliminary contacts must be made with the Technical Division and with the Scientific Coordinator of the facility. Local research groups are in charge of the abovementioned experimental facilities and the users are independent in all the activities allowed by safety rules. See also "Review procedures for Transnational Access to experimental infrastructures" in Section 3.2.

Support offered under this proposal: A number of main services are offered, including :

1) Engineering project service and mechanical machine shops, 2) vacuum laboratories; 3) cryogenics and superconductivity laboratory; 4) target laboratory 5) detector laboratory 6) accelerator division. Important logistics support includes: 1) Canteen and cafeteria service for IPN employees and ALTO users; 2) Rooms for guests and users 4) Library and documentation service. These supports are routinely used by the 250 external users at ALTO every year.

Outreach to new users:

Since 2010 and the first consideration of ALTO as a TA, the number of transnational users has increased by a factor 2 and is still increasing. The call for proposals at ALTO is advertised on the web pages (http://ipnwww.in2p3.fr). In addition, there is an e-mail list which is rather complete as it includes also PhD students and post-doctoral fellows and is distributed to the users. Furthermore, the minutes of the meeting of the Laboratory user groups (every 6-12 months) are distributed to inform the community on practical questions such as the time schedules related to work (maintenance, upgrade or new implementation) at the installation. In addition, surveys are made when decisions have to be taken involving the time scheduling of beam time or developing of new beams.

Review procedure under this proposal:

To apply for access to the accelerator and experimental facilities, a written project proposal has to be submitted. The proposals are reviewed by an international Programme Advisory Committee (PAC). The PAC presently has 11 members (10 external), with 7 of them coming from universities or research institutes outside France. For information on submitting proposals and procedure for evaluation and granting access see "Review procedures for Transnational Access to experimental infrastructures" in Section 3.2.

Deliverables

- D20.1: 1st periodic report on Transnational Activities to ALTO (month 18)
- D20.2: 2nd periodic report on Transnational Activities to ALTO (month 36) D20.3: 3rd periodic report on Transnational Activities to ALTO (month 48)

Work package number	21	Start l	Date or St	arting Eve	ent	1				
Work package title	TA6 – GS	Ι								
Participant number	6									
Short name of participant	GSI	GSI								
Person-months per participant:	1500									

Description of the infrastructure

<u>Name of the infrastructure</u>: GSI Helmholtzzentrum für Schwerionenforschung GmbH <u>Location (town, country) of the infrastructure</u>: Planckstr. 1, 64291 Darmstadt, Germany

Web site address: www.gsi.de

<u>Annual operating costs:</u> UNILAC operating cost: 12,843,000 €(2011), 10,844,000 €(2012)

Description of the infrastructure:

GSI is operating a large accelerator complex consisting of the linear accelerator UNILAC, the heavy-ion synchrotron SIS and the experimental storage-cooler ring ESR. With the UNILAC, ions from p to U can be accelerated up to 11 A.MeV, at SIS up to 2 A.GeV and in ESR stable or radioactive ion beams can be stored and cooled at energies up to 0,56 A.GeV (for U).

As a new facility which will come into operation in 2015, the storage ring CRYRING will offer cooled beams in the energy range between 10 A.keV and 4 A.MeV. CRYRING will be equipped with a 1.44 Tm beam line to the ESR and will open a new window for atomic and nuclear-physics experiments with highly charged and radioactive heavy ions at GSI. The CRYRING is equipped with an ion source and an injection system which can be operated independently of the main accelerators of GSI.

GSI, together with national and international partner institutions, has started the construction of a new large accelerator and research complex – the Facility for Antiproton and Ion research (FAIR), which was on the first and subsequent ESFRI list. Following an upgrade in intensity the GSI accelerators UNILAC and SIS18 will serve as injectors. The substantial upgrade works necessary to enable the two accelerators to deliver the high intensities needed at FAIR will have serious impact on the amount of beam time which can be offered to the GSI users. For this reason, no beam time was offered to the users in 2013 and starting from end 2014 the SIS18 accelerator (and the ESR) will not be available for two years. For these reasons the present proposal is focused on access to the UNILAC experimental facilities, the CRYRING and the infrastructures of GSI, i.e. the research laboratories and the experimental sites for integration and testing of detectors built for the FAIR experiments. Access to SIS18 and ESR will be possible again around the end of this funding period and will be supported – if possible - within this project.

Various equipment and experimental setups for broad fields of ENSAR2-related physics are available, in particular nuclear-structure and astrophysics, but also atomic, bio- and plasma physics and material science:

Equipment dedicated to nuclear structure and nuclear astrophysics research:

- The velocity filters SHIP and the gas-filled separator TASCA for the separation and detection of superheavy elements.
- SHIPTRAP, a Penning trap behind SHIP for nuclear-structure and atomic-physics studies on (heavy) nuclei/atoms.
- Laser and decay spectroscopy setups and chemistry apparatus for nuclear, atomic physics and chemistry studies of (super-)heavy elements.

New opportunities for nuclear-structure and astrophysics studies in the next 4 years

- The development of a 28 GHz ECR ion source providing intense ion beams for, e.g., the heavy-element programme at the UNILAC will be completed;
- The low-energy storage ring CRYRING for highly charged heavy-ion beams in the energy range between 10 A.keV 4 A.MeV will come in operation.

Equipment/Projects dedicated to other/multidisciplinary research:

- High-power-density beam bunches and various equipment for plasma-physics research
- The Kilojoule/Petawatt-Laser PHELIX, which started operation in 2008 and will be fully available allowing combined ion- and laser-beam experiments in plasma physics;
- Experimental stations and a cell-biology laboratory for research into the radio-biological effects of ion beams;
- Experimental stations and various instrumentations for applications of high- and low-energy heavy-ion beams in materials research and modification (e.g., a heavy-ion microprobe, a diamond anvil cell for irradiating samples under high pressure, diagnostic tools like raster tunnel and raster scanning

microscopy, etc.).

- New opportunities for other/multidisciplinary studies in the next 4 years
- Storage ring for highly charged ions CRYRING as a facility for atomic-physics research;
- Access to the GSI detector and target laboratories with amongst others a lithography station for electrode structuring of diamond detectors, an ageing test stand of gaseous detectors and the clean rooms for detector mounting.

Services currently offered by the infrastructure:

In 2012 about 1,300 scientists from over 150 institutes in more than 30 countries made use of the accelerator facilities at GSI – about 260 scientists were coming from GSI, 540 from German universities and national research centres and 500 from foreign countries, of which half were originating from European institutions and/or universities. Prominent research highlights obtained by the scientific users comprise: a) Identification of the first candidates for Z fingerprinting of the Meitnerium-decay by means of characteristic K-X ray detection. There is clearly potential for direct determination of the atomic number of the descendants of super-heavy elements. b) For the first time a measurement of nuclear reactions with radioactive beams with high statistical accuracies in a storage ring environment have been performed by studying the elastic scattering of radioactive ⁵⁶Ni off protons. c) The anti-analogue of the Giant Dipole Resonance (AGDR) was successfully used to study neutron skins of rare isotopes. d) Sixty new neutron-rich isotopes in the region 60 $\leq Z \leq 78$ have been identified with the fragment separator. One of the main experimental achievements has been the installation of the AGATA detector at GSI and the experimental campaigns in 2012 and 2014 which was strongly supported by the past FP7 ENSAR activity.

The scientific results are published in peer-reviewed journals and in the GSI Annual Report (http://repository.gsi.de/collection/ScientificReports?ln=en). In 2013, about 380 reviewed articles resulted from research and development activities at GSI.

Under the past FP7 ENSAR activity, 24 user groups with 150 users visited the facility so far spending on the average 7.2 days at the facility. About 15 articles were published by the user groups; many more publications are expected when the analyses of all experiments are completed.

Description of work

Modality of access under this proposal:

Being a user facility, GSI is open to all national and international user groups.

To apply for access to the accelerator and experimental facilities, a written project proposal has to be submitted to the international General G-PAC comprising 12 members (all external), with more than half of them coming from non-national universities/institutes. For information on submitting proposals and procedure for evaluation and granting access see "Review procedures for Transnational Access to experimental infrastructures" in Section 3.2. For further information on the proposal procedure and the respective committees see https://www.gsi.de/de/work/user/beam_time/applying_for_beamtime.htm.

Access is being offered in hours of beam time. The costs calculations have been done on the basis of historical data for unit costs in 2011 and 2012, since there was no beam time in 2013 caused by preparatory work for FAIR. As usual approximately 2% of the actual operating costs are charged as unit costs. Operation costs for the CRYRING are not available at the moment.

It was estimated that 15 user groups with a total of 120 users will participate in the experimental campaigns at GSI in the framework of ENSAR2.

Support offered under this proposal:

For any research group all experimental facilities including electronics, computing, etc. are provided free of charge. Moreover, a GSI contact person is assigned to each experimental project that gives and/or organises the scientific, technical and logistical support to set-up and perform the experiment.

- Beyond free access to the experimental facilities the services and support provided by GSI include:
- office space and access to the GSI computing facilities;
- training courses and briefings on the general safety regulations at GSI and on the specific regulations at the experimental facilities;
- access to the GSI detector and target laboratories, as well as access to a maintained workshop for experimentalists and assistance from the GSI general mechanical shops;
- a Guest Office providing logistic support with regard to accommodation, travel and payments;
- on-site guest house with 28 bed/office rooms, partly equipped with terminals for connection to the GSI computing facilities and to international data networks;
- guest house with 9 fully-furnished apartments for long-term visitors.

ENSAR2

Specific services offered under this Transnational Access Programme are a web-based submission of applications for experiment proposals, financial support under the EC access programme and, after allocation of experiment time and access funding, web-based application for scheduling, for registration as access user, etc.

Outreach to new users:

The information about the EC funding possibilities for access to GSI is made available to the research community via a dedicated GSI webpage (see for example the present ENSAR access activity http://www.gsi.de/user/funding/ensar.htm), but also via targeted actions, e.g., on the occasion of workshops at and outside GSI. Following the practice under the past contracts, there will be one call for proposals every year. These calls will be announced in the GSI Kurier, through a mailing list of GSI users and via the GSI webpage. The required application forms can be downloaded from the ENSAR2 web page.

In the past ENSAR programme, 24 users projects with more than 150 users have been supported under the ENSAR Transnational Access programme, many of which could not have afforded the travel and subsistence costs.

Review procedure under this proposal:

User groups applying for funding under the EC Access Activity submit a separate application to the TA managing director, if possible in parallel with their experiment proposal. See also "Review procedures for Transnational Access to experimental infrastructures" in Section 3.2.

Deliverables

- D21.1: 1st periodic report on Transnational Activities to GSI (month 18)
- D21.2: 2nd periodic report on Transnational Activities to GSI (month 36)
- D21.3: 3rd periodic report on Transnational Activities to GSI (month 48)

Work package number	22	Start l	Date or Sta	ent	1				
Work package title	TA7 - KV	TA7 – KVI-CART							
Participant number	7								
Short name of participant	RUG								
Person-months per participant	395								

Description of the infrastructure

Name of the infrastructure : KVI-CART (formerly known as KVI), AGOR facility

Location (town, country) of the infrastructure: Groningen, the Netherlands

Web site address: http://www.rug.nl/kvi-cart

<u>Annual operating costs</u>: 5,722,500 € of which for the AGOR infrastructure and associated instrumentation: $1,467,000 \in$

Description of the infrastructure:

Accelerator facility

The laboratory KVI-CART is funded by Groningen University as a Centre for Advanced Radiation Technology since 2014. The central facility of the KVI-CART is **AGOR**, a superconducting K=600 MeV cyclotron equipped with three external ion sources:

- a cusp source for the production of intense beams of protons, deuterons and alpha particles,
- two ECR ion sources for the production of light and heavy ions: an AECR type source for high charge states and a Supernanogan for beams from gasses.

AGOR is capable of accelerating protons and deuterons up to 190 and 180 MeV, respectively. Alpha particles and all other ions with a q/A=1/2, where q is the charge of the ion with mass A, can be accelerated up to 90 MeV/u. Heavier nuclei can be accelerated to an energy of $600(q/A)^2$ MeV/u. Minimum energy of the primary beam is approximately 6 MeV/u. The recently developed setup for irradiations in air with heavy-ion beams up to xenon with primary energy of 30 MeV/u is unique in Europe.

Associated research instrumentation

Two multipurpose beam-lines with associated equipment are available at the AGOR facility:

• **Experimental setup in air.** This flexible set-up is used for many different types of experiments such as radiobiology experiments with high-energy protons, α -particles and ¹²C, radiation hardness tests with

simulated solar spectrum, as well as detector tests with very low intensity beams. Recently the set-up has been expanded with equipment to facilitate heavy-ion experiments. Due to the modular nature of the set-up, many different types of experiments can be accommodated, including end-stages in vacuum provided by the user. The first irradiations with a cocktail of heavy ions, ranging from neon to xenon, with an energy of 30 MeV/u, were conducted successfully in April 2014. Based on the experiences with these irradiations and user feedback the facility will be further improved and expanded.

• An experimental setup in vacuum for heavy ions (Ne – Pb) with energies in the range 10 – 40 MeV/u is currently under construction and is expected to be operational by the end of 2014. The main component of this set-up is the former BIBER irradiation chamber from HMI, Berlin. The large vacuum chamber contains a 4D, translation and rotation, movable platform as well as many different types of vacuum throughputs.

In addition a large magnetic fragment separator is available, which is operated by staff from the physics department.

• The TRIµP-facility (**Trapped Radioactive Ions: µicro-laboratory for fundamental Physics**) consists of a production target and a **dual-mode magnetic separator.** Radioactive atoms or ions can be produced through reactions of the primary stable ions that have been accelerated with AGOR. User-provided end stages can be placed after the separator to study the radioactive species of interest. When planning to use this separator, users should contact the fundamental-interactions group of the University of Groningen physics department.

Further, ancillary equipment like two large Germanium Clover detectors is available. Local scientists and engineers can provide information to visitors about equipment available to meet their needs.

Services currently offered by the infrastructure:

The two irradiation setups described above are offered to external users. Our staff will help with the design of experimental equipment to be used at this multipurpose beam-line. They also have a broad experience in solving wide-ranging technical problems which will help in running the experiments smoothly and efficiently.

For experiments with the magnetic fragment separator, support for the design of experimental setups will have to be arranged with the fundamental-interactions group of the University of Groningen physics department. KVI-CART will provide technical support to install user end stations.

In addition to this technical support the external users will be offered the following services:

- Well-equipped and very modern mechanical and electronics workshops which can handle and help solving any problems that can arise during the set-up or running of the experiments.
- Internet access and computer expertise, e.g., for solving communication issues between experimental equipment.
- Access to KVI-CART and university libraries and free access to journals via internet.

The equipment described combined with the beams offered by the superconducting cyclotron AGOR form an infrastructure that can be used by a large variety of users. This multiformity is illustrated by the many different areas for which the users of past European support have used their beam time:

- *Tests of optical glues for the PANDA electromagnetic calorimeter*, Nucl. Instrum. And Meth. In Phys. Res. A722(2013)82 (<u>http://www.sciencedirect.com/science/article/pii/S0168900213004786</u>)
- *Vector analyzing powers of the deuteron-proton elastic scattering and breakup at 100 MeV*, Eur. Phys. J. A **49** (2013) 36 (http://link.springer.com/article/10.1140/epja/i2013-13036-5)
- *Precise determination of the unperturbed* ⁸*B neutrino spectrum,* Phys. Rev. Lett. **108** (2012) 162502 (http://dx.doi.org/10.1103/PhysRevLett.108.162502)
- Volume dependent expression of in and out-of-field effects in the proton irradiated rat lung, Int. Journal of Radiation Oncology, Biology, Physics **81**(2011) 8620 (<u>http://www.redjournal.org/article/S0360-3016%2811%2900479-2/abstract</u>)
- Solar proton event damage in space-borne Ge detectors, Nucl. Instr. Meth. A610(2009)354 (<u>http://www.sciencedirect.com/science/article/pii/S0168900209011206</u>)

Highlights of the ENSAR-supported experiments

In the domain of nuclear astrophysics, experiment P20, β -delayed α -decay study of ¹⁶N using the implantation method, managed to lower the statistical uncertainty in the branching ratio for α -decay significantly, down to 2%. This will improve the understanding of oxygen production in stars as well as stellar evolution in general. Experiment S58, Study of electric dipole strength below the particle threshold in (p,p' γ) experiments, has allowed a detailed study of the structure of Pygmy Dipole Resonance states in ¹⁴⁰Ce,

relevant for the understanding of nuclear structure as well as for nucleosynthesis in explosive stellar-burning phases. A precise determination of cross sections for d-p and d-d systems was obtained in experiment F18 "Dynamics of three- and four-nucleon systems studied in the elastic scattering and breakup reactions". Crucial information needed for the development of the PANDA experiment at FAIR was obtained through radiation hardness tests performed in experiment T29, "Radiation hardness of Avalanche Photodiodes", radiation damage and defect studies in PWO crystals, and hadron response of inorganic scintillating fibres. In the field of proton beam radiation therapy, experiment T30, "Experiments for real time in-vivo dosimetry for ion therapy", investigated the production of prompt gamma rays on the main elements constituting human tissue and the imaging of these gamma rays using a Compton camera. It also led to the proposition of a novel particle-range assessment technique based on prompt gamma-ray timing measurements.

The widespread interest from users from other countries is demonstrated by the fact that the beam time promised for TA in four years under FP7 was delivered in the first three years of the contract. Some further requests of high scientific quality could be accommodated via other financing mechanisms. An on-going call for proposals will provide additional beam time, above the initial 800 hours, to some of these experiments.

In 2012, we had 48 international users, 12 national users (outside of KVI) and 15 local users. Of the international users, about 12 were involved in more than one experiment.

In 2013, we had 33 international users, 10 national users and 12 local users. Of the international users, about 8 were involved in more than one experiment.

Description of work

Modality of access under this proposal

Users are completely free and independent in formulating their scientific objectives. See also "Review procedures for Transnational Access to experimental infrastructures" in Section 3.2.

A liaison physicist from the KVI-CART scientific staff, who is well acquainted with the facility and the technical specifications, will be assigned to external groups to help with preparing proposals, getting equipment ready and arranging for technical help when needed.

Support offered under this proposal

As a rule, users from outside the KVI-CART will get the necessary help, scientific and technical, in using the equipment of the facility. For each user group, a contact person is assigned. In many cases the experiments are performed in collaboration with KVI-CART staff members who will then also act as contact between the outside users and the KVI-CART technical staff.

User groups will get access to various resources of the facility, such as experimental equipment, computing facilities, technical assistance, office space, etc. (see also above).

KVI and its visitors can make good use of the extensive facilities of the University of Groningen and the high-tech know-how present in the Zernike Science park at a walking distance from the laboratory.

Accommodation facilities for visiting scientists are available at a short driving distance. The KVI-CART offers ample free parking spaces next to the lab.

Outreach to new users

Calls for proposals will be published at the KVI-CART website and, collectively with the other ENSAR2/TA-institutes, in the NuPECC journal Nuclear Physics News. New users are also made aware of the facility and its capabilities through presence at specialised conferences and workshops. Scientists that have previously used the facility will be alerted by e-mail.

KVI has been an institute with an international orientation since its early days. The number of international scientists using the facility has increased over the years, but made a large jump in the mid-nineties of the previous century, after the installation of the superconducting cyclotron AGOR. The support of KVI from the European Commission as TA-institute under FP4, FP5, FP6 and FP7 together with the number of EC-supported networks and JRA projects have increased the number of international users.

KVI-CART will maintain this international orientation.

Review procedure under this proposal

For information on submitting proposals and procedure for evaluation and granting access see "Review procedures for Transnational Access to experimental infrastructures" in Section 3.2.The KVI PAC members can be found at: <u>http://www.rug.nl/kvi-cart/research/facilities/agor/pac</u>

Deliverables

- D22.1: 1st periodic report on Transnational Activities to KVI (month 18)
- D22.2: 2nd periodic report on Transnational Activities to KVI (month 36)
- D22.3: 3rd periodic report on Transnational Activities to KVI (month 48)

Work package number	23	Start Date or Sta	arting Eve	ent	1			
Work package title	TA8 - NLC	TA8 - NLC (SLCJ Warsaw, CCB Krakow)						
Participant number	8	9						
Short name of participant	IFJ PAN	UNIWARSAW						
Person-months per participant:	264	1272						

Description of the infrastructure

<u>Name of the infrastructure:</u> **Narodowe Laboratorium Cyklotronowe** (National Cyclotron Laboratory – a consortium of Cyclotron Centre Bronowice in Kraków and Heavy Ion Laboratory in Warsaw)

Location of the infrastructure: Kraków and Warsaw, Poland

Web site address: http://www.nlc.edu.pl

Annual operating costs: SLCJ Warsaw: 1,250,000 M€ CCB Kraków 2,500,000 €

Description of the infrastructure:

The National Cyclotron Laboratory (NLC) is a unique cyclotron facility in Poland operating a double site infrastructure: at the Heavy-Ion Laboratory (SLCJ) of the University of Warsaw and at the Cyclotron Centre Bronowice (CCB), the proton-therapy and basic research facility of the Institute of Nuclear Physics Polish Academy of Sciences in Kraków. **NLC is a consortium formed to conduct basic research and applications on 4 cyclotrons:** two at SLCJ (the K=160 MeV isochronous heavy-ion cyclotron and the high-intensity proton-deuteron PET K=16.5 MeV cyclotron), and two at CCB (the K=60 MeV light-ion cyclotron AIC-144 and the new Proteus-235 proton cyclotron). The nuclear-physics research programme is complementary to the programmes of large-scale European RIBs. The investigations carried out in Warsaw and Kraków are also in many aspects complementary - at CCB a high-energy proton beam is available while at SLCJ beams of heavier nuclei from boron to argon can be accelerated.

Main accelerator facilities to be offered for ENSAR2 transnational access by NLC are:

1) Isochronous heavy-ion cyclotron (K=160) at SLCJ Warsaw, equipped with two ECR sources, accelerating beams from He up to Ar (soon up to Xe) up to energy of 10 MeV/u.

2) The IBA Proteus C-235 proton cyclotron at CCB Krakow, where the energy of the proton beam can be varied continuously over the energy range 70-230 MeV, now intensively used for basic nuclear-physics research. In 2015 with its two scanning gantries, ocular beam line, experimental halls and the irradiation unit for radiobiology and space research, this facility will become a major research and hadron-therapy infrastructure in Poland.

The two laboratories CCB IFJ PAN and SLCJ UW have several detection systems installed at dedicated beam lines. The instrumentation is primarily associated with a specified cyclotron, but part of it can be moved and temporarily installed at another site of the NLC for specific experimental campaign.

The main instrumentation at SLCJ Warsaw consists of:

- the HPGe gamma-ray array EAGLE designed as a multi-configuration detector setup equipped with 20 ACS HPGe detectors and, depending on type of measurements performed, coupled to ancillary detectors;
- the multidetector system JANOSIK, consisting of large NaI detector (a 25 cm x 29 cm NaI(Tl) crystal surrounded by an active plastic shield) and NaI multiplicity filter (32 small scintillator detectors) designed for giant dipole resonance (GDR) studies;
- the charged-particle array ICARE, consisting of the 1-m diameter reaction chamber with up to 48 E-ΔE gas and semiconductor telescopes. ICARE is used for the study of properties of isotopes far from stability line produced in heavy-ion reactions;
- the on-line mass separator IGISOL equipped with the ion source of the Ion-Guide type. The detection setup consists of a tape station, an advanced time-delay system (beta, gamma-gamma, Ge, Si(Li), BaF2 detectors) and a mini-orange spectrometer. The system is designed to study short-lived isotopes produced in heavy-ion reactions;
- the universal scattering chamber CUDAC equipped with 32 PIN-diodes (1x1 cm2)

• the experimental setup for irradiation of biological samples and nano-dosimetry studies;

The list of publications with the data obtained at SLCJ using listed above instrumentation is available in the Annual Reports (www.slcj.uw.edu.pl/en/39.html).

The main instrumentation at CCB Krakow consists of:

• Big Instrument for Nuclear Data Analysis (BINA) detection setup, which includes a liquid-target assembly, multi-wire chamber and scintillation hodoscope. BINA will be used for in-beam experimental investigations of the dynamics of few-nucleon systems: systematic studies of three-nucleon force (3NF), Coulomb and relativistic effects, as well as their mutual interplay in the proton-deuteron system;

- High-energy gamma-ray detection system consisting of an array of eight large-volume BaF₂ detectors (HECTOR array), which can be complemented with a few clusters of the PARIS array. It will be used for studies of the structure of high-lying resonance states by inelastic scattering or fusion-evaporation reactions induced by protons;
- KRATTA (Kraków Triple Telescope Array): 35 multi-module telescopes for charged-particle detection;
- a detector testing bench, offering possibility of testing the response functions in the wide proton energy range (70-230 MeV) of various detectors, which are the components of large detection systems being installed in other TA facilities and European infrastructures under construction like FAIR, SPIRAL2, SPES or HIE-ISOLDE.

Scientific highlights:

- Barrier heights distributions were studied for many scattering systems. The results demonstrated the influence of transfer reactions and non-collective excitations on the shapes of the distributions (*E. Piasecki et al., Phys. Rev. C85, 054604 and C85, 054608*).
- Spontaneous chiral symmetry breaking was observed in ^{126,128}Cs nuclei as a presence of specific gamma selection rules, following from the picosecond life-time measurements (*E. Grodner et al., Phys. Rev. Lett.* 97, 172501, *E. Grodner et al., Phys. Lett.* B703, 46).
- Research on Targeted Alpha Therapy is performed using ²¹¹At radioisotope produced with the internal α beam of K=160 heavy-ion cyclotron (*M. Lyczko et al., Nucl. Med. Rev. 15B, 1, and E. Leszczuk et al., submitted to Journal of Nanoparticles Research*).

<u>Services currently offered by the infrastructure:</u> All experimental areas at CCB Krakow and SLCJ Warsaw are open to external users and have technical and scientific coordinators, who are the liaison with these outside users. At present, the total number of users of both facilities is of about 110/year. The coordinators provide assistance in their respective domains of competence, to the groups for the setting up of the experiment and eventually to insert the ancillary detectors brought by these groups into the existing equipment.

SLCJ has at its disposal: mechanical and electronics workshops, target laboratory, detector laboratory, library, two conference rooms, hostel for experimental teams (9 rooms), 15 scientists and 38 technicians ready to help an external user. CCB Krakow offers guesthouse rooms, library and a conference room. CCB has at its disposal mechanical and electronics workshops. In addition 7 scientists and 6 technicians can help the external users.

Both centres, SLCJ and CCB, have international programme advisory committees; for names of PAC members see http://www.slcj.uw.edu.pl and <u>http://experimentsccb.ifj.edu.pl/?static=5</u>, respectively. See also "Review procedures for Transnational Access to experimental infrastructures" in Section 3.2.

SLCJ Warsaw provides for TA access in the areas of nuclear physics, biology, nano-dosimetry and medical applications, including isotope production.

Since CCB Krakow is also a medical facility, where proton therapy of tumours with the two gantries will begin at the end of 2015, the nuclear-physics experiments will have to be conducted during the time free of patients' treatment. This will be mainly at nights and during the weekends. Altogether NCL provides for TA 1360 hours of beam time within 4 years duration of the ENSAR2 project.

Description of work

Modality of access under this proposal:

Call for proposals of experiments is announced twice a year in SLCJ and once a year at CCB on the web pages and distributed via mailing lists. For information on submitting proposals and procedure for evaluation and granting access see "Review procedures for Transnational Access to experimental infrastructures" in Section 3.2.

Support offered under this proposal:

Technical assistance of all kinds is provided by the SLCJ and CCB technical staff. Mechanical and electronic workshops are available for the users. Both might help in manufacturing and setting up equipment for use in experiments. A target laboratory can produce targets and a detector laboratory will help with handling/repairing detectors. The beam is tuned to the user's target, after discussion with beam engineers to define the experimentalist's goals.

Apart from the scientific and technical support, both the CCB and SLCJ users can also benefit from the local logistic infrastructure: guest house, cafeteria, library, general store for materials, components, and supplies. <u>Outreach to new users:</u>

Information about NLC facilities (technical and scientific information, calls for proposals, European

support) is available online: http://www.ifj.edu.pl and http://www.slcj.uw.edu.pl/en/. All workshops and conferences organised by IFJ PAN and HIL Warsaw are also widely advertised by email distribution, and information posted on the website.

Review procedure under this proposal:

For information on submitting proposals and procedure for evaluation and granting access see "Review procedures for Transnational Access to experimental infrastructures" in Section 3.2. Once an experiment has been recommended by the appropriate committee, IAC at CCB and PAC at SLCJ, and approved for scheduling by the director of the respective facility, the user liaison contacts the project spokesperson to define a possible schedule. Final planning is established around 3 months before the experiment. The users have to follow a specific procedure for any experiment, after it has been included in the beam schedule:

- The spokespersons receive several documents which will be used as a basis to define more precisely the conditions of the experiment: beam optics, detection systems, targets, etc.
- Each member of the working team must provide a medical certificate stating that he/she is allowed to . work with ionising radiations;
- Each participant of the experiment needs a personal dosimeter in order to have access to the • experimental areas;
- The output of the experiments is the data while the deliverables are the published articles and talks/seminars in workshops/meetings/international conferences.

Deliverables

- D23.1 1st periodic report on Transnational Activities to NLC (month 18)
- $D23.2 2^{nd}$ periodic report on Transnational Activities to NLC (month 36)
- $D23.3 3^{rd}$ periodic report on Transnational Activities to NLC (month 48)

Work package number	24	Start Date or Starting Event 1					
Work package title	TA9 - IFIN	A9 - IFIN-HH / ELI-NP					
Participant number	10						
Short name of participant	IFIN-HH						
Person-months per participant:	360						

Provision of access to the following infrastructure(s):

ELI-NP high-power lasers and gamma beam and Tandem Accelerator Complex of IFIN-HH

Description of the infrastructure

Name of the infrastructure: ELI-NP and Tandem Accelerator Complex @IFIN-HH

Location (town, country) of the infrastructure: Bucharest-Magurele, Romania

Web site address: www.ifin.ro, www.eli-np.ro

Annual operating costs : TANDEM complex: 1,600,000 € (without manpower), 2,000,000 € (including manpower); ELI-NP: expected ~30,000,000 €

Description of the infrastructure:

Extreme Light Infrastructure Nuclear Physics (ELI-NP) facility is a European Research Infrastructure Centre primarily dedicated to nuclear science but also to ultra-high intensity lasers, laser-matter interactions, and material science, using laser-driven radiation sources. The ESFRI committee selected this facility on the basis of its uniqueness and complementarity with other big nuclear physics infrastructures in Europe. This multidisciplinary facility will provide new opportunities to study fundamental processes that occur in ultra-intense laser fields during laser-matter interactions. It will also open new dimensions in nuclear research with intense γ beams. The facility will be available for users in 2017.

Two research systems with parameters beyond the state-of-the-art will be exploited, namely a high-power laser system with two amplification arms to deliver every minute 10 PW and intensities on the target in the range of 10^{23} W/cm² and a brilliant γ beam system to deliver 10^{13} photons/s with energies up to 20 MeV. More specifically for the low-energy nuclear physics an important tool is the brilliant γ -ray beam, produced in Compton backscattering of laser light of an accelerated electron beam. One of the most stringent parameters of the γ -beam, determining its high quality, is a very narrow bandwidth, which combined with its high brilliance, results in a high spectral density of $\geq 10^4$ photons/s/eV, about two orders of magnitude higher as compared to existing γ beams. Several dedicated experimental setups are foreseen to be constructed inside the on-going European ELI-NP construction project and will be available for the user community. Presently, the definition of these setups is already at the Technical Design Report (TDR) level and is being done within large international collaborations that will turn into a large user community when the facility will start operating. There will be several representative items for low-energy nuclear physics among this experimental instrumentation, like:

• ELIADE - a high-resolution γ spectrometer; a γ spectrometer with large LaBr₃ detectors; a tape station and a close-geometry spectrometer for high-resolution β -decay studies; a 4π neutron array; a 4π chargedparticle array of segmented DSSSD detectors; a position-sensitive Bragg spectrometer; a time-projection chamber (TPC) for reaction studies, etc.

The IFIN-HH tandem accelerator complex consists of a 9-MV FN Pelletron and two smaller tandem accelerators:

- 1. The 9-MV FN Pelletron Tandem accelerator has been completely upgraded in the last five years. The accelerator can provide beams from hydrogen to gold from the two types of ion sources and can deliver currents up to the range of microamperes. The accelerator has two beam pulsing systems, one in the millisecond range and the other one in the nanosecond range. The accelerator comes with 7 beam-lines, each one with its dedicated experimental setup:
 - The ROSPHERE multi-detection array, used mainly for nuclear structure experiments, consists of 25 high-purity germanium detectors with anti-Compton shields. The setup can accommodate up to 15 LaBr₃:Ce fast scintillators for fast-timing measurements and the plunger reaction chamber also used for timing measurements;
 - The tape station for beta-decay experiments, using three clover detectors with 120% relative detection efficiency and anti-Compton shields and fast lanthanum bromide scintillators;
 - The setup dedicated to nuclear reaction and nuclear astrophysics studies consisting of multi-strip silicon detectors for particle detection with the possibility of radial and longitudinal movement around the target;
 - Low-background measurements setup;
 - A Rutherford backscattering (RBS) and elastic recoil-detection analysis (ERDA) set-up;
 - A dedicated beam-line for accelerator mass spectrometry (AMS) measurements.

All these experimental setups make use of few digital and analogue acquisition systems in various standards (CAMAC, VME, etc.).

2. Two additional low-energy electrostatic accelerators complete the existing facility. A 3-MV HVEE Tandetron accelerator has two ion sources capable of delivering a wide range of negative-ion beams in the range of tens of microamperes and 1-MV HVEE Tandetron accelerator installed in 2012 in IFIN-HH is dedicated for AMS experiments. No supported access is offered for these facilities.

From the total number of experiments in one year at one tandem accelerator (around 60 experiments per year) about 50% of the experiment proposals are from international users.

Services currently offered by the infrastructure:

The entire research infrastructure described above, *e.g.* the ELI-NP facility and the Tandem accelerator complex, is open for external users around the world. The research activities are coordinated in collaboration with our research and development staff. The R&D personnel participate in the experiments, starting from the setting up of the experiments to data analysis and publication of the results. The average beam time per year for each accelerator is around 5000 hours of beam on target.

Modality of access under this proposal:

In 2009, an international PAC has been established for the access to the TANDEM research facilities. For information on submitting proposals and procedure for evaluation and granting access see "Review procedures for Transnational Access to experimental infrastructures" in Section 3.2. The spokesperson for each experimental proposal has to establish the required experimental conditions with the scientific and technical staff in IFIN-HH, few months before the experiment is scheduled. The results of the experiments are usually published and presented at international conferences.

An international Programme Advisory Committee following the same procedure will be established at ELI-NP. Additionally, a representative User Committee will be formed when ELI-NP facility will start regular operation.

Support offered under this proposal:

Local scientific and technical support is provided during the whole progress of the experiment. The external users have access to the entire research infrastructure available at the facilities (detectors, electronics, data-acquisition systems, computer infrastructure) only under the supervision of the responsible personnel in the laboratory. They also have access to the mechanical workshop, electronics and chemistry laboratories and will have full support from the specialised personnel in the laboratories/workshops. The technical assistance is available 24 hours a day and 7 days of week during the normal run of an experiment. Within this proposal selected external users will be supported for travel, accommodation and per diem.

Outreach to new users:

The call for proposals is widely announced to the user community using web pages and large e-mail lists few months before the PAC meeting. The activity at the TANDEM complex and ELI-NP facilities is presented at international conferences and other types of outreach events. All the events, such as conferences and workshops organised by IFIN-HH are widely announced. For ELI-NP, there are plans to organise regular biannual user meetings.

Review procedure under this proposal:

The TANDEM PAC has currently 8 members, 6 of them being external and coming from international facilities. ELI-NP PAC will have a similar structure in terms of representatives. The official PAC language is English. See further "Review procedures for Transnational Access to experimental infrastructures" in Section 3.2.

Deliverables

- D24.1: 1st periodic report on Transnational Activities to IFIN-HH / ELI-NP (month 18)
- D24.2: 2nd periodic report on Transnational Activities to IFIN-HH / ELI-NP (month 36)
- D24.3: 3rd periodic report on Transnational Activities to IFIN-HH / ELI-NP (month 48)

Work package number	25	Start Date or Starting Event				1		
Work package title	TA10 - E0	ГА10 - ЕСТ*						
Participant number	11							
Short name of participant	FBK							
Person-months per participant:	139							

Description of the infrastructure

<u>Name of the infrastructure:</u> European Centre for Theoretical Studies in Nuclear Physics and Related Areas (ECT*)

<u>Legal name of organisation operating the infrastructure</u>: Fondazione Bruno Kessler (FBK)-Trento, Italy <u>Location (town, country) of the infrastructure</u>: Villazzano (Trento), Italy

Web site address: http://www.ectstar.eu

<u>Annual operating costs</u>:1,200,000 €

Description of the infrastructure:

The European Centre for Theoretical Studies in Nuclear Physics and Related Areas (ECT*) in Trento (Italy) offers a unique combination of projects in high-level scientific exchange, dedicated research and advanced training to the international community working in modern Nuclear Physics. The goals of the Centre, as stipulated in its Statute, are: performing in-depth research on topical problems at the forefront of **theoretical nuclear physics**; fostering **interdisciplinary exchange between nuclear physics and neighbouring fields** such as particle physics, astrophysics, condensed-matter physics and the quantal physics of small systems; promoting talented young physicists through training projects and networks of active young researchers; **strengthening interactions between theoretical and experimental research**.

ECT* is unique and the only centre of its kind in Europe. It operates in the context of European Universities and Laboratories. It has been recognised within previous EC Programmes as a "Major Research

Infrastructure". ECT* received EC funding within the FP7 projects HadronPhysics2 (2009-2011), ENSAR - JRA07-THEXO (2010-2014) and as TA facility through HadronPhysics3 (2012-2014). The Centre is operated and sponsored by the Fondazione Bruno Kessler (FBK) in Trento from which it receives about half of its annual budget. Major funding agencies in France, Germany and Italy plus other institutions, from altogether 11 European countries, provide the other half.

The Centre is based in Villazzano (Trento, Italy) in a property called Villa Tambosi. The total user space available is about 2500 m². This includes office space, a lecture hall (80/90 seats) equipped with high-tech multimedia facilities, a conference room (45 seats), three seminar and meeting spaces (15-20 seats each), six computer rooms (about 60 seats), a library and a canteen. The computing facilities of the Centre include arrays of workstations and PCs, and access to High Performance Computing (HPC) through the Interdisciplinary Laboratory for Scientific Computing (LISC) of FBK. It is planned that the LISC research group will become part of ECT* starting from 2015.

The scientific activities of ECT* are carried out under the responsibility of the international Scientific Board and with the supervision of the Director. The acting director is Prof. Wolfram Weise (TU Munich, Germany). The ECT* research group includes at present the Director, seven Postdoctoral Researchers (3 Senior Research Associates, 4 Junior Postdocs) holding positions at the Centre, and several short- and long-term visiting scientists. These researchers are also partly involved in providing expertise to the projects related to the TA. Starting from 2015 the ECT* group is foreseen to be expanded by the addition of five LISC researchers and one postdoctoral position provided by INFN within the framework of TIFPA (the Trento Institute of Fundamental Physics and Applications).

Services currently offered by the infrastructure:

Unique research capabilities and European added value. The importance of ECT* for European research derives from its mission: to create the necessary conditions for excellence and state-of-the-art research by foreign collaborations and bringing together specialists from all over Europe; to offer to European research teams a natural forum of competition and exchange with teams elsewhere in Europe and in the world; to promote coordination of European research efforts preventing isolation of smaller research groups, particularly in the peripheral and less-favoured regions of the Community, strengthening the mobility of European researchers and putting them in a strong worldwide competitive environment.

Specific benefits for users result from the unique opportunities provided by the ECT* International Projects series (workshops, collaboration meetings, training programmes) to transfer and update information on theoretical and experimental research at the frontiers of the field; its excellent computing facilities links to European computing networks; international collaborations of the ECT* research group in Nuclear Physics and related areas; cooperation agreements conducted by ECT* with major research centres abroad, such as RIKEN and the National Astronomical Observatory of Japan, and the Technical University of Munich in Germany; active contacts between ECT* and the Faculty of Science at the University of Trento in nuclear physics and related fields of research (many-body theory, Bose-Einstein condensation, etc.), and the perspectives offered by ECT*'s association with TIFPA, the new Trento Institute for Fundamental Physics and Applications supported by INFN.

Scientific highlights. On average, about 800 users per year participate in the scientific projects of the Centre. Visits to ECT* inspire work leading to a multitude of publications in peer-reviewed high-impact journals. Altogether 39 user-projects (workshops) were successfully conducted in the period 2012-2013 (see the ECT* Annual Reports at www.ectstar.eu). These include the previous TA of HadronPhysics3 and the THEXO activity within ENSAR. About 20 projects are scheduled for 2014 and we foresee similar developments from 2015 onward, with possible further expansions.

The projects submitted to ECT* and approved by its selection panel cover a broad scientific spectrum of nuclear physics at large. About 1/3 of the projects in 2012-2013 had a strong content of nuclear physics topics related to the foreseen ENSAR2 scientific programme. In 2014, the share of projects focused on ENSAR2-related themes has increased to about 40%.

Community interest in the infrastructure. Since its opening in 1993, ECT* has hosted about 14.000 visitors from over 50 different countries. In 2013, the pattern of visitor-days was as follows: of the 860 visitors about 62% came from EC member states, with 44% from France, Germany and Italy, 20% from the USA, 6% from Japan and 12% from the rest of the world.

ECT* is playing a continuously important role in providing a forum for planning and shaping nuclear physics research in Europe. The NuPECC Long Range Plan of 2010 on Perspectives for Nuclear Physics Research in Europe emphasises, in particular, the strong necessity for increased support for ECT* which has been acknowledged by the EC as the theoretical research infrastructure in Europe. The accomplishments of the Centre have been widely recognised within the European Nuclear Physics community. Financial support comes from several national funding agencies and research institutions, presently from France, Germany, Italy - the three biggest supporters – and from Belgium, Czech Republic, Finland, Hungary, The Netherlands,

Poland, Romania, and the UK. An updated MoU has been signed in September 2013, coordinating financial contributions from 2014 onward. The Centre promotes a strategy to increase transnational access for "smaller" EC member communities and associated countries.

The worldwide interest in ECT* programmes is further underlined by recently signed cooperation agreements with Japan and preparations for similar agreements with centres in China and Korea. The international visibility of ECT* also shows up prominently in documents such as the recent Nuclear Physics Assessment and Outlook Report of the US National Research Council.

Description of work

Modality of access under this proposal:

The scientific infrastructure of the Centre provides services for its users throughout most of the year. Once accepted through a peer reviewing procedure, the user is given access to ongoing ECT* projects and to the Centre's computational facilities, library, seminar and discussion rooms. The typical number of participants in each one of the projects is about 40, a size that encourages a strong interaction among the users. The typical duration of a project is a week. In addition, dedicated scientific programmes extending over longer periods are occasionally organised for broad physics user communities. All users of the infrastructure are external. They are all treated equally and enjoy without restrictions all of the Centre's facilities.

Support offered under this proposal:

The scientific and logistic support routinely provided to external users and offered under this proposal comprises office space, computing facilities and assistance by the ECT* staff. Each user of ECT* has a working place. About 150 users can be accommodated at one time for activities of the Centre. ECT* users are connected through a dedicated fast workshop network and through Wi-Fi with LAN speed of several Gigabits per sec. Further computing facilities open to users: 43 DELL Workstations; virtual machines for users and system management hosted by FBK in a data centre; HPC facilities of LISC at FBK. Users also enjoy scientific support from resident researchers with whom they can interact and develop collaborations. Outreach to new users:

As in previous activities under FP7, TA at ECT* under the Horizon 2020 framework will be publicised to research teams throughout Europe through the ECT* web page (www.ectstar.eu). Additional information and calls for proposals are sent directly to the large body of ECT* Associates (ca. 300 scientists worldwide) for further distribution, including members from less favoured countries. The extensive list of ECT* Associates is steadily increasing. Given the history and statistics of TA and other activities at ECT* over the past few years, as well as the foreseen expansion of nuclear physics research facilities in Europe and elsewhere, a further increase of TA users can be expected and will be monitored continuously by ECT* staff. Review procedure under this proposal:

The selection of projects (Workshops and Collaboration Meetings) and users are decided by the ECT* Scientific Board. This internationally composed User Selection Panel has an excellent record of working efficiently and in accordance with top quality requirements. It is planned to pursue this scheme for the TA within ENSAR2. The composition of the Board is listed on the ECT* webpage (<u>http://www.ectstar.eu</u>).

As pointed out on the ECT* web page the actual selection process is as follows. The Scientific Board acting as User Selection Panel has three meetings per year during which it carries out project selection and nomination of project group leaders. Selection criteria are: scientific quality; timely features and forefront subjects; topicality; balance between theoretical and experimental research; link to major experimental programmes; interdisciplinary context; professional status and organisational skills of project leader; balance between nationalities and senior/junior participants. Selected projects, once approved by the Panel, are announced on the web.

Deliverables

The statistics available for the four years 2010-2013 indicate that the number of visitors of ECT* is, on the average, 800 per year, making up a total of 5.500 visitor-days per year. In line with the previous European programmes we estimate that among those 5.500 visitor-days, 3.400 qualify for the TA programmes (ENSAR2 and HadronPhysicsHorizon). We plan to support 270 visitor-days per year through the programme ENSAR2. In line with previous experience, about 8 projects per year can be supported by the ENSAR2 access programme.

- D25.1 Implementation plan over 18 months (Month 18)
- D25.2 Implementation plan over 36 months (Month 36)
- D25.3 Implementation plan over 48 months (Month 48)

Work packa ge No	Work Package Title	Lead Partici- pant No	Lead Participant Short Name	Person- Month	Budget (€)	Start Month	End Month
NA1	FISCO2	1	GANIL	36	550000,00	1	48
NA2	NuSPRA	17	JLU	20	150000,00	1	48
NA3	MIDAS	4	JYU	22	135000,00	1	48
NA4	NUSPIN	2	INFN	17	170000,00	1	48
NA5	MediNet	12 & 19	MedAustron & LMU	76	200000,00	1	48
NA6	GDS	1	GANIL	72	100000,00	1	48
NA7	ENSAF	21	NCSRD	15	100000,00	1	48
NA8	NuPIA	1	GANIL	69	120000,00	1	48
JRA1	PASPAG	25	CSIC	246	400000,00	1	48
JRA2	PSeGe	25	CSIC	120	470000,00	1	48
JRA3	TheoS	5	CNRS	503	550000,00	1	48
JRA4	RESIST	4	JYU	116	448000,00	1	48
JRA5	SATNuRSE	7	RUG	210	430000,00	1	48
JRA6	EURISOL	5	CNRS	216	680000,00	1	48
JRA7	TECHIBA	5	CNRS	106	740000,00	1	48
TA1	GANIL-	1	GANIL		979000,00	1	48
	SPIRAL2			0			
TA2	LNL-LNS	2	INFN	1296	756000,00	1	48
TA3	ISOLDE	3	CERN	0	712000,00	1	48
TA4	JYFL	4	JYU	5200	623000,00	1	48
TA5	ALTO	5	CNRS	321	411000,00	1	48
TA6	GSI	6	GSI	1500	311000,00	1	48
TA7	KVI-CART	7	RUG	395	311000,00	1	48
TA8	NLC	8&9	UWAR & IFJ	1536	275000,00	1	48
			PAN				
TA9	IFIN-HH /	10	IFIN-HH		150000,00	1	48
	ELI-NP			360			
TA10	ECT*	11	FBK	139	229000,00	1	48
			Total	12591	1000000,00		

3.1.5 <u>Table 3.1c: List of major deliverables</u>

Deliverable (number)	Deliverable name	Work package number	Short name of lead participant	Туре	Dissemi nation level	Delivery date
D1.1	1 st Town Meeting	NA1- FISCO2	GANIL	R	PU	Month 32
D1.2	Impact studies	NA1 – FISCO2	GANIL	R	PU	Month 48
D1.3	Communication activities	NA1 – FISCO2	GANIL	R	PU	Month 48
D1.4	2 nd Town Meeting	NA1 – FISCO2	GANIL	R	PU	Month 48
D2.1	Synthesis of results of first workshops	NA2 - NuSPRA	JLU	R	PU	Month 27
D2.2	Future directions	NA2 - NuSPRA	JLU	R	PU	Month 48

ENSAR2

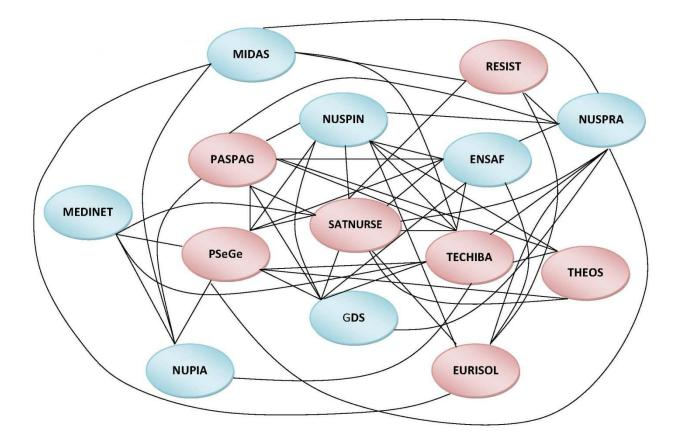
D3.1	Setup of common database	NA3- MIDAS	JYU	R	PU	Month 12
D3.2	Networking activities	NA3- MIDAS	JYU	R	PU	Month 48
D3.3	Series of workshops	NA3- MIDAS	JYU	R	PU	Month 48
D3.4	Hands-on-training	NA3- MIDAS	JYU	R	PU	Month 48
D4.1	Activity of the Scientific Committee	NA4- NUSPIN	INFN	R	PU	Month 48
D4.2	Activity of Working Groups	NA4- NUSPIN	INFN	R	PU	Month 48
D4.3	Collaboration Workshops	NA4- NUSPIN	INFN	R	PU	Month 48
D4.4	Training courses	NA4- NUSPIN	INFN	R	PU	Month 48
D5.1	Annual activity	NA5- MediNet	LMU - MedAustron	R	PU	Month 12
D5.2	Annual activity	NA5- MediNet	LMU - MedAustron	R	PU	Month 24
D5.3	Annual activity	NA5- MediNet	LMU - MedAustron	R	PU	Month 3
D5.4	General activity with topical highlights	NA5- MediNet	LMU - MedAustron	R	PU	Month 43
D6.1	Annual meeting 1	NA6-GDS	GANIL	R	PU	Month 12
D6.2	Annual meeting 2	NA6-GDS	GANIL	R	PU	Month 24
D6.3	Annual meeting 3	NA6-GDS	GANIL	R	PU	Month 3
D6.4	Annual meeting 4	NA6-GDS	GANIL	R	PU	Month 4
D7.1	Strategy "Physics Opportunities"	NA7- ENSAF	NCSRD	R	PU	Month 1
D7.2	Electronic Proceedings "International Workshop"	NA7- ENSAF	NCSRD	DEC	PU	Month 3
D7.3	Strategy "Training Opportunities"	NA7- ENSAF	NCSRD	R	PU	Month 3
D7.4	Strategy "Integration"	NA7- ENSAF	NCSRD	R	PU	Month 4
D8.1	Report to stakeholders and end-users	NA8- NUPIA	GANIL	R	PU	Month 43
D8.2	Industry days, workshops	NA8- NUPIA	GANIL	R	PU	Month 4
D8.3	Dissemination kit	NA8- NUPIA	GANIL	DEC	PU	Month 1
D8.4	Courses in Nuclear Techniques	NA8- NUPIA	GANIL	R	PU	Month 4
D9.1	Scintillator Materials	JRA1- PASPAG	CSIC	R & DEM	PU	Month 3
D9.2	Phoswich Assemblies	JRA1- PASPAG	CSIC	DEM	PU	Month 42
D9.3	Hybrid arrays	JRA1- PASPAG	CSIC	R	PU	Month 48
D10.1	Segmentation Report	JRA2 - PSeGe	CSIC	R	PU	Month 43
D10.2	Geometry Report	JRA2 - PSeGe	CSIC	R	PU	Month 4
D10.3	p-type Report	JRA2 - PSeGe	CSIC	R	PU	Month 4

D10.4	Imaging Report	JRA2 –	CSIC	R	PU	Month 48
5444		PseGe		-		
D11.1	Beyond mean-field	JRA3 -	CNRS	R	PU	Month 24
	calculations	TheoS				
D11.2	Transfer and CDCC	JRA3 -	CNRS	R	PU	Month 24
	calculations	TheoS				
D11.3	Eikonal-based code	JRA3 -	CNRS	R	PU	Month 36
		TheoS				
D11.4	TDHF+BCS and	JRA3 -	CNRS	R	PU	Month 48
	QRPA codes	TheoS				
D12.1	New techniques	JRA4 -	JYU	R	PU	Month 48
D12.1	itew teeninques	RESIST	510	IX.	10	Wonth 40
D12.2	New methods	JRA4 -	JYU	R	PU	Month 48
D12.2	New methods		JIU	ĸ	FU	WIOHUI 40
		RESIST				
D12.3	New concepts	JRA4 -	JYU	R	PU	Month 48
		RESIST				
D13.1	Improved data libraries	JRA5 -	RUG	DEC,	PU	Month 48
		SATNuRSE		Other		
D13.2	Code ENSARRoot	JRA5 -	RUG	Other	PU	Month 48
		SATNuRSE			-	
D13.3	Inventory and protocol	JRA5 -	RUG	R	PU	Month 48
D15.5		SATNuRSE	KUU	К	10	WIOIIIII 40
D10.4	for data management		DUC	0.1	DU	
D13.4	Workshop	JRA5 -	RUG	Other	PU	Month 36
		SATNuRSE				
D14.1	Conceptual design of	JRA6 -	CNRS	R	PU	Month 36
	charge breeder	EURISOL				
D14.2	New targets, ion	JRA6 -	CNRS	R	PU	Month 48
	sources and beams	EURISOL				
D14.3	Chart of beams	JRA6 -	CNRS	DEC	PU	Month 48
21110		EURISOL	ertito	220	10	
D14.4	Updated description of	JRA6 -	CNRS	R	PU	Month 48
D14.4	EURISOL		CINKS	К	ΓU	WIOIIIII 40
D15.1		EURISOL	CNIDC		DU	
D15.1	Polishing technique of	JRA7 -	CNRS	R	PU	Month 48
	accelerating cavities	TECHIBA				
D15.2	Design reports of	JRA7 -	CNRS	R	PU	Month 48
	collection chamber and	TECHIBA				
	Bi target prototype					
D15.3	Tests of the plastic	JRA7 -	CNRS	R	PU	Month 48
	scintillator prototype	TECHIBA				
D15.4	Technique and results	JRA7 -	CNRS	R	PU	Month 48
D13.4	on low energy	TECHIBA		IX.	10	14101111 40
		TECHIDA				
D15.5	radioactive ions		CNIDC		DU	
D15.5	Design of generic	JRA7 -	CNRS	R	PU	Month 48
	electronic systems	TECHIBA				
D16.1	1 st periodic report	TA1 –	GANIL	R	PU	Month 18
		GANIL-				
		SPIRAL2				
D16.2	2 nd periodic report	TA1 –	GANIL	R	PU	Month 3
21012	- periodic report	GANIL-			10	
		SPIRAL2				
D16.2	3 rd periodic report		CANI	- п	יוס	Month 40
D16.3	5 periodic report	TA1 –	GANIL	R	PU	Month 48
		GANIL-				
		SPIRAL2				1
D17.1	1 st periodic report	TA2 – LNL-	INFN	R	PU	Month 18
	- *	LNS				
D17.2	2 nd periodic report	TA2 – LNL-	INFN	R	PU	Month 36
						1,1,0,0,0,0,0,0,0,0,0,0,0,0,0,0,0,0,0,0

D17.3	3 rd periodic report	TA2 – LNL- LNS	INFN	R	PU	Month 48
D18.1	1 st periodic report	TA3 – ISOLDE	CERN	R	PU	Month 18
D18.2	2 nd periodic report	TA3 – ISOLDE	CERN	R	PU	Month 36
D18.3	3 rd periodic report	TA3 – ISOLDE	CERN	R	PU	Month 48
D19.1	1 st periodic report	TA4 – JYFL	JYU	R	PU	Month 18
D19.2	2 nd periodic report	TA4 – JYFL	JYU	R	PU	Month 36
D19.3	3 rd periodic report	TA4 – JYFL	JYU	R	PU	Month 48
D20.1	1 st periodic report	TA5 – ALTO	CNRS	R	PU	Month 18
D20.2	2 nd periodic report	TA5 – ALTO	CNRS	R	PU	Month 36
D20.3	3 rd periodic report	TA5 – ALTO	CNRS	R	PU	Month 48
D21.1	1 st periodic report	TA6 – GSI	GSI	R	PU	Month 18
D21.2	2 nd periodic report	TA6-GSI	GSI	R	PU	Month 36
D21.3	3 rd periodic report	TA6–GSI	GSI	R	PU	Month 48
D22.1	1 st periodic report	TA7 - KVI- CART	RUG	R	PU	Month 18
D22.2	2 nd periodic report	TA7 - KVI- CART	RUG	R	PU	Month 36
D22.3	3 rd periodic report	TA7 - KVI- CART	RUG	R	PU	Month 48
D23.1	1 st periodic report	TA8 - NLC	IFJ-PAN & UNIWARSAW	R	PU	Month 18
D23.2	2 nd periodic report	TA8 - NLC	IFJ-PAN & UNIWARSAW	R	PU	Month 36
D23.3	3 rd periodic report	TA8 - NLC	IFJ-PAN & UNIWARSAW	R	PU	Month 48
D24.1	1 st periodic report	TA9 – IFIN- HH / ELI-NP	IFIN-HH	R	PU	Month 18
D24.2	2 nd periodic report	TA9 – IFIN- HH / ELI-NP	IFIN-HH	R	PU	Month 36
D24.3	3 rd periodic report	TA9 – IFIN- HH / ELI-NP	IFIN-HH	R	PU	Month 48
D25.1	Implementation plan over 18 months	TA10- ECT*	FBK	R	PU	Month 18
D25.2	Implementation plan over 36 months	TA10- ECT*	FBK	R	PU	Month 36
D25.3	Implementation plan over 48 months	TA10- ECT*	FBK	R	PU	Month 48

3.1.6 Graphical presentation of the components showing how they inter-relate

FISCO2 and the TA work packages are connected to all work packages.



3.2 Management structure and procedures

3.2.1 Organisational structure and decision-making mechanisms

Coordination bodies

The main scheme describing the communication flow within the consortium, the distribution of rights and responsibilities, etc. contains the following elements:

• **General Assembly (GA):** The general assembly is constituted by one representative of each participating laboratory/institution. The GA will insure the feedback to the community at large and monitor the overall progress of ENSAR2. The GA (each contractor having one vote) approves the working plan, matters relevant to the overall budget, changes in the structure of the project (including the involvement of new partners or the withdrawal of participants), changes in the consortium agreement, and final termination of the project. The GA will elect its chairperson in the first meeting.

Planned ordinary meetings are: yearly meetings at "T0 + 9 month", "T0 + 20 month", "T0 + 38 month" and towards the end of the project. T0 denotes the legal starting date of the project. Extraordinary meetings can be called upon request of the coordinator, of 1/3 of the Contractors or of any Contractor in case of an emergency situation.

• Work package Coordinator/Steering Committees (SC): Each work package has its own Steering Committee and a work package coordinator, who manages the work package and represents the work package in the PCC. For TA activities, there is no need for a Steering Committee. In this case, the RI appoints a facility coordinator.

The SC meets when the need arises to set technical requirements and/or when demanded by progress of the work packages (milestones, deliverables, etc.).

Meetings of a SC are scheduled by the respective work-package coordinator.

- **Project Coordination Committee (PCC):** It is constituted of all work-package coordinators and the ENSAR2 coordinator/managing team and it supports the ENSAR2 coordinator in all management issues. The PCC prepares the topics to be decided by the GA. It will meet twice per year and survey the overall coherence of the activities within ENSAR2. The PCC will also elect an executive board with 6 members (3x2 from the research infrastructures, the networks and the joint research projects). The executive board is for rapid interaction with the ENSAR2 coordinator and its managing team on pressing issues. These procedures allow an efficient project management and control both scientifically and administratively.
- **Project Coordinator/Managing Institution:** The coordinator is the sole contact person with the European Commission; (s)he has the full responsibility for all scientific and administrative coordination of the whole project. (S)He is the chair of the PCC. The chosen coordinator will be assisted by the managing institution (GANIL) and is head of the project office. (S)He will receive a 25%-contract with GANIL. To help with this task, the project office is constituted of a manager, a financial officer and an administrative assistant based at GANIL. GANIL will handle all financial transactions and accounting as well as all organisational matters.
- Facility Coordination Group (FCG): A facility coordination group will be set up through ENSAR2, consisting of the directors of the infrastructures providing transnational access, the chairmen of the local Programme Advisory Committees (PACs), the representative of the ENSAF network of small-scale facilities and the coordinator of ENSAR2. This FCG activates and promotes access to the joint facilities. Furthermore, the FCG will meet once a year to review the working procedures of the various PACs and will participate in the definition and the improvement of the criteria for access. Beyond the confidentiality aspect of the proposals submitted to the various PACs, which has to be respected, the FCG will give advice on the strategic coordination of the local PAC chairs, the FCG discusses and makes recommendations on common policies for the proposed experimental programmes, for allocation of the appropriate infrastructure, for allocation of financial support for transnational access in the framework of ENSAR2, for the eligibility criteria applied and for exchange of best practices. Therefore, the mission of this overarching Facility Coordination Group would be to do the coordination and harmonisation between the ENSAR2 infrastructures and also their PACs and thus go a long way in the spirit of the 'Integrating activity' programme through integration of the transnational access.

The organisational structure and decision mechanisms of ENSAR2 favour the involvement of all actors of the project through their corresponding decision body. With regular meetings and daily contact with the management team, an up-to-date overview of the project progress and a rapid decision process are possible.

The innovation management will be performed through the dedicated work package NuPIA for the whole ENSAR2 project. Innovation officers of partner institutions will be involved in this work package and will put together their expertise in order to optimise the innovation management for the ENSAR2 consortium.

Review procedures for Transnational Access to experimental infrastructures

When a group of physicists submit a written proposal to conduct an experiment at an ENSAR2 infrastructure, the proposal is directed to the Programme Advisory Committee (PAC) of the infrastructure. The PACs consist of several experts from laboratories of the host country and of countries in Europe and outside Europe. The PACs meet approximately twice a year each to evaluate and rank proposals, and to make recommendations to the laboratory management.

In most infrastructures, all proposals for new experiments and continuations of experiments are presented by their spokespersons during the public session of these committees. During the closed session, the committee ranks the proposals in a secret-vote procedure and formulates written recommendations for the beam-time allocation sent to the spokesperson of each proposal. The evaluation process is based entirely on the criteria of scientific excellence and feasibility. The evaluation can also be performed remotely by PAC members. Following or simultaneously with the PAC meeting, a Selection Panel comprising members of the PAC considers the request for TA support by proposed experiments which fulfil the TA criteria for support. However, the support for TA grant has to be asked at the submission of a scientific proposal. The following points should be stressed:

• The selection of international users who benefit from the TA support is based solely on the scientific merit of the proposals.

ENSAR2

• All the experiments fulfilling TA criteria can benefit from the TA funds, with a special attention to new users and users from countries where such infrastructure is not available.

Beam times are typically one week and are allocated to the user group on the basis of the proposals approved by the PAC. The unit of access offered is beam hour. As a rule, outside users will be spending a few extra days per user on top of the experiment time, to set up the experiment and potentially perform a first analysis of the data. Contacts with local research groups can be established to have detailed information about beams and experimental facilities available at RIs. Access costs will be declared on the basis of unit cost, a unit cost being the total cost incurred to provide one hour of beam on target.

3.2.2 <u>Table 3.2a: List of Milestones</u>

Milestone	Milestone name	Related work	Estimated date	Means of
number	winestone name	package(s)	Estimated date	verification
MS1.1	Meetings,	NA1 – FISCO2	Month 18	Report
1010111	dissemination - 1	1011 116002		Report
MS1.2	Meetings,	NA1 – FISCO2	Month 36	Report
10101.2	dissemination - 2	1011 116002	Wohth 50	Report
MS1.3	Meetings,	NA1 – FISCO2	Month 48	Report
112210	dissemination - 3		11201101 10	nopon
MS2.1	Constitution of	NA2 - NuSPRA	Month 3	Minutes
	steering committee,			
	schedule and			
	budget distribution			
MS2.2	Workshop on	NA2 - NuSPRA	Month 6	Minutes, list of
	nuclear structure			participants,
				scientific program
MS2.3	Workshop on	NA2 - NuSPRA	Month 15	Minutes, list of
	nuclear reactions			participants,
				scientific program
MS2.4	Workshop on	NA2 - NuSPRA	Month 24	Minutes, list of
	nuclear			participants,
	astrophysics			scientific program
MS2.5	Workshop on	NA2 - NuSPRA	Month 33	Minutes, list of
	superheavy			participants,
	elements			scientific program
MS2.6	Workshop on cross-	NA2 - NuSPRA	Month 42	Minutes, list of
	combining			participants,
	elements: nuclear			scientific program
	theory,			
	instrumentation,			
	computing			
MS3.1	Steering committee	NA3- MIDAS	Month 4	Result in ENSAR
	established			website
MS3.2	Website established	NA3- MIDAS	Month 9	Website available
	for database			for use
MS3.3	Program for hands-	NA3- MIDAS	Month 6	Program in
	on training			ENSAR website
MS4.1	Setup of the	NA4-NUSPIN	Month 12	Report posted in
	website, Scientific			the Website
	Committee and			
MC4.2	Working groups		Marth 20	Donort most - 1 !
MS4.2	Scientific and	NA4-NUSPIN	Month 20	Report posted in
	Working groups meetings			the Website
MS4.3	Collaboration	NA4-NUSPIN	Month 32	Report posted in
11154.5	Workshops		wionui 52	the Website
	workshops			the website

MS4.4	Training Courses and exchange of personnel	NA4-NUSPIN	Month 44	Report posted in the Website
MS5.1	Kickoff-Meeting	NA5- MediNet	Month 3	Program and presentations accessible on Website
MS5.2	Website	NA5- MediNet	Month 4	Website online accessible
MS5.3	Mid-term meeting	NA5- MediNet	Month 27	Program and presentations accessible on Website
MS5.4	Final meeting	NA5- MediNet	Month 45	Program and presentations accessible on Website
MS6.1	GDS coordination committee	NA6-GDS	Month 3	Minutes from video conference meeting
MS6.2	Creation of the GDS community	NA6-GDS	Month 6	Community email list accessible from the website
MS6.3	Dedicated GDS website	DS NA6-GDS Month 6		Web
MS6.4	News Feed	NA6-GDS	Month 6	News and events sent by email and on web
MS7.1	ENSAF webpages	NA7- ENSAF	Month 3	Web
MS7.2	1st ENSAF Workshop held	F NA7-ENSAF Month 12		Minutes
MS7.3	International Workshop on Accelerator Operation and Management	NA7- ENSAF	Month 30	Minutes
MS7.4	Meetings on Training at Small- Scale Accelerator	NA7- ENSAF	Month 12	Minutes
MS8.1	Decision for technology transfer network	NA8 – NuPIA	Month 24	Minutes of the meeting
MS8.2	End of the collection of impact data	NA8 – NuPIA	Month 36	Report
MS8.3			Month 18	Report
MS8.4	Report-summary of courses			Report
MS9.1	Crystal characterisation	JRA1 – PASPAG	Month 12	Report
MS9.2	Scintillator readout Test-bench	JRA1 – PASPAG	Month 18	Test-bench

MS9.3	Hybrid readout	JRA1 – PASPAG	Month 24	Prototype test report
MS9.4	Data processing	JRA1 – PASPAG	Month 24	Test beam report
MS9.5	Imaging using Segmented detector	JRA1 – PASPAG	Month 36	Prototype
MS10.1	Kick-off R&D	JRA2 – PseGe	Month 6	Personnel report meeting minutes
MS10.2	Detector R&D Application / associated technologies Workshop	JRA2 - PSeGe	Month 12	Web page / Slide reports Meeting minutes
MS10.3	Detector R&D Application / associated technologies Workshop	JRA2 – PseGe	Month 24	Web page / Slide reports Meeting minutes
MS10.4	Completed R&D Detector R&D Application / associated technologies Workshop	JRA2 - PSeGe	Month 48	Final R&D Reports Web page / Slide reports Meeting minutes
MS11.1	Definition of an appropriate power counting	JRA3- TheoS	Month 24	Publication in refereed journals
MS11.2	Inclusion of quantum fluctuations	JRA3- TheoS	Month 48	Publication in refereed journals
MS11.3	Definition of appropriate reaction observables	JRA3- TheoS	Month 24	Publication in refereed journals
MS11.4	Understanding the dynamical effects	JRA3- TheoS	Month 48	Publication in refereed journals
MS12.1	Reduction of hot cavity and gas jet radioisotope deposition	JRA4 - RESIST	Month 48	Clean RIBS produced with LIST
MS12.2	Supersonic, high Mach number gas jet produced	JRA4 - RESIST	Month 48	Laser probing of jet velocity
MS12.3	Ionization scheme development	JRA4 - RESIST	Month 24	Report at Annua Meeting
MS12.4	Pulsed dye amplifier	JRA4 - RESIST	Month 36	Off-line experiment using the new laser
MS13.1	New nuclear data libraries for GEANT4	JRA5 - SATNuRSE	Month 24	Report
MS13.2	Heavy-ion penetration in GEANT4	JRA5 - SATNuRSE	Month 24	Heavy-ion routines released to Work Package members
MS13.3	Algorithms for specific analysis and tracking	JRA5 - SATNuRSE	Month 24	Report

MS13.4	Inventory finished	JRA5 -	Month 24	Report
		SATNuRSE		
MS14.1	Determination of	JRA6 - EURISOL	Month 24	Experimental
	performances of the			results and report
	EBIS debuncher			
MS14.2	Experiments for the	JRA6 - EURISOL	Month 24	Experimental
	optimal breeder			results and report
	configuration			
MS14.3	Progress on R&D	JRA6 - EURISOL	Month 32	Report
	on radioactive			
	plasma ion			
	sources,			
MS14.4	Nuclear data of	JRA6 - EURISOL	Month 36	Table
	produced beams			
MS14.5	EURISOL Town	JRA6 - EURISOL	Month 40	Scientific Program
	Meeting			
MS15.1	Construction of	JRA7 - TecHIBA	Month 12	Report
	polishing device			
MS15.2	Test batches	JRA7 - TecHIBA	Month 24	Report
MS15.3	Prototype of a PVT	JRA7 - TecHIBA	Month 12	Prototype
	+ PPO plastic			
	scintillator			
MS15.4	Detector	JRA7 - TecHIBA	Month 36	Report
	construction			
MS15.5	Asic prototype	JRA7 - TecHIBA	Month 30	Prototype

3.2.3 Innovation management

The innovation management will be performed through the dedicated work package NuPIA for the whole ENSAR2 project. Innovation officers of partner institutions will be involved in this work package and will put together their expertise in order to optimise the innovation management for the ENSAR2 consortium.

Description of risk	Work package(s) involved	Proposed risk-mitigation measures
Financial	All	Planning and regular monitoring
1 manetai	All	of spending by coordinator and
		steering committee
Financial: Limited financial resource	JRA6-EURISOL (task	Adjusting the budget
for prototyping the radioactive plasma	BeamLab)	distribution.
ion source at ALTO		
Financial: difficulties to reach the goal	JRA7-TecHIBA	Using contributions from the
of ECOS-Network activities		Stable ion beam facilities in
		Europe
Human	All	Identify a deputy to the work
		package leader
Human: lack of personnel per task	All	EU funding for personnel is
		supported where possible with
		realistic own contributions.
		Overall manpower situation is
		closely monitored within the WP
		and by each task leader.
Human: inability to find proper	All JRAs	The call for position will be
candidates for Post-doc positions		communicated as widely as
		possible, on an international
		scale
Human lack of the specific skills	All JRAs	Mitigation through network of
		engineers in the domain.
Human: learning curve for using the	TA3-ISOLDE	Longer commission time is
superconducting Linac		foreseen
Human at GSI infrastructure	TA6-GSI	Intensive project planning to
		ensure availability of accelerator
		operating personnel, hiring of
		additional personel
Human at ECT* infrastructure	TA10-ECT*	Regular monitoring of
		administrative workload by work
		package leader and ECT* Board
Human: unavailability of manpower at	JRA6-EURISOL (task	Engage additional students from
BNL	EBIB)	CERN
Human: Shortage of labor for	JRA6-EURISOL (task	Intensive training of one of the
numerical calculations.	EBIB)	young employees.
Human: no local student for one or	JRA6-EURISOL (task	Enlarge the proposals for
more tasks defined in the work	CRIBE)	students to the partners
package		universities
Human : following of post-doc activity	JRA7-TecHIBA (task	Regular meetings with the
	ILERI)	laboratory team, periodic status
		report and daily survey
Human: reduction or lack of CNRS	TA5-ALTO	Internal resources within the
support for the running of the facility		Institute will be identified and
that may occur during the contract		allocated to the running of the
period		facility
Technical: delay of the SPIRAL2,	TA1-GANIL-	Increase the supply of beam time
SPES, HIE-ISOLDE, ELI-NP facility	SPIRAL2, TA2-LNL-	for others accelerators in the
installation	LNS, TA3-ISOLDE,	infrastructure
	TA9-IFIN-HH/ELI-NP	

Technical: failure of	TA1-GANIL-	Regular maintenance and
accelerator/experiment components	SPIRAL2, TA2-LNL- LNS, TA3-ISOLDE,	upgrade of critical components
	TA4-JYFL, TA5- ALTO, TA6-GSI, TA7-	
	KVI-CART, TA8-	
	NLC, TA9-IFIN- HH/ELI-NP	
Technical: accelerators failure		Increase the supply of beam time
	TA2-LNL-LNS	for others accelerators in the two laboratories
Technical: hardware issues	JRA1-PASPAG	Coordinate the available
		hardware between the collaborating institutes
Technical: passivation stability issues	JRA2-PSeGe	Few passivation techniques will be followed
Technical: charge collection issues	JRA2-PSeGe	Alternative geometries and synergies with task 3 will be
		used.
Technical: non optimal contact material / stability of contacts	JRA2-PSeGe	Check the possible use of already known non-optimal
material / stability of contacts		contact materials as amorphous
		Ge or Yttrium
Technical: unavailability of test-bench at BNL later on in the programme	JRA6-EURISOL (task EBIB)	Concentrate the tests to 2015 and 2016
Technical: limited availability of the	JRA6-EURISOL (task	Early scheduling of the tests,
LIRAT beam line for the EMILIE debuncher test	EBIB)	taking into account the SPIRAL schedule constraints
Technical: limited availability of the	JRA6-EURISOL (task	Coordination of the tests with
LPCtrap setup for the EMILIE debuncher test	EBIB)	LPC Caen as early as possible
Technical: new target materials (other	JRA6-EURISOL (task	Relying on tests at the other
than 12C) in SPIRAL are subject to ASN authorization (early 2015)	BeamLab)	facilities: ALTO / CERN/ SPES
Technical: limited accessibility of on-	JRA6-EURISOL (task	
line and offline test bench due to the	BeamLab)	Planning of BeamLab tests as
commissioning and early operation of the upgraded SPIRAL		early as possible.
Technical: in beam test of the	JRA7-TecHIBA (task	Ask for beam time at IPN-Orsay
prototype is subjected to the approval	NEWDOMS)	or alternatively in other
of the LNS Technical: difficulties in reaching all	JRA7-TecHIBA (task	laboratories Regular follow-up by the task
objectives in the foreseen time	RITMI-any Task)	leaders and project management
Technical: authorities refuse approval	JRA7-TecHIBA (Task	Close contact with authorities
of chamber design RITMI-Task 1	ISACA)	during the design phase.
Technical: at the midterm of the		Special care will be taken in
contract, the renewal of the authorization should be obtained, the		priority by the management of the Institute in order to produce
risk will be the non renewal of the	TA5-ALTO	(as for the first authorization) a
authorization		well documented and motivated
		application form
Scientific	All	Regular monitoring of the
		activities by a project collaboration committee
Scientific: missing milestones &	All	Deliverables and milestones are
deliverables		realistic. Tasks involve
		appropriate institutes. Task
		leaders closely monitor progress
	00	on annual basis.

Scientific	NA5-MediNet	Progress and activity reports by all participant groups during annual meetings; exchange of knowledge through young researcher exchange.
Scientific: industrial involvement.	JRA1-PASPAG	Case by case study, single out
Sharing information between small and major companies		the open access infromation
Scientific risks: some subtasks depend on the deliverables of other subtasks. A delay in one subtask might induce a global delay in the project.	JRA3-TheoS	Critical Subtasks will be treated in priority. Regular monitoring of the activities by the JRA leaders (meetings). In addition various subtasks will be worked in parallel, using all available intermediate results.
Scientific: availability of facilities for	JRA7-TecHIBA (task	Several facilities will be
in-beam tests	ILERI)	considered for the tests: Ganil,
		Orsay Tandem, CNA
		Accelerator

3.2.5 <u>Table 3.2c: Trans-national access to be provided</u>

Access	Short name	In	stallation	Install		Unit of	Unit	Min.	Access	costs	Estimated	Estimated	
provider short name	of infrastruct ure	Nr	Short name	ation Countr y code	Type of access	access	cost (UC) (€)	quantity of access to be provided	On the As actual basis of costs UC		number of users*	number of user projects	
GANIL	GANIL- SPIRAL2	1	GANIL- SPIRAL2	FR	TA-uc	Beam hour	130.48	3750	489,300.00		200	48	
INFN	LNL- LNS	1	NSDBF+ AIPF	IT	TA-uc	Beam hour	91.85	4480	411,488.00		176	52	
CERN	ISOLDE	1	ISOLDE	СН	TA-uc	Beam hour	74.52	5200	387,504.00		1800	70	
JYU	JYFL	1	JYFL	FI	TA-uc	Beam hour	105.00	3000	315,000.00		280	60	
CNRS	ALTO	1	ALTO	FR	TA-uc	Beam hour	103.40	2539	262,532.60		108	30	
GSI	GSI	1	UNILAC	DE	TA-uc	Beam hour	54,48	1920	104,601.60		120	15	
RUG	KVI-CART	1	AGOR	NL	TA-uc	Beam hour	322.07	700	225,449.00		68	40	
IFJ PAN	NLC	1	NLC-CCB	PL	TA-uc	Beam hour	155.15	360	55,854.00		25	5	
UNIWAR SAW	NLC	2	NLC-SLCJ	PL	TA-uc	Beam hour	121.98	1000	121,980.00		50	10	
IFIN-HH	IFIN- HH/ELI- NP	1	TANDEM Complex	RO	TA-uc	Beam hour	35.00	1150	40,250.00		100	20	
IFIN-HH	IFIN- HH/ELI- NP	2	ELI-NP	RO	TA-ac	Beam hour		1000		35,000.00	20 in 2017 40 in 2018	3 in 2017 6 in 2018	
FBK	FBK	1	ECT*	IT		Visitor day	94.00	1080	101,520.00		216	32	

3.3 Consortium as a whole

3.3.1 Description of the consortium

Setting up the Scientific Steering Committee (SSC)/bottom-up approach

The large community of nuclear physics has chosen the ENSAR2 activities in a self-organised and transparent way. First of all, our community answered right away at the consultation of the European Commission in 2012, proposing a pre-ENSAR2 project.

A call for ideas was launched end of 2012 to the whole community to come up with ideas for Transnational Access, Joint Research and Networking Activities. In parallel, major European infrastructures were asked to nominate a RI representative and an outside expert to be members of the ENSAR2 Scientific Steering Committee (SSC). The SSC is composed of 18 representatives and experts from different European countries, with two additional members: the ENSAR coordinator and manager. The SSC members have a good knowledge about the existing activities, the capability of the research groups for carrying out successful research in collaboration and of the potentials of the present infrastructures for expansions and innovations. From that time on, the SSC was in direct open contact with the community. In May 2013, the SSC performed a first selection from the more than forty work package proposals (JRAs and NAs) submitted by scientists.

Following the ENSAR Town Meeting in Warsaw in June 2013, a day was devoted for the presentation of the firstphase selected work packages by the spokespersons of their collaborations. The SSC could then perform a second selection to define the optimal and novel work packages of ENSAR2. A number of criteria was set out following the rules, set also by the EC, of excellence, quick applicability and ultimately benefiting the infrastructures. This would in turn reflect positively on the community and its scientific projects as a whole. The SSC was in intensive contact with the community in a top-down approach, suggesting ideas, mechanisms and approaches for merging and improvement of the work packages to make them complementary but coherent and to satisfy the needs set out by the community. This process was repeated after the publication of the call for the Integrating Activity instrument at the end of 2013.

Setting up the consortium/ mixed bottom-up and top-down approaches

Selection of research infrastructures for Transnational Access Activities

The choice of the ENSAR2 research infrastructures was made judicially. These infrastructures allow forefront and for a large part unique worldwide research opportunities for nuclear-physics studies, and also for inter-/multidisciplinary research exploiting nuclear beams. Concerning this last aspect all ENSAR2 ion-beam infrastructures have a successful track record. Yet, these infrastructures are complementary through the diversity of accelerated beams offered. The complementarities also arise because of the existence of unique instrumentation in each laboratory making it possible to address certain aspects of physics that cannot be done elsewhere. The composition of the infrastructures in relation to the objective of providing the users with the best quality beams and the best major and/or ancillary equipment has been realised. In totality, ENSAR2 infrastructures will provide the European user with the highest energy fragment and post-accelerated beams, the highest intensities for enriched isotope beams, the smallest-emittance proton beams, the largest-range and the shortest-lived ISOL beams. New infrastructures will be open for access for the first time, as IFIN-HH/ELI-NP in Romania and NLC in Poland. Three TA infrastructures are involved in ESFRI projects. In addition, ECT* will provide a unique environment of high-level exchanges of scientific results and knowledge. The commitments of the infrastructures to providing access can also be recognised by the small fraction of the cost of running the infrastructure that is being requested from the EC. Furthermore, the ENSAR2 research infrastructures (ENRI) commit themselves through a formal agreement, so-called ENRI agreement, to set up a Facility Coordination Group (FCG), which will coordinate and harmonise the procedures of the PACs of the RIs and facilitate exchange of information and best practices.

Selection of the Joint Research Activities and Networking Activities

The self-organisation of the community spurred by the SSC ensured perfect matching of expertise within the work packages for JRAs and NAs. Having reduced the number of JRAs and NAs to the minimum required to improve the quality of the infrastructures, the novel ideas presented by the community were structured to address key aspects of running infrastructures for experimental programmes at the cutting-edge of the subfields of nuclear physics. The different excellent expertise from all across Europe were put together to solve advanced technological problems. These different expertise will induce cross-fertilisation that will result in the best and most innovative solutions for the questions at hand. The distribution of the expertise is very well balanced in each JRA in relation to

its objective. The objectives of the JRAs and NAs are complementary, but sharing one collective objective, i.e. to improve the quality of the infrastructures and of the scientific results. Therefore, the composition of the consortium is well balanced as a whole in relation to the objective of **improving the quality and quantity of access to the infrastructures** and the optimal use of generated data.

In ENSAR2, particular importance is also attributed to all RTD work that might lead to inter-, multidisciplinary or industrial applications. The commitment of the community is large as can be deduced from the financial and manpower resources committed by the community in addition to those being asked from the EC. With the track record of the excellent university groups partaking in this endeavour the RTD projects are deemed to succeed and yield results within the running period of ENSAR2.

The same is true of the Networking Activities, which have been chosen to enhance the access to the facilities. The experts of the fields in Europe collaborate together with the aim of improving the beam and detector qualities, the experiment preparation and the best applications in terms of innovation, especially for medicine. These NAs comprise dedicated scientists who have committed their resources to the success of these NAs with the ultimate goal to forge collaborations that would use the infrastructures intensively in the future.

3.3.2 Industrial/commercial involvement in the project

The infrastructures will be used in multidisciplinary and industrial approaches. Already, **ESA and** also **commercial companies have signed contracts** with a number of the infrastructures to use beam irradiation for various application purposes. JRAs and NAs will also benefit industry; **SMEs are involved** in MIDAS, for instance. It is clear from the interest shown by the SMEs that they see possible commercial applications of some ENSAR2 studies. The Network NuPIA will be the interface between ENSAR2 scientists and industry, through innovation officers in ENSAR2 institutions.

3.4 Resources to be committed

In ENSAR2, resources are distributed between work packages according to a specific strategy. The ENSAR2 Scientific Steering Committee defined a financial distribution favouring the Transnational Access, with 47% of the total budget (see table 3.1b). This choice reflects the important focus on users in this project, privileging access to ENSAR2 infrastructures. In the same spirit, NAs and JRAs devote a large part of their budgets to workshops, schools and town meetings that are open to the whole community using ion beams and high-intensity γ -ray beams.

The human resources are distributed according to the needs of each NA and JRA. For TAs, the staff effort reflects the calculation method for the access cost. For instance, GANIL and CERN have chosen not to take into account the manpower in the access cost calculation.

In addition to the personnel costs indicated in the ENSAR2 proposal, numerous research institutions will invest human resources without funding from the European Commission. The contribution of ENSAR2 beneficiaries is estimated to be 1217 person.months. A detailed table presents the distribution of this contribution per institution in Section 4 (4.1.31) of the ENSAR2 proposal. Associated partners will also invest resources in ENSAR2 proposal, without financial compensation. These forty associated institutions are listed in Section 4 (4.1.32).

3.4.1 <u>Table 3.4a: Summary of staff effort</u>

The table of staff effort is presented on the following two pages.

WP	1	2	3	4	5	6	7	8	9	10	11	12	13	14	15
1- GANIL	36		3			12		10				9		60	18
2- INFN				5	20	10			36	28	68	15		22	24
3- CERN					4							18		26	4
4- JYU			4					7				11			
5- CNRS			2	3	16	18			36	4	85	13		42	24
6- GSI			3	3	4					28		13			
7- RUG			2		4								30		
8- IFJ PAN					4				36					10	
9- UNI-WARSAW					4			48	12					56	12
10- IFIN-HH		2							6						
11- FBK															
12- EGB MedAustron					8										
13- KU-Leuven						12						11			
14- ULB											100				
15- CEA						16		4					36		12
16- GIP ARRONAX															12
17- JLU		10											36		
18- JOGU Mainz												26			
19- LMU					8										
20- UCO										28					
21- NCSRD							9								
22- UMIL											80				
23- FFCUL													30		
24- CIEMAT													30		
25- CSIC				3	4				36	28			18		
26- USC						4			36				30		
27- USE							6				170				
28- ULIV				3						4					
29- UoY									48						
30 - MTA Atomki		8	8												
Total PM	36	20	22	17	76	72	15	69	246	120	503	116	210	216	106

											Total
WP	16	17	18	19	20	21	22	23	24	25	PM/Part
1- GANIL											148
2- INFN		1296									1524
3- CERN											52
4- JYU				5200							5222
5- CNRS					321						564
6- GSI						1500					1551
7- RUG							395				431
8- IFJ PAN								264			314
9- UNI-WARSAW								1272			1404
10- IFIN-HH									360		368
11- FBK										139	139
12- EGB MedAustron											8
13- KU-Leuven											23
14- ULB											100
15- CEA											68
16- GIP ARRONAX											12
17- JLU											46
18- JOGU Mainz											26
19- LMU											8
20- UCO											28
21- NCSRD											9
22- UMIL											80
23- FFCUL											30
24- CIEMAT											30
25- CSIC											89
26- USC											70
27- USE											176
28- ULIV											7
29- UoY											48
30 - MTA Atomki											16
Total PM	0	1296	0	5200	321	1500	395	1536	360	139	12591

3.4.2 <u>Table 3.4b: Other direct costs</u>

Participant 1 - GANIL	Cost (€)	Justification
Travel	301800,00	Travels, meetings, workshops, conferences for NA FISCO2, NA MIDAS, NA GDS, NA NuPIA, JRA RESIST, JRA EURISOL and JRA TecHIBA
Equipment	35000,00	Mechanics for adapting ion sources to GANIL test bench for JRA EURISOL
Other goods and services	12000,00	Communication kit for NA NuPIA and consumables for JRA TecHIBA
Access cost	489300,00	For details, see access cost calculation sheets
Travel and subsistence for trans-national access	391760,00	For details, see access cost calculation sheets
Total	1229860,00	
Participant 2 - INFN	Cost (€)	Justification
Travel	81000,00	Travels, meetings, workshops and schools for NA NUSPIN, NA GDS, NA MediNet, JRA PASPAG and JRA EURISOL
Access cost	411488,00	For details, see access cost calculation sheets
Travel and subsistence for trans-national access	275609,60	For details, see access cost calculation sheets
Total	768097,60	
Participant 3 - CERN	Cost (€)	Justification
Travel	60800,00	Travels, meetings, workshops for NA MediNet, JRA RESIST, JRA EURISOL and JRA TecHIBA
Equipment	32000,00	Completion of EBIS test band for JRA EURISOL
Other goods and services	14000,00	Procurement of transition metal polycarbonyl complexes for JRA EURISOL and consumables for JRA TecHIBA
Access cost (if applicable)	387504,00	For details, see access cost calculation sheets
Travel and subsistence for trans-national access (if applicable)	259596,00	For details, see access cost calculation sheets
Total	753900,00	
Participant 4 - JYU	Cost (€)	Justification
Travel	66000,00	Travels, meetings and schools for NA MIDAS, NA NuPIA and JRA RESIST
Access cost	315000,00	For details, see access cost calculation sheets
Travel and subsistence for trans-national access	246400,00	For details, see access cost calculation sheets
Total	627400,00	
Participant 5 - CNRS	Cost (€)	Justification
Travel	155150,00	Travels, meetings, workshops and schools for NA MIDAS, NA NUSPIN, NA GDS, NA MediNet, JRA PSeGe, JRA RESIST, JRA EURISOL
Equipment	20000,00	Sample crystals for JRA PASPAG
Access cost	262532,60	For details, see access cost calculation sheets
Travel and subsistence for trans-national access	118773,92	For details, see access cost calculation sheets
Total	556456,52	

Participant 6 – GSI	Cost (€)	Justification
Travel	68700,00	Travels, meetings and schools for NA MIDAS, NA
	,	NUSPIN, NA MediNET, JRA PASPAG, JRA PseGe
		and JRA RESIST
Access cost	104601,60	For details, see access cost calculation sheets
Travel and subsistence for	165118,72	For details, see access cost calculation sheets
trans-national access		
Total	338420,32	
Participant 7 - RUG	Cost (€)	Justification
Travel	67900,00	Travels, meetings and schools for NA MIDAS, NA
		MediNet and JRA SATNuRSE
Access cost	225449,00	For details, see access cost calculation sheets
Travel and subsistence for	68440,80	For details, see access cost calculation sheets
trans-national access	2 - 1 - 2 - 2 - 2 - 2 - 2 - 2 - 2 - 2 -	
Total	361789,80	
Participant 8 - IFJ PAN	Cost (€)	Justification
Travel	12200,00	Travels, meetings and workshops for NA MediNet,
	21000.00	JRA PASPAG and JRA EURISOL
Equipment	21000,00	Construction of transfer line prototype for JRA EURISOL
Access cost	55854,00	For details, see access cost calculation sheets
Travel and subsistence for	31360,80	For details, see access cost calculation sheets
trans-national access		
Total	120414,80	
Participant 9 - UNIWARSAW	Cost (€)	Justification
Travel	46400,00	Travels, meetings and workshops for NA MediNet, NA NuPIA, JRA PASPAG, JRA EURISOL and JRA TecHIBA
Equipment	8000,00	Electronics and mechanics for beam tests for JRA PASPAG
Other goods and services	1000,00	Consumables for JRA TecHIBA
Access cost	121980,00	For details, see access cost calculation sheets
Travel and subsistence for trans-national access	46372,00	For details, see access cost calculation sheets
Total	223752,00	
Participant 10 - IFIN-HH	Cost (€)	Justification
Travel	16000,00	Travels, meetings and workshops for NA NuSPRA
Access cost	75250,00	For details, see access cost calculation sheets
Travel and subsistence for	59800,00	For details, see access cost calculation sheets
trans-national access		
Total	151050,00	
Participant 11 - FBK	Cost (€)	Justification
Access cost	101520,00	For details, see access cost calculation sheets
Travel and subsistence for	101984,00	For details, see access cost calculation sheets
trans-national access		
Total	203504,00	
Participant 12 – EBG MedAustron	Cost (€)	Justification
Travel	32000,00	Travel, meetings and workshops for NA MediNet
Total	32000,00	
Participant 13 - KULeuven	Cost (€)	Justification
Travel	23000,00	Travel, meetings and workshops for NA GDS and JRA RESIST
Total	23000,00	

		T /0 (00 / 0
Participant 15 - CEA	Cost (€)	Justification
Travel	32000,00	Travels, meetings and workshops for NA GDS, NA
		NuPIA and JRA SATNuRSE
Other goods and services	22000,00	Surface quality control and consumables for JRA
		TeCHIBA
Total	54000,00	
Participant 19 - LMU	Cost (€)	Justification
Travel	42400,00	Travel, meetings and workshops for NA MediNet
Total	42400,00	
Participant 20 - UCO	Cost (€)	Justification
Travel	12000,00	Travels, meetings and workshops for JRA PSeGe
Total	12000,00	
Participant 21 - NCSRD	Cost (€)	Justification
Travel	48000,00	Travel, meetings and workshops for NA ENSAF
Total	48000,00	
Participant 25 - CSIC	Cost (€)	Justification
Travel	71700,00	Travels, meetings and schools for NA NUSPIN, NA
		MediNet, JRA PASPAG, JRA PSeGe, and JRA
		SATNuRSE
Total	71700,00	
Participant 26 - USC	Cost (€)	Justification
Travel	16400,00	Travels, meetings and workshops for NA GDS, JRA
		PASPAG and JRA SATNuRSE
Total	16400,00	
Participant 27 - USE	Cost (€)	Justification
Travel	32000,00	Travel, meetings and workshops for NA ENSAF
Total	32000,00	
Participant 28 - ULIV	Cost (€)	Justification
Travel	73000,00	Travel, meetings and schools for NA NUSPIN and
		JRA PSeGe
Total	73000,00	
Participant 30 – MTA Atomki	Cost (€)	Justification
Travel	38000,00	Travel, meetings and workshops for NA NuSPRA and
		NA MIDAS
Total	38000,00	
		1

HORIZON2020 Call: H2020-INFRAIA-2014-2015 Topic: INFRAIA-1-2014-2015 Type of action: RIA

European Nuclear Science and Application Research 2

Acronym: ENSAR2 Number: 654002

Section 4 & 5

Members of the consortium Ethics and Security

Table of contents

	4: Members of the consortium	
4.1. PART	ICIPANTS (APPLICANTS)	2
4.1.1	GANIL	2
4.1.2	INFN	4
4.1.3	CERN	
4.1.4	JYU	7
4.1.5	CNRS	9
4.1.6	GSI	
4.1.7	RUG	
4.1.8	IFJ PAN	
4.1.9	UNIWARSAW	
4.1.10	IFIN-HH	
4.1.11	FBK	
4.1.12	EBG MedAustron	
4.1.13	KU Leuven	
4.1.14	ULB	
4.1.15	СЕА	
4.1.16	GIP ARRONAX	
4.1.17	JLU	
4.1.18	JOGU Mainz	
4.1.19	LMU	
4.1.20	UCO	
4.1.21	NCSRD	
4.1.22	UMIL	
4.1.23	FFCUL	
4.1.24	СІЕМАТ	
4.1.25	CSIC	
4.1.26	USC	
4.1.27	USE	
4.1.28	ULIV	
4.1.29	<i>UoY</i>	
4.1.30	MTA Atomki	
4.1.31	Commitment of participants	
4.1.32	Associated Partners	
4.2. THIRI	D PARTIES INVOLVED IN THE PROJECT (INCLUDING USE OF THIRD PARTY RESOURCES)	
	5: ETHICS AND SECURITY	
	S	
	RITY	

4.1. Participants (applicants)

4.1.1 GANIL

Description

GANIL (Grand Accélérateur National d'Ions Lourds) has been funded at Caen, France since 1983 as an institute for fundamental research to investigate and consolidate knowledge about the atomic nucleus. The laboratory is operated jointly by the National Institute of Nuclear and Particle Physics (IN2P3) belonging to the National Centre for Scientific Research (CNRS) and Direction des Sciences de la Matière (DSM) of the Commissariat à l'Énergie Atomique et aux Énergies Alternatives (CEA). The quality of beams delivered by its accelerators makes GANIL an outstanding facility used also by other disciplines, via laboratories associated with CIRIL (Centre Interdisciplinaire de Recherche Ions - Lasers) and ENSI Engineer's High School in Caen, gathered in an interdisciplinary research hub. The range of areas explored with GANIL beams extends from astrophysics to radiobiology, including the science of materials (ageing of materials, hardness of electronic components carried into space and of reactor vessels, etc.). With GANIL and its industrial applications department, several specialised companies have been formed in areas ranging from the production of microporous membranes (filters) to the development of new electronic modules and ion sources. The accelerator complex of GANIL comprises Electron Cyclotron Resonance (ECR) ion sources and five cyclotrons: two injectors and two sector-separated cyclotrons put in a cascade delivering stable beams and CIME large-acceptance cyclotron for the acceleration of radioactive ion beams at the SPIRAL facility operating since 2001. Up to 3 simultaneous beams in the energy range from 1 to 100 MeV/nucleon are available. The accelerators provide for users up to 10000 hours per year of heavy-ions beams.

The SPIRAL2 facility, under construction, will extend the GANIL possibilities to heavier radioactive beams, and/or with much higher intensities: it will provide intense beams of neutron-rich exotic nuclei $(10^6-10^{11} \text{ pps})$ in the mass range 60 to 140), created by the ISOL production method. The layout of the SPIRAL2 driver is based on a superconducting linac driver, which will deliver a high-intensity, 40 MeV deuteron beam as well as a variety of heavy-ion beams with mass-to-charge ratio 3 and energy up to 14.5 MeV/nucleon. The SPIRAL2 accelerator is now under final installation, the beam commissioning should start during the last quarter of 2014.

GANIL pursues high-quality, front-line scientific research and actively participates in education and instruction of (graduate) students and postdocs (about 100 each year) in an international environment. GANIL has 245 full-time employees. About 700 researchers from 30 different countries visit GANIL each year to perform experiments.

The main tasks of GANIL within ENSAR2 are the coordination of TA GANIL-SPIRAL2, providing access to the facility, NA FISCO2, financial and scientific management of ENSAR2, NA GDS on gas-filled detectors and systems, NA NuPIA, the transverse activity on innovation, and the participation in NA MIDAS for the developments of ion sources and beams, in JRA RESIST for resonance laser ionisation techniques, in JRA EURISOL for developments for current and future ISOL facilities, and in JRA TecHIBA for high-intensity stable beams.

GANIL has experience in transnational access to its facilities in the FP3 – FP7 EC framework programmes and in coordination of European contracts (EURISOL, SPIRAL2 Preparatory Phase, ENSAR). In particular, a dedicated GANIL group, "Bureau de la Coopération Scientifique", is specialised in project management. GANIL has several expert groups and services in charge of advanced R&D in basic and applied nuclear, atomic and solid-state physics. The GANIL staff has successful experience in running complex stable- and radioactive-ion accelerator facilities, management of large collaborations and is world expert in techniques relating to ECR ion-source technology, advanced electromagnetic spectrometers, complex particle detectors, electronics and data-acquisition systems. Therefore, the facility is fully prepared to fulfil in an optimal way all tasks attributed to it in ENSAR2, including ENSAR2 coordination and management. For more information: http://www.ganil-spiral2.eu/

Key persons in charge of activities

Role in the consortium:	deputy coordinator of ENSAR2
Main scientific activity:	experimental research on nuclear structure
Name:	LEWITOWICZ
First Name:	Marek
Nationality:	Polish
Gender:	male
2012 – present	Deputy Director of GANIL
February 2008	Promoted as Directeur de Recherche 1ère Classe at CNRS
ENSAR2	ii

2005 - 2011	Scientific Director of SPIRAL2
2000 - 2005	Deputy Director of GANIL
September 1997	Promoted as Directeur de Recherche 2ème Classe at CNRS
October 1991	Employee as Chargé de Recherche 1ère Classe at CNRS at GANIL
July 1989	PhD in nuclear physics

Role in the consortium: Main activity: Name: First Name: Nationality: Gender:	manager of ENSAR2 international cooperation TURZÓ Ketel French female
2012 – present	Employee as Ingénieure de Recherche 2e classe at CNRS (GANIL), Officer of international cooperation
2008 - 2012	European Project Manager at GANIL
2006 - 2008	Scientific communication officer
2004 - 2005	Assistant professor at the University of Bordeaux, France
2003 - 2004	Post-Doc at KULeuven, Belgium
2002	PhD in nuclear physics, University of Lyon, France

Role in the consortium: leader of GDS work package

Main scientific activity:	experimental research on nuclear structure
Name:	GRINYER
First Name:	Geoffrey-Fathom
Nationality:	Canadian
Gender:	male
2010 – present	Research Scientist, Commissariat à l'Énergie Atomique et aux Énergies Alternatives (CEA), GANIL, France
2008 - 2010	Gregers Hansen Postdoctoral Research Fellow, NSCL, U.S.A.
2007	PhD in nuclear physics
2004	Master in nuclear physics
2002 - 2007	Teaching Assistant, Department of Physics, University of Guelph, Canada
2001 - 2002	Teaching Assistant, Department of Physics, McMaster University, Canada
2001	Research Assistant, Experimental Nuclear Physics, McMaster University, Canada

Role in the consortium:	leader of NuPIA work package
Main scientific activity:	
Name:	MOSCATELLO
First Name:	Marie-Hélène
Nationality:	French
Gender:	female
January 2015	Officer in charge of innovation, applications and relations with industry
2012 – present	GANIL Vice-Director in charge of safety-security-radioprotection-environment
2010 - 2012	Responsible for Technical Audits of the SPIRAL2 project (50%)
	Responsible for the Machine Protection System of the SPIRAL2 facility (50%)
2009 - 2010	Accelerator Project leader for the ARCHADE hadron-therapy centre in Caen, France
2005 - 2009	Interim Project leader of the SPIRAL2 project, from January to July 2005
	Responsible for the Radioactive Beam Production and Acceleration of the SPIRAL2 project
2001 - 2004	Responsible of GANIL Accelerator Development Group
1998 - 2000	Head of the Operation of the GANIL accelerators
1992 – 1998	Head of the "Theory and Parameters" Group in the Accelerator Division
1991 – 1992	Design of the central region of the superconducting cyclotron K800, Catania, Italy
ENSAR2	iii

1989 – 1991	Cyclotron studies – Design of the injection and extraction systems of a separated-sector superconducting cyclotron
1989 – present	Engineer, Commissariat à l'Énergie Atomique et aux Énergies Alternatives (CEA), GANIL, France
1987 – 1989 1985 – 1987 July 1985	Nuclear engineer – Design of nuclear fuel reloads for nuclear plants, Västerås, Sweden Nuclear engineer in the nuclear fuel reprocessing plant in La Hague, France Engineering Diploma (M.Sc.) of l'Ecole Nationale Supérieure d'Ingénieurs Electriciens de Grenoble (today PHELMA-Grenoble INP) in Energy and Nuclear Engineering

Publications

- Search for Superscreening Effects in a Superconductor, P. Ujic, F. de Oliveira Santos, M. Lewitowicz, et al., Phys. Rev. Lett. 110, 032501 (2013)
- Status of the SPIRAL2 Project, M. Lewitowicz, Acta Phys. Pol. B42, 877 (2011)
- The SPIRAL2 Project and experiments with high-intensity rare isotope beams, M. Lewitowicz, J. Phys.: Conf. Ser. 312 052014 (2011)
- Upgrade of the SPIRAL identification station for high-precision measurements of nuclear β decay, G.F. Grinyer et al., Nucl. Instr. Meth. A 741 18-25 (2014)
- Improved half-life determination and β delayed γ -ray spectroscopy for ¹⁸Ne decay, G.F. Grinyer et al., Phys. Rev. C 87 045502 (2013)

Projects

- FP7 SPIRAL2 Preparatory Phase (coordinator)
- FP7 ENSAR Integrating Activity (coordinator)
- FP7 CRISP cluster of research infrastructures
- FP7 ERC-StG-2013 Active Target and Time Projection Chamber (ACTAR TPC)
- FP6 EURISOL Design Study (coordinator)

4.1.2 INFN

Description

INFN (Istituto Nazionale di Fisica Nucleare) is an Italian public organisation carrying out research activity at four national laboratories and 20 divisions located at university physics departments. INFN conducts experimental and theoretical studies in the fields of subnuclear, nuclear, and astroparticle physics since 1951. Moreover, INFN promotes research applications in medicine, art preservation and environment protection. INFN has approximately 1900 employees divided roughly equally between scientific staff and technical and administrative staff.

In the nuclear physics field, basic and applied research is mainly conducted at LNL (Laboratori Nazionali di Legnaro - Padova; http://www.lnl.infn.it/) and at LNS (Laboratori Nazionali del Sud - Catania; http://www.lns.infn.it/). LNL and LNS avail of state-of-the-art heavy-ion accelerator complexes, the Tandem/PIAVE-ALPI of LNL and the Tandem and the superconducting cyclotron of LNS.

INFN has several expert groups actively working in basic and applied nuclear physics. In particular, there is recognised expertise for design, development and running of advanced accelerators (ECR ion sources, radiofrequency cavities) and large detection systems including electronics, data-acquisition and analysis. For more information see: <u>http://www.infn.it/</u>.

The main tasks of INFN in ENSAR2 are the coordination of TA LNL/LNS, NA NUSPIN and the participation in NA MediNet, NA GDS, JRA PASPAG, JRA PSeGe, JRA TheoS, JRA RESIST, JRA EURISOL and JRA TecHIBA.

Key person in charge of activities

Role in the consortium:	participant of JRA PSeGe work package	
Main scientific activity: experimental research in nuclear structure		
Name:	NAPOLI	
First Name:	Daniel Ricardo	
Date of birth:	October 16, 1955	
Place of birth:	Buenos Aires (Argentina)	
Nationality:	Italian-Argentinian	

ENSAR2

Gender:	male
2013 – present	Chair of the GAMMA Collaboration in Italy
2003 – present	Member of the Steering Committee of the GAMMAPOOL
2010 – present	Member of the AGATA Collaboration Council
2007 – 2013	Local Responsible of the GAMMA Collaboration at LNL, Italy
2002 – present	Senior Researcher, Istituto Nazionale di Fisica Nucleare, Italy
1991 – 2002	Researcher, Istituto Nazionale di Fisica Nucleare, Italy
1991 – 1989	Invited Scientist, Istituto Nazionale di Fisica Nucleare, Italy
1987 – 1989	Post-doc fellowship at LNL, INFN
1983 – 1987	Researcher in Physics at the Laboratorio Tandar, CNEA, Argentina
1983 – 1983	Physicist consultant at Vialco SA, Argentina
1982	Researcher in the Physics Group of Plantas Quimicas, CNEA, Argentina
1980 – 1982	Technical consultant at Techint SACI, Argentina

	 a: leader of NA NUSPIN work package b: experimental research in nuclear structure LENZI Silvia Italian female
2012 – present	Scientific Coordinator (spokesperson) of the AGATA (Advanced Gamma Tracking Array) experimental campaign at the GANIL French National Laboratory.
2008 – present	Member of the Study Group of the SPES project of INFN for the development and construction of a radioactive beam facility at the Legnaro National Laboratory.
2008 – present	Member of the Board of Directors of the Euro-School on Exotic Beams
2010 – present	Member of the AGATA Collaboration Council.
2013 – present	President of the "Commissione Didattica", Department of Physics and Astronomy, University of Padova
2004 – present	Associate Professor at the University of Padova, Italy
1995 - 2003	Researcher at the University of Padova, Italy
1994 – 1995	Assistant Research Professor at the Niels Bohr Institute, Copenhagen University
1987 – 1994	Winner of several fellowships in Argentina and Italy
1987	PhD in Physics, University of Buenos Aires, Argentina

Role in the consortium: leader of TA LNL-LNS work package

Main scientific activity	: experimental research in nuclear astrophysics
Name:	ROMANO
First Name:	Stefano
Date of birth:	July 14, 1960
Place of birth:	Messina (Italy)
Nationality:	Italian
Gender:	male
2014	Coordinator of the "Ionising and non-Ionising Radiation" second level Master, University
	of Catania
2013	Coordinator of the International PhD on Nuclear and Particle Astrophysics, University of
	Catania
2012 - 2014	Deputy of INFN/LNS Director for the management and organisation
2012 - 2014	Scientific Secretary of the Programme Advisory Committee (PAC) – INFN - LNS
2011	Associate Professor – Experimental Physics – University of Catania
2010	Member of the European Working Group on Nuclear Astrophysics - NuPECC
2007 - 2014	National Responsible of research project of INFN
2007 - 2014	Appointment of research at INFN - LNS
2004 - 2007	Local Responsible of research project of INFN
2002 - 2011	Researcher and Teacher in Experimental Physics – University of Catania
ENSAR2	\mathbf{v}

Publications

- AGATA-Advanced GAmma Tracking Array, S. Akkoyun et al. Nucl. Instr. Meth. A668, 26 (2012)
- Evidence for a spin-aligned neutron-proton paired phase from the level structure of ⁹²Pd, B. Cederwall et al. Nature 469, 69 (2011)
- M.A. Bentley and S.M. Lenzi: Review article: Coulomb energy differences between high-spin states in isobaric multiplets, Prog. Part. Nucl. Phys. 59, 497 (2007)
- S. M. Lenzi, F. Nowacki, A. Poves, and K. Sieja: Island of inversion around ⁶⁴Cr Phys. Rev. C 82, 054301 (2010)
- On the measurement of the ¹³C(alpha,n)¹⁶O s-factor at negative energies and its influence on the sprocess - La Cognata, M et al. Astrophysical journal; Volume: 777 - Issue: 2 Article Number: 143 (2013)

Projects

- FP7 SPIRAL2 Preparatory Phase
- FP7 ENSAR Integrating Activity
- FP6 EURONS Integrating Activity
- Since 2010, member of the AGATA Coordination Committee
- Since 2012, Scientific Coordination of the AGATA Physics Campaign at GANIL.

4.1.3 CERN

Description

CERN (European Organisation for Nuclear Research) is an international public research Organisation (http://home.web.cern.ch) which main area of research is the study of the fundamental constituents of matter and the forces acting between them, ISOLDE is one experimental infrastructure within the CERN complex of nuclear and particle physics experiments that also includes anti-proton experiments, relativistic heavy-ion physics, neutrino beams and, as the dominant activity, the LHC colliding beam programme. ISOLDE itself is a multidisciplinary activity where radioactive beams of up to 700different isotopes produced via the ISOL method (Isotope Separation On-Line) are delivered at low energy (60 keV) and post-accelerated beams that will start with 4.3 MeV/u in 2015 and be upgraded up to 10 MeV/u in the period of 2015-2017 as part of the HIE-ISOLDE project that contemplate both an upgrade of the energy as well a design study addressing improvement of beam quality and purity has finished in 2014 and the improvements will be implemented along the duration of this project.

The major part of the physics programme is within nuclear structure, but there are substantial activities within solid-state physics and biophysics as well as within fundamental physics and nuclear astrophysics.

CERN has close to 2500 employees out of which effectively about 40 FTE work on ISOLDE; most employees are technical and supportive staff.

The main tasks of CERN within ENSAR2 are: TA ISOLDE (coordinator), NA MediNet (participant), JRA RESIST (participant), JRA EURISOL (participant) and JRA TecHIBA (participant). ISOLDE/CERN has had experience in transnational access to its facility in earlier EU framework programmes. Furthermore, CERN has many years of experience with running advanced accelerator facilities, management of large collaborations and have world experts within accelerator techniques, data-acquisition systems, and detector set-ups, and ISOLDE is a world leader within the radioactive beam production and manipulation. Therefore, they can optimally fulfil the tasks they have been attributed within ENSAR. For more information see: http://isolde.web.cern.ch

Key person in charge of activities

Role in the consortium:	leader of TA ISOLDE work package
Main scientific activity: experimental research on nuclear structure	
Name:	GARCIA BORGE
First Name:	Maria Jose
Nationality:	Spanish
Gender:	female
2012 - 2016	ISOLDE leader and spokesperson of ISOLDE @CERN
2003 - 2011	Head of department
1996 – present	Leader of research group

1986 – present	Researcher at CSIC, Spain
1984 - 1986	Post-Doc fellow at ISOLDE@CERN
1002 1002	Doct Doc at the University of Arizona USA

1982 – 1983 Post-Doc at the University of Arizona, USA

May 1982 PhD in Physics, Univ. Complutense de Madrid

Publications

- Spins, Electromagnetic Moments and Isomers of ¹⁰⁷⁻¹⁰⁹Cd, D. T. Yordanov et al., Phys. Rev. Lett. 110 (2013) 192501
- Studies of pear-shaped nuclei using accelerated radioactive beams, L. P. Gaffney et al., Nature 497 (2013) 199
- Masses of exotic calcium isotopes pin down nuclear forces, F. Wienholtz et al., Nature 498 (2013) 346
- Collinear Resonance Ionization Spectroscopy of Neutron deficient Francium Isotopes, K.T. Flanagan et al., Phys. Rev. Lett 111 (2013) 212501
- 11 Be(βp), a quasi-free neutron decay?, K. Riisager et al., Phys. Lett. B 732 (2014) 305-308

Projects

- FP7 ENSAR Integrating Activity
- FP7 CRISP
- FP6 EURONS

4.1.4 JYU

The University of Jyväskylä (JYU) with its 7 faculties is one of the largest universities in Finland. The Department of Physics (JYFL) belongs to the Faculty of Mathematics and Science. Its research and education areas cover theoretical and experimental subatomic and materials physics and applications. The JYFL Accelerator Laboratory is a part of the Department of Physics. It offers broad range of instrumentation and a large variety of light and heavy-ion beams for basic research and applications. As a university laboratory, it provides an ideal environment for graduate students and young scientists for active participation in international experiments as well as in the design and construction of instrumentation. The JYFL Accelerator Laboratory has acted as a Marie Curie Training Site. It was awarded by the Academy of Finland a status of a Finnish Centre of Excellence (CoE) in Nuclear and Accelerator Based Physics for 2006-2011 and 2012-2017. Since 2005, it is recognised by the European Space Agency (ESA) as an official radiation test facility for space electronics. Its main task in ENSAR is to offer access within TA JYFL. It will coordinate JRA RESIST, where the IGISOL at JYFL will play a key role. JYFL's experience in ECR ion source developments is needed in WP NA MIDAS, which is led by JYFL. It is a partner in NA NuPIA in charge of organising training in nuclear techniques. The JYFL teams involved in the ENSAR Access, RTD and Net Working activities consist of around 70 employees including technicians, academic staff and 25 PhD students. For more information see: http://www.jyu.fi/accelerator.

Key persons in charge of activities

	leader of TA JYFL work package experimental research on nuclear structure JOKINEN Ari Finnish male
2014 – present 2012 – present 2011 – present 2006 – 2011 2005 – 2006 2003 – 2005 2002 – 2011 2001 – 2003 1996 – 1999 1994 – 1996	Nuclear Matter Programme leader, Helsinki Institute of Physics, Finland FAIR project leader, Helsinki Institute of Physics, Finland professor, University of Jyväskylä, Finland lecturer, University of Jyväskylä, Finland senior researcher, University of Jyväskylä, Finland ISOLDE project leader, Helsinki Institute of Physics, Finland project associate, CERN senior researcher, University of Jyväskylä, Finland fellow physicist, CERN

1994	PhD in Nuclear Physics, University of Jyväskylä, Finland
	leader of NA MIDAS work package experimental research on ion sources KOIVISTO Hannu Finnish male
2002 – present 1999 – 2002 1998 – 1999	Senior research assistant, Ion source group leader, University of Jyväskylä, Finland Scientist at the Academy of Finland Post-Doc at National Superconducting Cyclotron Laboratory/Michigan State University, USA
1998	PhD in Nuclear Physics, University of Jyväskylä, Finland
	leader of JRA RESIST work package experimental research on nuclear structure and ion beams MOORE Iain British male
2012 – present 2008 – present 2006 – 2013 2006 – 2013	University Lecturer, University of Jyväskylä, Finland Deputy Spokesperson of the laser spectroscopy project, LaSpec, for NuSTAR, FAIR, Germany Cyclotron beam time co-ordinator for JYFL-ACCLAB, Jyväskylä, Finland Scientific Secretary to the Programme Advisory Committee of the JYFL Accelerator
2006 - 2011 2004 - 2006 2001 - 2003 2002	Laboratory (JYFL-ACCLAB), University of Jyväskylä, Finland Senior researcher, University of Jyväskylä, Finland Researcher, University of Jyväskylä, Finland Post-Doc at Argonne National Laboratory, USA PhD in nuclear physics, University of Manchester, UK

Publications

- Accurate Q-value for the ¹¹²Sn decay and its implication for the search of the neutrino mass, S. Rahaman, et al., Phys. Rev. Lett. 103 (2009) 042501
- Precision mass measurements beyond ¹³²Sn: Anomalous behaviour of odd-even staggering of binding energies, J. Hakala, et al., Phys. Rev. Lett. 109 (2012) 032501
- H. Koivisto et al., Ionization Efficiency Studies with Charge Breeder and Conventional ECRIS Rev. Sci. Instr. 85, (2014), 02B917.
- H. Koivisto et al., The electron cyclotron resonance ion source with arc-shaped coils concept (Invited), Rev of Sci. Instr. 83, 02A312 (2012).
- M. Reponen, I.D. Moore et al., Gas jet studies towards an optimization of the IGISOL LIST method, Nucl. Instr. and Meth. A 635 (2011) 24

Projects

- FP7 ENSAR Integrating Activity
- ANDES (EURATOM)
- FP7 NuPNET ERA-NET
- FP6 EURISOL Design Study
- FP6 EURONS Integrating Activity

4.1.5 CNRS

Description

The Centre National de la Recherche Scientifique (National Centre for Scientific Research), CNRS is a government-funded research organisation, under the administrative authority of France's Ministry of Research. As the largest fundamental research organisation in Europe with an annual budget representing a quarter of French public spending on civil research, CNRS carries out research in all fields of knowledge and, in particular, in nuclear physics through one of its institutes: the National Institute of Nuclear and Particle Physics (IN2P3). IN2P3/CNRS's mission is to promote and coordinate the research activities in nuclear physics, high-energy physics and their applications. It coordinates programmes in these areas on behalf of CNRS and universities, in partnership with CEA. IN2P3/CNRS pursues front-line scientific research and participates in the education and instruction of (graduate) students and post-docs in preparing them for future careers in industry and academia. The 20 IN2P3 laboratories actively stimulate and participate in interdisciplinary fields of research, both within and outside of France. CNRS operates the state-of-the-art accelerator facilities GANIL in Caen (together with CEA/DSM) and ALTO of the "Nuclear Physics Institute" (IPN) in Orsay.

CNRS has had experience with trans-national access to its facilities in earlier EC framework programmes. Furthermore, each participating CNRS laboratory has several specialised services that do research in basic and applied nuclear science. The members of these groups have successful experience with running advanced accelerator facilities, management of large collaborations and are recognised experts in techniques related to exotic beam production targets and ion-source technology, innovative accelerator techniques, microelectronics, data-acquisition systems including fast sampling methods, simulation and construction of large detector set-ups. Therefore, they can optimally fulfil all tasks they have been attributed within ENSAR2, i.e. the coordination of TA ALTO, JRA TheoS, JRA EURISOL and JRA TecHIBA, and the participation in NA MIDAS, NA NUSPIN, NA MediNet, NA GDS, JRA PASPAG, JRA PSeGe and JRA RESIST.

Key persons in charge of activities

	leader of JRA TechHIBA work package : experimental research on nuclear structure AZAIEZ Faiçal French male
2010 – present 2010 – present 2009 – present 2005 – 2010 2006 – present May 1999 May 1984	Director of the Institut de Physique nucléaire (CNRS) – Orsay, France Coordinator of the ECOS network activity within ENSAR Member of the Nuclear Physics European Coordination Committee (NuPECC) Chairman of the European working group ECOS Member of the international steering Committee of the AGATA Habilitation à diriger des recherches (habilitation to supervise PhD research work), Institut de Physique Nucléaire, Orsay, France PhD, Institut de Physique Nucléaire, Orsay, France
	leader of JRA EURISOL work package : experimental research on nuclear reactions BLUMENFELD Yorick French male
2011 2008-2012 2006 2002 1998-1999 1997 1989-1990 1988	Promoted to Directeur de Recherche classe exceptionnelle, CNRS ISOLDE Physics Group Leader and Collaboration spokesperson at CERN Promoted to Directeur de Recherche 1st class Joliot Curie award of the French Physical Society Visiting Scientist, NSCL-Michigan State University Promoted to Directeur de Recherche, CNRS. Visiting scientist, Lawrence Berkeley Lab. Médaille de Bronze du CNRS (medal for best PhD thesis)
ENSAR2	ix

1987	Thèse d'état (PhD), Université d'Orsay, France: Peripheral reactions induced by 40Ar at intermediate energy: Giant resonances, High excitation energy structures and projectile
	fragmentation; advisor: Pr. J.C. Roynette
1982	Attaché de Recherche, CNRS, IPN-Orsay
1981	Thèse de troisième cycle, Université d'Orsay, France: Coincidences between Light Charged Particles and Heavy Fragments in the 40Ca + 40Ca reaction at 10 MeV/nucleon.
1978	Masters Degree in Physics, Université d'Orsay, France
Pole in the consortium	: leader of JRA TheoS work package
	: theoretical research on nuclear structure
Name:	LACROIX
First Name:	Denis
Nationality:	French
Gender:	male
Oct 2012 maccont	Mombar of the physics deportment (Theory Crown) IDN Organ Erence
Oct 2013 – present December 2010	Member of the physics department (Theory Group), IPN Orsay France "Habilitation à Diriger les Recherches" (habilitation to supervise PhD research work) on
December 2010	"Quantum nuclear many-body dynamics and related aspects"
May 2007 – Oct 2013	Member of the physics department, GANIL, France
2006 – 2007	Visiting Scientist, NSCL-Michigan State University
1999	Promoted to Chargé de Recherche CNRS
1999 – Mars 2006	Scientist in theory group of LPC-Caen, CNRS-ENSICAEN, France.
1999	PhD of Caen University on "Quantum and dissipative aspects for nuclear structure and
	reactions"
Role in the consortium:	: leader of TA ALTO work package
	: experimental research on nuclear structure and beam production
Name:	IBRAHIM
First Name:	Fadi
Nationality:	French
Gender:	male
2012 – present	Director of the Research Department at IPN Orsay
2012 – present 2010	Director of the Research Department at IPN Orsay Promoted to Director of Research at CNRS (equivalent to Professor)
	Director of the Research Department at IPN Orsay Promoted to Director of Research at CNRS (equivalent to Professor) Member of the scientific council of GANIL (France)
2010	Promoted to Director of Research at CNRS (equivalent to Professor)
2010 2007 – 2012	Promoted to Director of Research at CNRS (equivalent to Professor) Member of the scientific council of GANIL (France)
2010 2007 – 2012 2005 – present 2005	Promoted to Director of Research at CNRS (equivalent to Professor) Member of the scientific council of GANIL (France) SPIRAL2 Contact person at IPNO, France "Habilitation à Diriger les Recherches" (habilitation to supervise PhD research work) : "Etude et production des fragments de fission, de LOHENGRIN à ALTO"
2010 2007 – 2012 2005 – present	Promoted to Director of Research at CNRS (equivalent to Professor) Member of the scientific council of GANIL (France) SPIRAL2 Contact person at IPNO, France "Habilitation à Diriger les Recherches" (habilitation to supervise PhD research work) : "Etude et production des fragments de fission, de LOHENGRIN à ALTO" Beam Coordinator of the Tandem Facility in Orsay du Tandem d'Orsay
2010 2007 – 2012 2005 – present 2005 2002	Promoted to Director of Research at CNRS (equivalent to Professor) Member of the scientific council of GANIL (France) SPIRAL2 Contact person at IPNO, France "Habilitation à Diriger les Recherches" (habilitation to supervise PhD research work) : "Etude et production des fragments de fission, de LOHENGRIN à ALTO" Beam Coordinator of the Tandem Facility in Orsay du Tandem d'Orsay Scientific coordinator of the ALTO project
2010 2007 – 2012 2005 – present 2005	Promoted to Director of Research at CNRS (equivalent to Professor) Member of the scientific council of GANIL (France) SPIRAL2 Contact person at IPNO, France "Habilitation à Diriger les Recherches" (habilitation to supervise PhD research work) : "Etude et production des fragments de fission, de LOHENGRIN à ALTO" Beam Coordinator of the Tandem Facility in Orsay du Tandem d'Orsay Scientific coordinator of the ALTO project Responsable of the PARRNe programme for the production of neutron rich exotic nuclei at
2010 2007 – 2012 2005 – present 2005 2002	Promoted to Director of Research at CNRS (equivalent to Professor) Member of the scientific council of GANIL (France) SPIRAL2 Contact person at IPNO, France "Habilitation à Diriger les Recherches" (habilitation to supervise PhD research work) : "Etude et production des fragments de fission, de LOHENGRIN à ALTO" Beam Coordinator of the Tandem Facility in Orsay du Tandem d'Orsay Scientific coordinator of the ALTO project Responsable of the PARRNe programme for the production of neutron rich exotic nuclei at the Tandem of Orsay, France
2010 2007 - 2012 2005 - present 2005 2002 1999 1995 - 1998	Promoted to Director of Research at CNRS (equivalent to Professor) Member of the scientific council of GANIL (France) SPIRAL2 Contact person at IPNO, France "Habilitation à Diriger les Recherches" (habilitation to supervise PhD research work) : "Etude et production des fragments de fission, de LOHENGRIN à ALTO" Beam Coordinator of the Tandem Facility in Orsay du Tandem d'Orsay Scientific coordinator of the ALTO project Responsable of the PARRNe programme for the production of neutron rich exotic nuclei at the Tandem of Orsay, France Researcher, CNRS, Grenoble, France
2010 2007 - 2012 2005 - present 2005 2002 1999 1995 - 1998 1995	Promoted to Director of Research at CNRS (equivalent to Professor) Member of the scientific council of GANIL (France) SPIRAL2 Contact person at IPNO, France "Habilitation à Diriger les Recherches" (habilitation to supervise PhD research work) : "Etude et production des fragments de fission, de LOHENGRIN à ALTO" Beam Coordinator of the Tandem Facility in Orsay du Tandem d'Orsay Scientific coordinator of the ALTO project Responsable of the PARRNe programme for the production of neutron rich exotic nuclei at the Tandem of Orsay, France Researcher, CNRS, Grenoble, France Promoted to Chargé de Recherche CNRS
2010 2007 - 2012 2005 - present 2005 2002 1999 1995 - 1998 1995 1994 - 1995	Promoted to Director of Research at CNRS (equivalent to Professor) Member of the scientific council of GANIL (France) SPIRAL2 Contact person at IPNO, France "Habilitation à Diriger les Recherches" (habilitation to supervise PhD research work) : "Etude et production des fragments de fission, de LOHENGRIN à ALTO" Beam Coordinator of the Tandem Facility in Orsay du Tandem d'Orsay Scientific coordinator of the ALTO project Responsable of the PARRNe programme for the production of neutron rich exotic nuclei at the Tandem of Orsay, France Researcher, CNRS, Grenoble, France Promoted to Chargé de Recherche CNRS Assistant professor at University Paris XI, France
2010 2007 - 2012 2005 - present 2005 2002 1999 1995 - 1998 1995	Promoted to Director of Research at CNRS (equivalent to Professor) Member of the scientific council of GANIL (France) SPIRAL2 Contact person at IPNO, France "Habilitation à Diriger les Recherches" (habilitation to supervise PhD research work) : "Etude et production des fragments de fission, de LOHENGRIN à ALTO" Beam Coordinator of the Tandem Facility in Orsay du Tandem d'Orsay Scientific coordinator of the ALTO project Responsable of the PARRNe programme for the production of neutron rich exotic nuclei at the Tandem of Orsay, France Researcher, CNRS, Grenoble, France Promoted to Chargé de Recherche CNRS

- High Intensity Stable Ions beams in Europe: the ECOS report (edited by NuPECC; http://www.nupecc.org/ecos/ECOS-Final.pdf)
- Stochastic dynamic beyond mean-field, Denis Lacroix and Sakir Ayik, Eur. Phys. J. A 50, 95 (2014). (Review Article)
- Radioactive Ion Beam Facilities in Europe, Y. Blumenfeld; Nucl. Instr. Meth. B 266 (2008) 4074
- EURISOL Design Study: Towards an ultimate ISOL facility for Europe, Y. Blumenfeld, P. Butler, J. Cornell, G. Fortuna and M. Lindroos; Int. Journal of Mod. Phys. E 18 (2009) 1960
- Probing nuclear structures in the vicinity of ⁷⁸Ni with β- and βn-decay spectroscopy of ⁸⁴Ga, K. Kolos, D. Verney, F. Ibrahim, et al., Phys. Rev. C 88, 047301

ENSAR2

Projects

- FP7 SPIRAL2 Preparatory Phase
- FP7 ENSAR Integrating Activity
- FP7 NuPNET ERA-net
- FP6 EURISOL Design Study
- FP6 EURONS Integrating Activity

4.1.6 GSI

Description

GSI operates a large accelerator complex consisting of the linear accelerator UNILAC, the heavy-ion synchrotron SIS and the experiment storage-cooler ring ESR. Ions of all elements, from hydrogen to uranium, can be accelerated up to energies of 1-2 A.GeV, highly ionised up to bare uranium, also secondary beams of unstable nuclei or secondary pions are available. The accelerators are complemented by technically advanced experimental facilities as well as a high-energy (kJ), high power (PW) laser system Phelix, which altogether offer outstanding opportunities for current and future research in the fields of hadron and nuclear physics, atomic physics, dense plasma research, material science, biophysics and radiation medicine.

Accelerators: The GSI accelerator complex provides ion beams of all stable elements up to uranium with energies from the Coulomb barrier up to 2 A.GeV. In addition, secondary beams of unstable nuclei are available as well as beams of highly ionised atoms up to bare uranium and beams of secondary pions. As a further option, secondary pion beams can be delivered at momenta of 0.5 GeV/c to 2.5 GeV/c. Several experiments can be performed in parallel, using different ions.

UNILAC, a 120m linear accelerator, provides intense ion beams (p to U) at energies up to 11.4 A.MeV. The UNILAC serves as an injector to the synchrotron SIS.

SIS, the heavy-ion synchrotron with 216 m circumference and a maximum bending power of 18 Tm accelerates particles of p to U up to 2 A.GeV.

FRS, a 75m Projectile Fragment Separator, provides unstable isotopes of all elements up to uranium.

In the ESR (Experimental Storage Ring), stable or radioactive ion beams can be stored and cooled at energies up to 0.56 A.GeV (for U).

The pion-beam facility provides pion-beams in the momentum range of 0.5 to 2.5 GeV/c.

Experimental facilities: GSI offers various stations for nuclear, atomic, plasma physics and material science experiments at the UNILAC and the SIS accelerators or the Experimental Storage Ring ESR of interest for the ENSAR community

- FRS large in-flight projectile fragment separator for production and in-beam separation of nuclei far off stability
- R3B Relativistic Radioactive Reaction Experiment to study high-lying collective states and complete kinematics break-up reactions of exotic nuclei
- SHIP spectrometer velocity filter for separation and detection of super-heavy elements
- SHIPTRAP Penning trap for nuclear structure and atomic physics studies on very heavy nuclei/atoms
- HITRAP ion trap for atomic physics and nuclear structure studies on heavy, highly-charged ions at rest
- TASCA Transactinide separator and chemistry apparatus to study single ion chemistry of super heavy ions
- In-Beam experiments at the ESR equipped with: Schottky mass spectroscopy; time-of-flight mass spectroscopy using the isochronous operation mode of the ring; internal gas-jet target and detector system; various X-ray and position sensitive particle detectors; collinear laser spectroscopy system,
- PHELIX high power, high energy laser for plasma physics experiments
- Two experimental stations for dense plasma research allowing the combined application of intense ion and PHELIX laser beams for plasma generation and diagnosis
- M-branch three beam lines for materials research with in situ characterisation of irradiated samples (SEM, XRD, FTIR, UV-Vis, RGA, etc.)
- Various experimental stations for UNILAC or SIS experiments

Nature of user facility: With about 1300 users (approx. 1100 external), GSI is a user facility for the international science community.

Since the 3rd Framework Programme of the European Union, GSI has been recognised as a large scale European research infrastructure and has received EC funding respectively.

ENSAR2

Future: GSI, together with national and international partner institutions, is planning the construction of the FAIR Facility for Antiproton and Ion Research. A superconducting double-synchrotron SIS100/300 with a circumference of about 1,100 meters and with magnetic rigidities of 100 and 300 Tm, respectively, is at the heart of the FAIR accelerator facility. Following an upgrade for high intensities, the existing GSI accelerators UNILAC and SIS18 will serve as injectors. Attached to the large double-synchrotron SIS100/300 is a complex system of storage-cooler rings and experiment stations including a superconducting nuclear fragment separator (Super FRS) and an antiproton production target. FAIR will supply radioactive ion beams and antiproton beams with unprecedented intensity and quality. Moreover, the facility is designed to provide particle energies 20-fold higher compared to those achieved so far at GSI (up to 35AGeV for U92+). A further important feature of the FAIR accelerator facility is that, due to the intrinsic cycle times of the accelerator and storage-cooler rings, up to four research programmes can be run in a truly parallel mode. This allows, in a very efficient and cost-effective way, a rich and multidisciplinary research programme to be conducted covering a broad spectrum of research fields such as: QCD studies with cooled beams of antiprotons; QCD-Matter and QCD-Phase Diagram at highest baryon density; nuclear structure and nuclear astrophysics investigations with nuclei far off stability; precision studies on fundamental interactions and symmetries; high density plasma physics; atomic and material science studies; radio-biological investigations and other application oriented studies. First operation of the FAIR facility is scheduled for 2019. Until 2017 user operation at GSI is strongly reduced to allow for accelerator upgrades and re-building of the facility.

The main tasks of GSI within ENSAR are to coordinate TA GSI, NA NuSPRA, and to participate in NA MIDAS, NA NUSPIN, NA MediNet, JRA PSeGe, JRA PASPAG and JRA RESIST.

Key persons in charge of activities

Role in the consortium: main contact of GSI for the ENSAR2 project

Main scientific activity:	Experimental research on nuclear structure
Name:	SCHEIDENBERGER
First Name:	Christoph
Nationality:	German
Gender:	male
2007 – present	Leading Scientist at GSI, Germany
2007 – present	Deputy Research Director, NUSTAR, GSI, Germany
2007 – present	Full professor (W3) for Experimental Nuclear Physics, head of IONAS group, JLU
-	Giessen, Germany
2011	Master of Management
2007 - 2010	Helmholtz-Akademie für Führungskräfte
2005	Habilitation, JLU Giessen, Germany
1994	PhD, JLU Giessen, Germany
	-

Role in the consortium: leader of TA GSI work package

Main scientific activity: experimental research on relativistic nuclear collisions	
Name:	LEIFELS
First Name:	Yvonne
Nationality:	German
Gender:	female
2001 – present	Staff Scientist, Gesellschaft für Schwerionenforschung (GSI), Darmstadt
1997 – 2001	Research Stipend of the Margarete-von-Wrangell Stiftung at the University of
	Heidelberg
1995 – 1997	Scientific Employee, University of Heidelberg
1993 – 1995	Scientific Employee, Gesellschaft für Schwerionenforschung (GSI), Darmstadt
1993	Doctoral degree in physics, University of Bochum, Germany
1993	Prize of the University of Bochum for doctoral thesis
1989 - 1993	Employment as doctoral student, University of Bochum
1988 – 1989	Scientific Employee, University of Bochum
1988	Diploma, Physics Faculty, University Bochum, Germany

Publications

- Spectroscopy of Element 115 Decay Chain, D. Rudolph et al., Phys. Rev. Lett. 111, 112502 (2013).
- Anti-analog giant dipole resonances and the neutron skin of nuclei, Krasznahorkay et al., Phys. Lett. B 720 (2013) 428.
- First experimental results of a cryogenic stopping cell with short-lived, heavy uranium fragments produced at 1000 MeV/u, S. Purushothaman et al., Euro. Phys. Lett. A 104 42001 (2013)
- Few body quantum dynamics of high-Z ions studied at the future relativistic HESR storage ring, S. Hagman et al., Phys. Scr. 2013 (2013) 014086
- The FIRST experiment at GSI, R. Pleskac et al., Nucl. Instr. Meth. A 678 (2012) 130

Projects

- FP7 FAIR Preparatory Phase
- FP7 SPIRAL2 Preparatory Phase
- FP7 ENSAR Integrating Activity
- FP7 CRISP cluster of research infrastructures
- FP7 NuPNET ERA-net

4.1.7 RUG

Description

The KVI - Centre for Advanced Radiation Technology is a research institute reporting directly to the Executive Board of the University of Groningen. The mission of the KVI - Centre for Advanced Radiation Technology (KVI-CART) is to perform basic research on subatomic and astroparticle physics and application-driven research on accelerator physics and physics in medicine. We work, in close collaboration with the scientific community, healthcare and industry, on long-term solutions for science and society. Through the development of state-of-the-art detection techniques, KVI-CART fosters the cross-fertilisation between basic and application-driven research. KVI-CART educates young researchers in physics and medical technology at BSc, M.Sc. and Ph.D. level. KVI-CART possesses a cyclotron for intermediate-energy physics and applied-physics research, and technical departments ranging from mechanical to electronics to computer technology.

The main tasks of KVI in ENSAR2 are the coordination of TA KVI-CART and JRA SATNuRSE and the participation in NA MIDAS and NA MediNet.

Key persons in charge of activities

	scientific representative of RUG experimental research on nuclear physics applications for medicine DENDOOVEN Peter Belgian male
2011 - present	KVI-CART representative on the board of the FANTOM international research school for Fundamental and Applied Nuclear and aTOMic physics
2011 - present	Associate professor, KVI–CART, University of Groningen, the Netherlands
2007 - 2011	Assistant professor, KVI–CART, University of Groningen, the Netherlands
2001 - 2006	Senior technical-scientific researcher, KVI–CART, University of Groningen, the Netherlands
1994 - 2001	Senior researcher, University of Jyväskylä, Finland
1992 – 1994	Post-Doc at Lawrence Livermore National Laboratory, USA
1992	Ph.D. in Physics, University of Leuven, Belgium

	leader of the JRA SATNuRSE : experimental research on nuclear physics KALANTAR-NAYESTANAKI Nasser Dutch male
1993 – present	Kernfysisch Versneller Instituut (KVI), the Netherlands Assistant Professor in the Physics department (1993-2000), Associate Professor in the Physics department (2000-2004), Professor in the Physics department (2004-present), Programme leader of the GSI-KVI activities (2006-present), Group leader of the Nuclear Structure group at KVI (2007-2008), Group leader of the Nuclear and Hadron Physics group at KVI (2008-present)
1989 – 1992	Free University, Amsterdam, the Netherlands Staff member (tenured) of the experimental nuclear physics group, In charge of Monte Carlo simulations for Hadron detectors, Member of computer committees in the department and at NIKHEF-K.
1986 – 1989	NIKHEF-K, the Netherlands Post-doctoral Research Associate in the electron-scattering group
1987	PhD in Physics, Massachusetts Institute of Technology (MIT), USA

Role in the consortium: leader of the TA KVI-CART

Main scientific activity:	accelerator physics and technology
Name:	BRANDENBURG
First Name:	Sytze
Nationality:	Dutch
Gender:	male
2014 – present	member management team KVI-Centre for Advanced Radiation Technology
2010 – present	head medical physics research group
2007 – present	extraordinary professor in accelerator physics, Faculty of Mathematics and Natural Sciences, University of Groningen, the Netherlands
1999 - 2007	member management team KVI
1999 – present	head accelerator operations and research group
1999 – present	senior research scientist / programme leader, Kernfysisch Versneller Instituut (KVI), Groningen, the Netherlands
1996 – 1998	deputy head accelerator operations and research group coordinator application directed research
1994 – 1996	deputy head installation and commissioning team AGOR cyclotron
1986 – 1994	secondment at Institut de Physique Nucléaire, Orsay, France in the framework of the construction of the super-conducting cyclotron AGOR
1985 - 1998	research scientist, Kernfysisch Versneller Instituut (KVI), Groningen, the Netherlands
1985	PhD in Mathematics and Natural Science, University of Groningen, the Netherlands

Publications

- First experimental results of a cryogenic stopping cell with short-lived, heavy uranium fragments produced at 1000 MeV/u, S. Purushothaman, et al., Europhys. Lett. 104 (2013) 42001
- New stopping cell capabilities: RF carpet performance at high gas density and cryogenic operation, M. Ranjan, et al., Europhys. Lett. 96 (2011) 52001
- LaBr3:Ce and SiPMs for time-of-flight PET: achieving 100 ps coincidence resolving time, D.R. Schaart, S. Seifert, R. Vinke, H.T. van Dam, P. Dendooven, H. Löhner, F.J. Beekman, Phys. Med. Biol. 55 (2010) N179-N189
- Optimizing the timing resolution of SiPM sensors for use in TOF-PET detectors, R. Vinke, H. Löhner, D.R. Schaart, H.T. van Dam, S. Seifert, F.J. Beekman and P. Dendooven, Nucl. Instr. Meth. A 610 (2009) 188-191

• Extraction of radioactive positive ions across the surface of superfluid helium: A new method to produce cold radioactive nuclear beams, W.X. Huang, P. Dendooven, K. Gloos, N. Takahashi, J.P. Pekola, J. Äystö, Europhys. Lett. 63 (2003) 687–693

Projects

- FP7 SPIRAL2 Preparatory Phase
- FP7 ENSAR Integrating Activity
- NUSTAR: collaboration of GSI-FAIR on nuclear structure, astrophysics and reactions
- EXL: collaboration of ring experiments at GSI-FAIR
- ESA Office of Science Payloads and Advanced Concepts: "Radiation damage studies of active sensors and components"

4.1.8 IFJ PAN

Description

The Niewodniczanski Institute of Nuclear Physics of the Polish Academy of Sciences (Instytut Fizyki Jądrowej im. H. Niewodniczańskiego Polskiej Akademii Nauk - IFJ PAN), established in 1955, is a public research institute. The pursued research is aimed at explaining the structure of matter from microscopic to cosmic scales, through experiments and/or application of theoretical methods. The activity extends from both theoretical and experimental research, concerning the fields of particle physics and astrophysics, nuclear and strong-interactions physics, via condensed-matter physics, to interdisciplinary and applied research. The Institute has a staff of over 400 persons, including 40 full professors, 30 associate professors and over 100 post-docs. The International Post-Graduate Course at IFJ PAN has at present 50 students from universities of several countries. The Institute is pursuing an active cooperation with Polish universities which concerns research as well as education processes, and with leading institutes worldwide. Each year the Institute hosts international and national scientific conferences.

The National Cyclotron Laboratory (NLC) is unique cyclotron facility in Poland operating a double site infrastructure: at the Heavy Ion Laboratory (SLCJ) of the University of Warsaw and at the Cyclotron Centre Bronowice (CCB), the proton-therapy and basic research facility of the Institute of Nuclear Physics Polish Academy of Sciences in Kraków. NLC is a consortium formed to conduct basic research and applications on 4 cyclotrons: two at SLCJ (the K=160 isochronous heavy-ion cyclotron and the high-intensity proton-deuteron PET K=16.5 cyclotron), and two at CCB (the 60 MeV light-ion cyclotron AIC-144 and the new Proteus-235 proton cyclotron). The consortium agreement was signed on the 4th of April 2010 by the Rector of the University of Warsaw and the Director General of the Institute of Nuclear Physics of the Polish Academy of Sciences. The nuclear physics research programme is complementary to the programmes of large-scale European RIBs. The investigations carried out in Warsaw and Kraków are also in many aspects complementary - at CCB high-energy proton beam is available while at SLCJ beams of heavier nuclei from boron to argon can be accelerated. The main tasks of IFJ PAN in ENSAR2 are the co-coordination of TA NLC and the participation in NA MediNet, JRA PASPAG and JRA EURISOL.

Key person in charge of activities

Role in the consortium: co-leader of TA NLC

Main scientific activity: Experimental research on nuclear structure and reactions

What is serentifie detrying	. Experimental research on nuclear structure and reactions
Name:	MAJ
First Name:	Adam
Nationality:	Polish
Gender:	male
2013	Scientific Director of the Niewodniczanski Institute of Nuclear Physics, Kraków, Poland
2010 - 2012	Technical Director of the Niewodniczanski Institute of Nuclear Physics, Kraków, Poland
2009 - 2013	Head of the Division of Nuclear Physics and Strong Interactions at the Institute of Nuclear
	Physics, Kraków, Poland
2006	State nominated Professor, Warsaw, Poland
2003 - 2009	Head of the Department of the Structure of Nucleus at the Institute of Nuclear Physics,
	Kraków
2001 - 2006	Associated professor the Inst. of Nuclear Physics, Krakow, Poland
2001	Habilitation: Niewodniczanski Institute of Nuclear Physics, Krakow, Poland
1996	Visiting Professor in the Niels Bohr Institute, Copenhagen, Denmark

1989 – 1990	Post-doc position in the Niels Bohr Institute, Copenhagen, Denmark
1988 - 2001	Lecturer (adjunct) at the Institute of Nuclear Physics, Krakow
1988	Ph. D.: Institute of Nuclear Physics, Kraków, Poland

Publications

- Gamma-decay of the GDR in the GEMINI++, M. Ciemala, M. Kmiecik, M. Krzysiek, A. Maj, K. Mazurek, R. Charity, D. Mancusi, Acta Phys. Pol. B44, 611 (2013)
- Lifetime Measurements of Short Lived States in ⁶⁹As, M. Matejska-Minda et al., Acta Phys. Pol. B45, 235 (2014)
- Study of the soft dipole modes in ¹⁴⁰Ce via inelastic scattering of ¹⁷O, M. Krzysiek et al., Phys. Scr. 89, 054016 (2014)
- Gamma Spectroscopy of Neutron-rich Nuclei with A = 100 Produced by Cluster Transfer Reactions at REX-ISOLDE, S. Bottoni et al., Acta Phys. Pol. B45, 343 (2014)
- Isospin Character of Low-Lying Pygmy Dipole States in ²⁰⁸Pb via Inelastic Scattering of ¹⁷O Ions F.C.L. Crespi et al., Phys. Rev. Lett. 13, 012501 (2014)

Projects

- FP7 ENSAR Integrating Activity
- FP7 SPIRAL2PP
- Member of the NUSTAR Council in GSI, Darmstadt, Germany;
- PARIS project leader
- Member of NUPECC

4.1.9 UNIWARSAW

Description

University of Warsaw is a leading public research and education organisation in Poland. It comprises 19 faculties spanning a wide range of science and humanities. The Faculty of Physics is composed of four Institutes: Experimental and Theoretical Physics as well as Astronomy and Geophysics. The Faculty teaches about 600 B.Sc. and M.Sc. students and has the graduate (Ph.D.) School attended by about 100 students.

Several branches of physics are very strongly represented in the Faculty, such as particle, nuclear, condensed matter, and solid-state physics. The University also manages the Heavy Ion Laboratory (HIL), which operates the K=160 heavy-ion cyclotron, which is a unique device not only in Poland, but also in Central Europe.

At the University of Warsaw there are several important experimental groups conducting research in nuclear structure and heavy-ion physics. They have large and successful experience in nuclear spectroscopy, especially in the domain of exotic nuclei. Life-time Coulex measurements are a trademark of the experimental group at HIL, which also developed the world-standard numerical code GOSIA used in such experiments. Nuclear structure theory group at the University of Warsaw constitutes one of the most active and experienced centres of research specialising in predicting properties of nuclei far from stability.

The National Cyclotron Laboratory (NLC) is unique cyclotron facility in Poland operating a double site infrastructure: at the Heavy Ion Laboratory (SLCJ) of the University of Warsaw and at the Cyclotron Centre Bronowice (CCB), the proton-therapy and basic research facility of the Institute of Nuclear Physics Polish Academy of Sciences in Kraków. NLC is a consortium formed to conduct basic research and applications on 4 cyclotrons: two at SLCJ (the K=160 isochronous heavy-ion cyclotron and the high-intensity proton-deuteron PET K=16.5 cyclotron), and two at CCB (the 60 MeV light-ion cyclotron AIC-144 and the new Proteus-235 proton cyclotron). The consortium agreement was signed on the 4th of April 2010 by the Rector of the University of Warsaw and the Director General of the Institute of Nuclear Physics of the Polish Academy of Sciences. The nuclear physics research programme is complementary to the programmes of large-scale European RIBs. The investigations carried out in Warsaw and Kraków are also in many aspects complementary - at CCB high-energy proton beam is available while at SLCJ beams of heavier nuclei from boron to argon can be accelerated.

The main tasks of UNIWARSAW in ENSAR2 are the co-coordination of TA NLC and the participation in NA MediNet, NA NuPIA, JRA PASPAG, JRA EURISOL and JRA TecHIBA.

Key person in charge of activities

Role in the consortium: co-leader of TA NLC

Main scientific activity: experimental research on nuclear reactions

Wain scientific activity: experimental research on nuclear reactions		
Name:	RUSEK	
First Name:	Krzysztof	
Nationality:	Polish	
Gender:	male	
2009 – present	Director, Heavy Ion Lab. University of Warsaw, Warsaw, Poland	
2004 - 2005	Visiting professor, Universidad de Huelva, Huelva, Spain	
1999 – 2009	Associate professor, The Andrzej Sołtan Institute for Nuclear Studies, Warsaw, Poland	
1992 – 1993	Research fellow, The University of Birmingham, Birmingham, UK,	
1987 – 1988	Scientific collaborator, Max-Planck-Institut fuer Kernphysik, Heidelberg, Germany	
1983 – 1999	Adiunkt, the Andrzej Sołtan Institute for Nuclear Studies, Warsaw, Poland,	
1982	Adiunkt, Institute of Nuclear Research, Warsaw, Poland,	
1980 - 1981	Scientific collaborator, Max-Planck-Institut fuer Kernphysik, Heidelberg, Germany	
1980	PhD in Nuclear Physics, University of Warsaw, Poland	

Publications

- Elastic and inelastic scattering of ⁶Li + ¹⁸O versus ⁷Li + ¹⁸O and ⁶Li + ¹⁶O, Rudchik, A.T., et al. Nucl. Phys. A 922, pp. 71-83 (2014)
- GLORIA: A compact detector system for studying ion reactions using radioactive beams, G. Marquinez-Duran, L. Acosta, R. Berjillos, J.A. Duenas, J.A. Labrador, K. Rusek, A.M. Sanchez-Benitez, I. Martel. Nucl. Instr. Meth. A 755,pp 69-77 (2014)
- Weak channels in backscattering of ²⁰Ne on ^{nat}Ni, ¹¹⁸Sn, and ²⁰⁸Pb, E. Piasecki et al., Phys. Rev. C85, 054604
- ¹²⁸Cs as the Best Example Revealing Chiral Symmetry Breaking, E. Grodner et al., Phys. Rev. Lett. 97, 172501
- M. Łyczko et al. Nucl. Med. Rev. 15B, 1

Projects

- FP7 SPIRAL2 Preparatory Phase
- FP7 ENSAR Integrating Activity

4.1.10 IFIN-HH

Description

IFIN-HH, or the National Institute for Physics and Nuclear Engineering, located in Bucharest-Magurele, is a public institution funded from public funds, "dedicated to the research and development in physical and natural sciences, mainly Nuclear Physics and Nuclear Engineering, and in related areas including Astrophysics and Particle Physics, Field Theory, Mathematical and Computational Physics, Atomic Physics and Physics of Condensed Matter, Life and Environmental Physics. In all these fields, IFIN-HH conducts theoretical and experimental research" (according to its mission statement; see http://nipne.ro). It is recognised as one of the visible research institutions for research in low and intermediate energy nuclear physics in Europe. With its staff over 700 and a budget of about 35M euros (2013), is the largest research institute in Romania, as personnel, assets, publications, results and international prestige.

The main tasks of IFIN-HH in ENSAR2 are the coordination of TA IFIN/ELI and the participation in JRA PASPAG.

Key persons in charge of activities

	0
Role in the consortium:	leader of TA IFIN/ELI
Main scientific activity:	Experimental research on nuclear astrophysics
Name:	TRACHE
First Name:	Livius Marian
Nationality:	Romanian
Date of birth:	December 10, 1952
Place of birth:	Padureti, Romania
Gender:	male
ENSAR2	xvii

2012 - present	Scientific Director and Research Scientist gr. I, IFIN-HH, Romania
1993 – present	Research scientist, Texas A&M University, USA
1982 - 1983	Research fellow of the Bundesministerium fuer Forschung und Technologie Bonn,
	Germany
1978 – 1998	Physicist and Research Scientist gr. III, then II, IFIN-HH, Romania
1987	PhD in physics, University of Bucharest, Romania
1976 – 1978	Physicist, Institute for Research in Electrotechnics (ICPE) Bucharest, Romania

A versatile physicist with over 35 years experience of work in several nuclear physics laboratories in Romania and abroad in Germany, Russia, The Netherlands and United States for over half of his career. Research in experimental nuclear physics, with contributions in *nuclear structure*, in *nuclear astrophysics*, and in reactions between heavy ions, including reactions with *radioactive nuclear beams*. Has developed theoretical models needed to describe the nuclear structure studied, and for new indirect methods for nuclear astrophysics. Experienced in equipment design and construction and also in applied nuclear physics, ranging from the analysis of macro elements (at percent level) and trace elements (at or under part per million level) in archaeological material and in semiconductors using atomic and nuclear methods (XRF, PIXE, neutron activation, proton or deuteron activation), to the detection of nuclear radiation. Lead a nuclear structure group in the Institute for Physics and Nuclear Engineering (IFIN) in Bucharest, Romania from 1983 to 1998. Had in the past and has currently approved experiments in laboratories in Germany, The Netherlands, Czech Republic, Italy, France and Japan. Experienced working with large experimental devices or arrangements, like magnetic spectrometers and multi-detectors.

Publications

- Asymptotic normalization coefficient of ⁸B from breakup reactions and the S₁₇ astrophysical factor, L. Trache, F. Carstoiu, C.A. Gagliardi, R.E. Tribble, Phys. Rev. Lett. 87, 271102 (2001).
- Breakup of ⁸B and the S₁₇ astrophysical factor re-examined, L. Trache, F. Carstoiu, C.A. Gagliardi and R. E. Tribble, Phys. Rev. C 69, 032802(R) (2004).
- Asymptotic normalization coefficients for ⁸B -> ⁷Be+p from a study of ⁸Li -> ⁷Li+n, Trache L et al., Phys. Rev. C 67, 062801 (2003).
- Experimental study of beta-delayed proton decay of ²³Al for nucleosynthesis in novae, A Saastamoinen, L. Trache et al., Phys. Rev. C 83, 045808 (2011).
- Livius Trache and Paula Gina Isar (eds.), Proceedings of the Carpathian Summer School of Physics 2012, Sinaia, Romania, 24 June 7 July 2012. American Institute of Physics Conference Proceedings, vol. 1498, Melville, NY, Dec. 2012.

Projects

- FP7 ENSAR Integrating Activity
- FP7 SPIRAL2 PP
- FP7 CRISP
- FP6 EURONS

4.1.11 FBK

Description

The legal entity for this work package is Fondazione Bruno Kessler (FBK). Its legal headquarter is located in Trento, Via S. Croce, no. 77 – tax code and VAT reg. no. 02003000227. The Secretary General of the Foundation is Eng. Andrea Simoni, authorised pursuant to the power of attorney, authenticated by notary public Paolo Piccoli in Trento on January 18th, 2013, file no. 67.701 / 17.508 registered in Trento on January 22nd, 2013 under no. 910, S. 1T.

FBK is an internationally recognised Research Foundation, conducting research in the areas of Information Technologies, Advanced Materials and Microsystems and Frontiers of Physics. The focus is on applied and basic research aimed at resolving real-world problems, driven by the need for technological innovation in society and industry. In addition, FBK carries out its mission by disseminating and publishing results, and transferring technology to companies and public entities. FBK carries out basic research in co-operation with universities and research centres, and applied research in cooperation with major companies, as well as with small to medium-sized enterprises. ECT*, the European Centre for Theoretical Studies in Nuclear Physics and Related Areas, is an institutional part of FBK and operates within the administrational frame of FBK.

The main task of ECT* in ENSAR2 is the coordination of TA ECT*.

Key person in charge of activities

Role in the consortium	: leader of TA ECT*
Main scientific activity	: theoretical research on nuclear and hadronic matter
Name:	WEISE
First Name:	Wolfram
Nationality:	German
Gender:	male
2012 - present	Director, European Centre for Theoretical Studies in Nuclear Physics and Related Areas
	(ECT*), Trento, Italy
2012 – present	Professor Emeritus, Technical University of Munich
2012 – present	Visiting Senior Scientist, RIKEN, Japan
2010	Emilio Segre Distinguished Lecturer, University of Tel Aviv, Israel
2007 - 2009	Vice Chair (Prodekan), Faculty of Physics, Technical University of Munich
2007	Giulio Racah Memorial Lecturer, the Hebrew University of Jerusalem, Israel
2001 - 2004	Director, European Centre for Theoretical Studies in Nuclear Physics and Related Areas
	(ECT*), Trento, Italy
2002	JSPS Research Fellow Award, Japan Society for the Promotion of Science
2000 - 2001	Dean of Studies (Studiendekan), Faculty of Physics, Technical University of Munich
1995	A.v. Humboldt - J.C. Mutis Award for Scientific cooperation with Spain
1994 – present	Professor of Theoretical Physics, Chair for Applied Quantum Field Theory, Technical
	University of Munich
1991 – 1996	Adjunct Professor, NORDITA, Copenhagen
1987 – 1989	Chair (Dekan), Faculty of Physics, University of Regensburg
1976 – 1994	Professor of Physics, Chair of Theoretical Physics, University of Regensburg
1975 – 1976	Scientific Associate, CERN, Geneva
1973 – 1975	Research Associate, Department of Physics, State University of New York at Stony Brook
1974	Habilitation, University of Erlangen
1970 - 1972	Research Associate, University of Erlangen
1970	PhD (Dr. rer. nat), University of Erlangen

Publications

- Chiral Fermi liquid approach to neutron matter, J. W. Holt, N. Kaiser, W. Weise, Phys. Rev. C 87 (2013) 014338
- Role of the cluster structure of ⁷Li in the dynamics of fragment capture, Shrivastava, A. Navin, A. Diaz-Torres et al., Phys. Lett. B 718 (2013) 931
- Monte Carlo simulations on the Lefschetz thimble: taming the sign problem, M. Cristoforetti, F. Di Renzo, A. Mukherjee, L. Scorzaton, Phys. Rev. D 88 (2013) 051501(R)
- Gluon mass generation in the presence of dynamical quarks, C. Aguilar, D. Binosi, J. Papavassiliou, Phys. Rev. D 88 (2013) 074010
- The Boltzmann equation in classical Yang-Mills theory, V. Mathieu, A.H. Mueller, D.N. Triantafyllopoulos, Eur. Physical Journal C 74 (2014) 2873

Projects

- FP7 ENSAR Integrating Activity
- FP7 HadronPhysics 3 Integrating Activity
- FP7 HadronPhysics 2 Integrating Activity
- FP7 QUROPE Coordination Action

4.1.12 EBG MedAustron

Description

EBG MedAustron is the Austrian centre for ion-beam therapy specialised in cancer treatment with protons and carbon ions, and in the research and development of this new therapy. The first proton therapy patient is expected to be treated in 2015. After the centre's completion, which includes two rooms for proton and

carbon ions –one with horizontal fix-beam and one with horizontal and vertical beams-- and one room with a proton gantry, up to 1400 patients will be treated annually. Currently only three centres worldwide offer these two radiation treatment options at the same location.

EBG MedAustron has a staff of 140, approximately half of them employed in research and development. MedAustron activity focuses, in particular, in medical technology, software development, clinical research, accelerator technology, innovative tools for ion-beam therapy. 200ME are being invested in cutting-edge research.

Since 2011 MedAustron is supporting a research for the development and the optimisation of microdosimetry tools for ion-beam therapy. MedAustron is collaborating with several European Institutes including Austrian Institute of Technology, ENEA, Tor Vergata University, INFN Legnaro, Institut Ruđer Bošković, and ETH Zurich, performing Monte Carlo simulation and collecting experimental data for the optimisation of microdosimeters in the field of ion-beam therapy. MedAustron is promoting international discussions and exchanges in the field. It hosted the workshop "Challenges in micro- and nanodosimetry for ion beam cancer therapy" on May 7-9, 2014, in the framework of the European Union funded COST Action Nanoscale Insights into Ion Beam Cancer Therapy (NanoIBCT), and Joint Research Project Biologically Weighted Quantities in Radiotherapy (BioQuaRT).

The main task of EBG MedAustron in ENSAR2 is the co-coordination of NA MediNet.

Key person in charge of activities

Role in the consortium: co-leader of NA MediNet work package

Main scientific activity: research in microdosimetry and ion-beam therapy

Name:	MAGRIN
First Name:	Giulio
Nationality:	Italian
Gender:	male

Giulio Magrin, physicist, will take the responsibilities of task 2 –ENSAR2 network activity MediNet— coordinating the innovative studies on soft and hard nuclear physics tool for the biological characterisation of the ion-therapy radiation.

Three complementary experiences qualify him for the co-ordination of this pillar activity

The expertise in development of radiation detectors for medical purposes gained at the Italian Institute of Nuclear Physics (INFN), at the Radiological Research Centre of Columbia University in New York, at the Italian National Institute of Health (ISS), at MedAustron;

Carrying out networking activities for the promotion and development of ion-beam therapy with the Foundation for Hadron Therapy (TERA), European Network for LIGht ion Hadron Therapy (ENLIGHT), the European Organisation for Nuclear Research (CERN), and EBG MedAustron.

The study and realisation of proton accelerators for radiotherapy in Geneva first with TERA, and then with the company Application of Detectors and Accelerators to Medicine (ADAM).

Giulio Magrin got his degree at University of Padua (Italy) and worked for since 1991 in the field of microdosimetry and ion-beam therapy.

2011	Researcher, EBG MedAustron, Austria
2008 - 2010	Researcher, Applications of Detectors and Accelerators to Medicine, ADAM sa, Geneva,
	Switzerland
2003 - 2007	Researcher, Foundation for Hadron Therapy, TERA, CERN, Switzerland
1998 – 1999	Researcher, Italian National Institute of Health ISS
1995 – 1997	Researcher, Centre for Radiological Research Columbia University, New York, USA
1991 - 2002	Researcher, INFN, Italy

Publications

- Radiation quality and ion-beam therapy: Understanding the users need, Magrin G, Mayer R, Grevillot L, Radiat Prot Dosimetry; in press.
- Introduction to the EC's Marie Curie Initial Training Network (MC-ITN) project: Particle Training Network for European Radiotherapy (PARTNER), Dosanjh M, Magrin G, J Radiat Res, 54 1 (2013) i1-5.
- A novel microdosimeter based upon artificial single crystal diamond, Rollet S, Angelone M, Magrin G, Nuclear Science, IEEE Transactions on, 59-5 (2012) 2409-2415

- Mini-TEPCs for radiation therapy, De Nardo L, Cesari V, Donà G, Magrin G, Colautti P, Conte V, Tornielli G, Radiat Prot Dosimetry. 108-4 (2004) 345-52.
- Variance-covariance technique for monitoring the TOP proton beam quality, Magrin G, Colautti P, Tornielli G, LNL-INFN Report 156 (2000)

Projects

- ENLIGHT: network of sixty Institutions from seventeen countries for promoting ion-beam therapy. G. Magrin was scientific secretary of ENLIGHT in the period 2006-2008
- Marie Curie Action PARTNER

4.1.13 KU Leuven

Description

The University of Leuven (KU Leuven) is a public research and education organisation and is a charter member of LERU. KU Leuven employs 7,018 researchers on its academic staff (2013). 39% of its graduate students and 36% of its postdoctoral researchers are international scholars (2011-2012). To strengthen international collaboration, KU Leuven has its own international research fellowship programme and supports international scholars in international funding applications. KU Leuven participates in over 540 highly competitive European research projects (FP7, 2007-2013), ranking sixth in the league of HES institutions participating in FP7 and takes up the 8th place of European institutions hosting ERC grants (as first legal signatories of the grant agreement). To date, the 69 ERC Grantees (including affiliates with VIB and IMEC) in our midst confirm that KU Leuven is a breeding ground (49 Starting Grants) and attractive destination for the world's best researchers.

KU Leuven conducts fundamental and applied research in all academic disciplines with a clear international orientation. It has 13 faculties organised in three groups (Science, Engineering and Technology, Biomedical Sciences, and Humanities) and a number of institutes pursuing research in various fields of science. Among these is the "Instituut voor Kern en Stralingsfysica – IKS" which has around 80 employees: about 60 scientific staff and 20 technical and supportive staff. At IKS three research teams are active in experimental subatomic physics research performing experiments at several of the infrastructures in this Integrating Activity, i.e. at GANIL, GSI, ISOLDE-CERN, JYFL and KVI.

The main research topics are nuclear spectroscopy and nuclear reaction studies with post-accelerated radioactive beams, nuclear moment studies through laser spectroscopy techniques, and fundamental weak interaction studies in nuclear decay. The main task of KU Leuven within ENSAR2 is in JRA RESIST (task coordinator). KULeuven is also participating in NA GDS.

The teams at KUL have track records in research with exotic nuclei and have pioneered or been closely involved in the development of many of the recently developed new techniques for research of such nuclei. They are key players in radioactive ion beam research, laser ion source and gas-catcher techniques, new methods for nuclear moment determinations, and new techniques (including Penning traps) for low-energy weak-interaction studies. A new laser laboratory for the "Heavy-Element Laser IOnisation Spectroscopy – HELIOS" project is being commissioned and will be a key instrumentation for the JRA activity. They have ample experience in managing this type of activities in earlier EC framework programmes. For more information see: http://www.fys.kuleuven.be/iks/.

Key person in charge of activities

Role in the consortium: participant in JRA RESIST and NA GDS work packages

Main scientific activity: Experimental rese	earch on nuclear structure
---	----------------------------

Name:	RAABE
First Name:	Riccardo
Nationality:	Italian
Gender:	male
2009 - present	Associate Professor, Instituut voor Kern- en Stralingsfysica, KU Leuven (Belgium)
2008 - 2009	Researcher (permanent position), Commissariat à l'Energie Atomique, Grand Accélérateur
	National d'Ions Lourds, Caen (France)
2003 - 2007	Postdoctoral Fellow of the Research Foundation - Flanders (FWO), Instituut voor Kern- en
	Stralingsfysica, KU Leuven (Belgium)
2001 - 2003	Post-Doc Researcher, Commissariat à l'Energie Atomique, CEA/DAPNIA/Service de
	Physique Nucléaire, Saclay (France)
2001	PhD, KULeuven, Belgium
ENSAR2	XXI

Publications

- Measurement of the isoscalar monopole response in the neutron-rich nucleus ⁶⁸Ni, M. Vandebrouck et al., Phys. Rev. Lett. 113 (2014), p. 032504
- Experimental Study of the Two-Body Spin-Orbit Force in Nuclei, G. Burgunder et al., Phys. Rev. Lett. 112 (2014), p. 042502
- Limited Asymmetry Dependence of Correlations from Single Nucleon Transfer, F. Flavigny et al., Phys. Rev. Lett. 110 (2013), p. 122503
- Precise Determination of the Unperturbed ⁸B Neutrino Spectrum, T. Roger et al., Phys. Rev. Lett. 108 (2012), p. 162502
- Elastic Scattering and Reaction Mechanisms of the Halo Nucleus ¹¹Be around the Coulomb Barrier, A. Di Pietro et al., Phys. Rev. Lett. 105 (2010), p. 022701

Projects

- Principal Investigator of the project "Spectroscopy of exotic nuclei in a Magnetic Active Target SpecMAT", awarded with an ERC Consolidator Grant (2013)
- Principal Investigator of the project "Transfer reaction studies at HIE-ISOLDE", awarded with a grant of the Research Foundation Flanders (2012)
- Principal Investigator of the project "An active target detector for the study of the most exotic nuclei: the auxiliary charged-particle detectors", awarded with a grant of the Research Foundation Flanders (2011)
- Co-spokesperson of the ACTAR TPC collaboration (2010-present)

4.1.14 ULB

Description

The Université Libre de Bruxelles (ULB; <u>http://www.ulb.ac.be</u>) is one of the largest and best research universities in Belgium, with a student population of 24,000 and more than 1,800 PhDs in progress. Founded in 1834, ULB has a long tradition of excellence in research with four scientific Nobel Prizes, one Fields Medal, three Wolf Prizes and two Marie Curie Excellence Awards. ULB has a considerable experience with European funding programmes and participates actively to the Framework Programmes. It also provides its researchers with a free access to a well-equipped computer centre.

The ULB research team in theoretical nuclear physics has a world reputation in different domains of low-energy nuclear theory. In particular, this team has a recognised expertise in the description of reactions involving light exotic nuclei, such as the reactions used to study nuclear structure far from stability or reactions of astrophysical interest. On the heavier side of the nuclear landscape, it is developing new methods based on the mean-field approach to study the structure of exotic nuclei. In particular, it has developed the best available mass formula based on a microscopic mean-field approach.

This group has a continuous collaboration with several other European teams working in nuclear theory. One of its main contracts is an "Interuniversity Attraction Pole" of the Belgian federal government which links all the groups active in low energy nuclear physics in Belgium. Thanks to this contract, the Brussels team has a strong collaboration with the groups of experimentalists of the KU Leuven.

However, this kind of collaboration is not exclusive: the group is also working frequently with several research teams performing experiments at the TAs of ENSAR.

For more information see: <u>http://pntpm4.ulb.ac.be/pntpm/Default.aspx</u>.

ULB will ensure that the project ENSAR2 receives all necessary administrative, legal & financial support and adequate space and facilities for its implementation.

The main task of ULB in ENSAR2 is its participation in JRA TheoS.

Key person in charge of activities

Role in the consortium: Participation in JRA TheoSMain scientific activity: Theoretical research on nuclear structureName:CAPELFirst Name:PierreNationality:BelgianGender:male

2011 - present	Assistant Professor at the ULB (Brussels, Belgium)
2011	Research Associate at HIM (Mainz, Germany)
2009 - 2010	Research Associate at the NSCL (East Lansing, USA)
2006 - 2009	Postdoctoral Researcher of the F.R.S-FNRS at the ULB (Fund for Scientific Research,
	Belgium)
2004 - 2006	Research Associate at TRIUMF (Vancouver, Canada)
2000 - 2004	PhD thesis: "Coulomb breakup of halo nuclei by a time-dependent method", Université
	Libre de Bruxelles (ULB), Brussels (Belgium)

Publications

- P. Capel, Focus section of the J. Phys. G, Eds. R. C. Johnson and F. M. Nunes, J. Phys. G 41, 094002 (2014).
- Systematics of low-lying states of even-even nuclei in the neutron-deficient lead region from a beyondmean-field calculation, J. M. Yao, M. Bender, P.-H. Heenen, Phys. Rev. C 87 034322 (2013).
- Comparing nonperturbative models of the breakup of neutron-halo nuclei, P. Capel, H. Esbensen, and F. M. Nunes, Phys. Rev. C 85, 044604 (2012).
- One-neutron halo structure by the ratio method, P. Capel, R. C. Johnson, and F. M. Nunes, Phys. Lett. B705, 112 (2011).
- Collision of halo nuclei within a dynamical Eikonal approximation, D. Baye, P. Capel, and G. Goldstein, Phys. Rev. Lett. 95, 082502 (2005).

Projects

- Direct Reactions Involving Exotic Nuclei (2014-2015). Pierre Capel is the principal investigator for this grant.
- Belgian Research Initiative on eXotic nuclei for atomic, nuclear and astrophysics studies (BRIX) (2012-2017).
- FP7 ENSAR Integrating Activity
- Production and use of radioactive-ion beams (yearly). The "Institut Interuniversitaire des Sciences Nucléaires" (IISN), is a Belgian scientific fund that finances research in nuclear physics.
- Theoretical and experimental analysis of the Coulombian and nuclear breakup of 17F (2009-2010). Pierre Capel was the principal investigator for this project.

4.1.15 CEA

Description

The CEA (Commissariat à l'Énergie Atomique et aux Énergies Alternatives), and specifically the IRFU (Insitut de Recherche sur les Lois Fondamentales de l'Univers) is a scientific institute with a leading role in all the major programmes in fundamental physics and with a top-level expertise in the development of instruments for this programme. Then it has all the skills required to progress in the field of detection set-up, combining knowledge and know-how in detector physics, associated electronics and signal processing. It has already involved in similar, successful programmes like Musett (silicon detector for the detection of heavy ions) or GET (General electronics for TCP) and consequently possesses the expertise and the equipment to pursue a high-level research and development task in detector technology.

The main tasks of CEA in ENSAR2 are participating in NA GDS, NA NuPIA, JRA SATNuRSE and JRA TecHIBA.

Key persons in charge of activity

Role in the consortium: deputy coordinator of NuPIAMain scientific activity: high-energy nuclear reactions and their applicationsName:LERAYFirst Name:SylvieNationality:FrenchGender:female

PhD in nuclear physics, Directeur de Recherche CEA, up to 2013 staff of the SPhN (Service de Physique Nucléaire) of CEA/DSM/Irfu, leader of the SPALLATION group which is working on experiments, modelling and validation in spallation physics and more generally on high-energy nuclear reactions and their applications. 140 publications in refereed journals. From 2103 in charge of European Affairs and External Funding at Irfu. She has participated into several EURATOM founded projects: the FP5 HINDAS project, was leader of work packages devoted to high energy data in FP6 EUROTRANS/NUDATRA and FP7 ANDES and CHANDA projects. She was also responsible for a Task devoted to the improvement of event generators for simulations in ENSAR/SINuRSE. She has conducted in 2010 the chapter on applications in the NuPECC Long Range Plan 2010: Perspectives of Nuclear Physics in Europe and took part to ENSAR/EFINION work package.

Role in the consortium:	task leader in TecHIBA
Main scientific activity	: experimental studies of super-heavy nuclei, nuclear instrumentation
Name:	DROUART
First Name:	Antoine
Nationality:	French
Gender:	male
2013 – present	Head of the Laboratory for the Study of the Atomic Nucleus
2000 – present	Permanent Position Researcher in Nuclear Physics (CEA - French Atomic Energy
	Commission - Saclay, Institute of Research into the Fundamental Laws of the Universe,
	Nuclear Physics Service)
2000	Ph.D. in Nuclear Physics (CEA Saclay, Nuclear Physics Service)

Publications

- The Super Separator Spectrometer (S³) for SPIRAL2 stable beams, A. Drouart & al., Nucl. Phys. A834, (2010) 747
- X-ray fluorescence from the element with atomic number Z = 120, M.O. Frégeau & al., Phys. Rev. Lett. 108 (2012) 122701
- Very large emissive foil detectors for the tracking of low-energy heavy ions, A. Drouart & al., Nucl. Instr. Meth. A 579 (2007) 1090
- New potentialities of the Liège intranuclear cascade (INCL) model for reactions induced by nucleons and light charged particles, Boudard, A., et al., Phys. Rev. C, 2013. 87: p. 014606
- Improved modelling of helium and tritium production for spallation targets, Leray, S., et al., Nucl. Instr. Meth. B, 2010. 268(6): p. 581-586.

Projects

- FP7 ENSAR
- FP7 CHANDA
- FP7 ANDES
- Design of the Super Separator Spectrometer for SPIRAL2 at GANIL
- Design of the VAMOS spectrometer at GANIL

4.1.16 GIP ARRONAX

Description

The GIP ARRONAX hosts a multiparticle (protons, deuterons and alpha particles) high energy (up to 70 MeV) and high intensity (up to $2*350 \ \mu$ A for protons) cyclotron. ARRONAX activities are mainly connected to research in nuclear medicine especially by producing innovative radionuclides for imaging and radionuclide therapy in oncology. A special attention has been devoted to theranostic isotopes and to generator produced radionuclides. Research programmes are conducted on innovative isotopes like Copper-64, Copper-67, Astatine-211 and Scandium-44.

The GIP ARRONAX R&D team has developed targets for strontium-82, copper-64, scandium-44 and astatine-211 production. Several techniques are mastered from electroplating to deposition under vacuum as well extraction and separation techniques and radiolabelling. Thermal calculations as well as nuclear physic calculations are also performed on a regular basis.

ARRONAX is one of the few facilities in the world able to produce Curie quantities of Strontium-82.

The ARRONAX facility possesses six different experimental vaults available for experiments. The facility has several sets of hot cells for target processing (one is in a sterile environment) and laboratories (radiochemistry, radiolabeling, nuclear metrology and quality control).

All the nuclear techniques (γ spectrometry, α spectrometry, liquid scintillation) are present on site as well as all the techniques necessary for the final product quality control (HPLC, IT-TOF, CGMS, ...)

GIP ARRONAX staff (30 FTE) is divided in different groups. The R&D group gathers together physicists, radiochemists, radiopharmacists and technical staff.

The main task of ARRONAX in ENSAR2 is the participation in JRA TecHIBA.

Key person in charge of activities

Role in the consortium: participant in JRA TecHIBA work package

Main scientific activity:	medical physics
Name:	HADDAD
First Name:	Ferid
Nationality:	French
Gender:	male
2014	Director (CEO), ARRONAX GIP
2014	Professor, Science Faculty of the University of Nantes.
2010	Habilitation à diriger les recherché (habilitation to supervise PhD research work)
2009	Deputy Director, ARRONAX GIP
2008	Head of the R&D group, ARRONAX GIP.
1995	Assistant professor, Science Faculty of the University of Nantes.
1995	Post-doctoral fellowship at SUBATECH (Bourse Régionale).
1993-1995	Post-doctoral fellowship at the Cyclotron Institute of Texas A&M University (USA).
	PhD in Physics: Dynamics and collective motions in heavy ion collisions.

Publications

- Arronax, a high energy and high intensity cyclotron for nuclear medicine, Haddad F. et al., Eur. J. Med. Mol. Imaging (2008) 35 :1377-1387.
- Optimization of strontium-82 purification parameters using Chelex-100 resin, Alliot C et al., Applied Radiation and Isotopes 74 (2013), 74, 56-60.
- ²³²Th(d,4n)²³⁰Pa cross-section measurements, Duchemin C, Guertin A, Haddad F, Michel M and Métivier V, Nuclear Medicine and Biology 41 (2014) e19- e22.
- A new route for polonium-210 production from alpha irradiated bismuth-209 target, Younes AM et al., Radiochimica acta Ref. : RACT-D-13-2171R3 (2014)

Projects

- ArronaxPlus (2012-2019): 4 platforms around the nuclear medicine department to promote clinical and preclinical studies using innovative radionuclides.
- IRON (2012- 2019): network of French laboratory involved in nuclear medicine and working in oncology or neurology
- Strontium (2006/2014): implementation of production of Strontium-82 at GIP ARRONAX
- TheraneaM (2014-2019- Partnership with the Advanced Accelerator Applications company)
- COST action BM0607

4.1.17 JLU

Description

JLU is one of Germany's top research universities featuring an extraordinarily broad range of subjects. Both rich in tradition and highly innovative, JLU is host to a number of projects which are beacons of German research. What is more, its unique range of subjects and its high-profile international cooperation programmes in the areas of research, teaching and study ensure JLU's competitiveness at both national and international level. The university is dedicated to excellent research and teaching with a distinct profile in cultural studies and the life sciences. In keeping with Justus von Liebig's principle of "research training through research", JLU is highly committed to excellent interdisciplinary postgraduate education in all disciplines. The university's especially diverse climate, so

fertile for interdisciplinary research and discussion, is further enriched by almost 30 percent international doctoral students.

The university was founded in 1607. The Liebig tradition of interdisciplinary synergies, excellence in research training and broad international networking continues to figure very prominently. Today the university is characterised by the following facts and figures:

- 11 faculties and 6 research centres
- 24,000 students
- 340 professors
- 1,700 teaching and research staff
- 2,390 administrative and technical staff

As it enters its fifth century, JLU is involved in international networks far beyond the bounds of its excellent research areas, having over the past ten years successfully pressed ahead with the process of internationalisation. High-quality bilateral cooperation agreements and the university's membership in selected networks of higher education institutions provide the basis for high-level international research and exchange. A wide range of initiatives have made JLU an internationally attractive university with a clear commitment to sustainability: at JLU, internationalisation is being pursued as a long-term process, a concept applied universally, across the fields of teaching, research and management. JLU's remarkable achievements in the context of Germany's nationwide "Excellence Initiative" prove JLU's top-class university research in its profile areas. Since 2006, the university has received funding of 25 million euros for two renowned international projects, the Excellence Cluster Cardio-Pulmonary System (ECCPS, in cooperation with the Max Planck Institute Bad Nauheim and Goethe University Frankfurt) as well as the International Graduate Centre for the Study of Culture (GCSC) in the humanities. The main task of JLU in ENSAR2 is the participation in JRA SATNuRSE.

Key person in charge of activities

Key person in charge of activities		
Role in the consortium:	leader of NA NuSPRA	
Main scientific activity:	Experimental research on nuclear structure	
Name:	SCHEIDENBERGER	
First Name:	Christoph	
Nationality:	German	
Gender:	male	
2007 – present	Leading Scientist at GSI, Germany	
2007 – present	Deputy Research Director, NUSTAR, GSI, Germany	
2007 – present	Full professor (W3) for Experimental Nuclear Physics, head of IONAS group, JLU	
	Giessen, Germany	
2011	Master of Management	
2007 - 2010	Helmholtz-Akademie für Führungskräfte	
2005	Habilitation, JLU Giessen, Germany	
1994	PhD, JLU Giessen, Germany	

Publications

- Electromagnetically induced nuclear-charge pickup observed in ultrarelativistic Pb collisions, C. Scheidenberger et al., Phys. Rev. Lett. 88, 2301 (2002)
- The Super-FRS project at GSI, H. Geissel et al., Nucl. Instr. Meth. B 204, 71 (2003)
- Simultaneous measurement of beta-decay to bound and continuum electron states, T. Ohtsubo et al., Phys. Rev. Lett. 95, 052501 (2005) and Phys. Rev. Lett. 95, 069901 (2005)
- Direct mass measurements above uranium bridge the gap to the island of stability, M. Block et al., Nature 463, 785-788 (2010)
- Superallowed Gamow-Teller decay of the doubly magic nucleus ¹⁰⁰Sn, C. B. Hinke et al., Nature 486, 341–345 (2012)

Projects

- Participant in JRA "ION CATCHER" in FP-5
- Deputy Coordinator of I3-EURONS (2003-2008)
- Head of NUSTAR department of GSI (2007- today)

4.1.18 JOGU Mainz

Description

Mainz University (JOGU Mainz) is a public full-scale scientific and educational establishment, comprising the complete range of study topics with an outstandingly strong appearance in natural sciences. E.g. in physics the BMBF excellence cluster PRISMA has been established in 2012. The number of students exceeds 35 000, being instructed and supervised by more than 500 professors and lecturers. Mainz University has the highest ERASMUS mobility within all German Universities, its third party funding amounts to about 80 Mio. Euro per year, which is raised basically from national resources (DFG, BMBF) through presently 4 research units, 13 collaborative research centres and additional 8 research training programmes for graduate students. EU funding amounts to about 5 % with an increasing trend. Apart from the medical institutions, a major share of the externally funded research and teaching projects are operated by the natural science departments, dominantly the department of chemistry, pharmacy and geosciences and the department of physics, mathematics and computer science. In the field of physics, the latter is scientifically well established with strong and solid research projects in the domains of elementary- and astroparticle physics, solid state physics and quantum optics & laser physics, each supported by a strong theory division. Involvements in the leading European large-scale facilities CERN, GSI, GANIL, ILL and ESRF, as well as the recent foundation of the Helmholtz-Institute Mainz HIM confirm this fortunate situation. The researchers involved in the present project have a long-standing worldwide reputation in the development and application of modern state-of-the art solid state laser systems to online laser ion sources and all related spectroscopic activities up to analytical applications requiring highest sensitivity and selectivity. Numerous world leading on-line facilities for production of exotic nuclei use a Mainz university solid-state laser system, operated

leading on-line facilities for production of exotic nuclei use a Mainz university solid-state laser system, operated often by present or former members of the Mainz University working group, (i.e. CERN/ISOLDE, TRIUMF, JYFL, ORNL, GANIL, RIKEN, RISP, University of Nagoya). The group was already actively involved in different EU framework programmes (Osteodiet, EURONS LASER, ENSAR/PREMAS), the unique expertise will be most helpful for the majority of proposed WPs. For further information see <u>http://www.larissa.physik.uni-mainz.de/</u> The main task of JOGU Mainz in ENSAR2 is the participation in JRA RESIST.

Key person in charge of activity

νı	8 2
Role in the consortium:	participant in JRA RESIST work package
Main scientific activity:	: laser spectroscopy and mass spectrometry for isotope sciences
Name:	WENDT
First Name:	Klaus
Nationality:	German
Gender:	male
2007 – present	Promotion to extraordinary Professor, University of Mainz
2000 – present	Group Leader of the Working Groups RISIKO / LARISSA
1999 – present	Senior Researcher & Lecturer, Universität, Mainz,
1999	Habilitation, Universität, Mainz,
1986 – present	Staff Scientist, Institut für Physik, Universität, Mainz,
1985	PhD in physics, CERN, Geneva, Switzerland
1984 – 1986	CERN-Fellowship
1981 – 1984	Research Scientist, CERN, Geneva, Switzerland

Publications

- Measurement of the first ionization potential of astatine by laser ionization spectroscopy, S. Rothe et al., Nature Communication 4,1835 (2013)
- Resonance ionization mass spectrometry for trace analysis of long-lived radionuclides, N. Erdmann, G. Passler, N. Trautmann, K. Wendt, Radioactivity in the environment 11, 331 354 (2008)
- Counting individual ⁴¹Ca atoms with a Magneto-Optical Trap, I.D. Moore et al., Phys. Rev. Lett. 92, 153002 (2004)
- Trace Analysis of the Radionuclides ⁹⁰Sr and ⁸⁹Sr in Environmental Samples I: Laser Mass Spectrometry, J. Lantzsch et al., Angew. Chem. Int. Ed. Engl. 34, 181-183 (1995)
- Mean Square Charge Radii of Radium Isotopes and Octupole Deformation in the ²²⁰⁻²²⁸Ra Region, S.A. Ahmad et al., Nucl. Phys. A 483, 244-268 (1988)

Projects

- CERN/ISOLDE Kernstrukturuntersuchung mit atomphysikalischen Methoden 2006-2009, funding by the German BMBF
- CERN/ISOLDE Steigerung von Selektivität und Effizienz, 2009-2012, funding by the German BMBF
- CERN/ISOLDE In source Spektroskopie an der ISOLDE RILIS, 2012 2015, funding by the German BMBF
- FP6 EURONS
- FP7 ENSAR

4.1.19 LMU

Description

LMU (Munich, Germany) is one of the largest research universities in Germany, regularly ranked in the top group of German universities (2013 Times Higher Education World Reputation Ranking: no. 1 in Germany, no. 2 in continental Europe, no. 44 worldwide) and since 2006 earned the distinction of an elite university in Germany. As of 16.10.2013, within its 18 faculties LMU Munich hosts 50542 students (30844 female, 19698 male) and employs 737 professors and 5221 (scientific and non-scientific) staff members, operating on a budget of about 489 MEUR (2013).

The Faculty of Physics (51 professors) is top-ranked in Germany, providing both world-class higher education as well as forefront research opportunities.

LMU Munich has gained experience with EC-funded Integrating Initiatives both as participants and activity coordinators in previous EC framework programmes. In the work package NA MediNet LMU has the task to coordinate the networking activities on applications of nuclear science and technologies for the advancement of radiation therapy detectors, besides contributing to the scientific goals of the NA. Here, LMU is participating via its expert group at the Chair of Medical Physics with recognised and long-term experience in detector development and treatment planning and verification for hadron therapy.

For more information see: http://www.uni-muenchen.de/

The main task of LMU in ENSAR2 is the co-coordination of NA MediNet.

Key person in charge of activities

Role in the consortium: co-leader of NA MediNet work package

Main scientific activity: instrumentation for medical applications, nuclear structure

Name:	THIROLF
First Name:	Peter
Nationality:	German
Gender:	male
2014 – present	Member of the Scientific Council of the Institut Laue-Langevin, Grenoble, France
2012 – present	Council Member of the NUSTAR collaboration at FAIR (Darmstadt/Germany)
2012 – present	Deputy project leader of the 'Centre for Advanced Laser Applications (CALA), Garching,
	Germany
2010 – present	Member of the Collaboration Committee of the DESIR facility at SPIRAL2
2010 - 2011	Deputy Research Area Coordinator: 'Fundamental Physics and Nuclear Transitions'
	(substituting Prof. T.W. Hänsch)
2006 – present	Project leader in the DFG Cluster of Excellence 'Munich-Centre for Advanced Photonics (MAP)'
2006 – present	Principal Investigator and project leader in the DFG Cluster of Excellence 'Origin and Structure of the Universe'
2006 – present	Principal Investigator and project leader in the DFG Cluster of Excellence 'Origin
*	and Structure of the Universe'
2006 - 2011	Board Member of the DFG Cluster of Excellence MAP
2006 - 2009	Research Area Coordinator: 'Fundamental Physics and Nuclear Transitions' in the DFG
	Cluster of Excellence MAP
2006	Promotion to 'Akademischer Oberrat' at LMU Munich
2004 – present	Project leader in the DFG-funded Transregional Collaborative Research Centre TR18
	'Relativistic Laser-Plasma Dynamics'
2004 - present	'Privatdozent', LMU München
ENSAR2	xxviii

2004	Habilitation, Ludwig-Maximilians-University (LMU) München
2002	Appointment as 'Akademischer Rat' at LMU Munich
1996 - 2004	Scientific Assistant, LMU München
1995 – 1996	Research Associate at National Superconducting Cyclotron Laboratory, Michigan State
	University, East Lansing, MI, USA
1992 – 1994	Scientific employee, Max-Planck-Institute (MPI) for Nuclear Physics, Heidelberg
1992	PhD in Physics, University of Heidelberg

Publications

- Submillimeter nuclear medical imaging with a Compton Camera using triple coincidences of collinear β^+ -annihilation photons and γ rays, C. Lang, D. Habs, P.G. Thirolf, A. Zoglauer, Radiotherapy and Oncology 102, s1 (2012), S29.
- Development of a Compton Camera for Online Range Monitoring of Laser-Accelerated Proton Beams, P. Thirolf, S. Aldawood, C. Lang, K. Parodi, Med. Phys. 40, 144 (2013)
- Submillimeter nuclear medical imaging with increased sensitivity in positron emission tomography using $\beta\gamma$ coincidences, C. Lang, D. Habs, K. Parodi, P.G. Thirolf, Jour. of Instrumentation 9 (2014) P01008.

Projects

- Member of the Executive Board of the EU funded Research Infrastructure: ELI-Nuclear Physics, Bucharest, Romania
- FP6 SAFERIB
- FP6 EURISOL Design Study
- FP5 IonCatcher

4.1.20 UCO

Description

The University of Cologne, Germany, (UCO) has six Faculties covering a broad spectrum of disciplines and has developed internationally outstanding research profile areas on this basis.

The life and natural sciences are represented by the Faculty of Medicine and the Faculty of Mathematics and Natural Sciences comprising biology, chemistry, geography, geosciences, mathematics and physics. These two Faculties have greatly benefited from long-standing excellent collaborations. Cutting-edge, internationally competitive research is currently being performed in many fields including research on aging-associated diseases, molecular evolutionary biology and plant sciences, quaternary research, and statistical physics. In addition, three interdisciplinary centres, the Centre of Molecular Medicine Cologne, the Cologne Centre for Genomics and the Centre for Integrated Oncology directly link basic with translational research.

The Nuclear physics institute of University of Cologne educates and trains physicists from under graduate level of students up to post-doctoral level for scientists. Researches on Ge detector technology and electronics developments are pursued since the 1970's. Encapsulated HPGe detectors were invented together with industrial partners at University of Cologne.

The main task of UCO in ENSAR2 is the participation in JRA PSeGe.

Key person in charge of activities

Role in the consortium: participant in JRA PASPAG work package

Main scientific activity: research in detector development

Name:	REITER		
First Name:	Peter		
Nationality:	German		
Gender:	male		
2002 – present 1998 – 2002 1996 – 1998 1993 – 1996 1993	professor experimental physics, University of Cologne assistant professor LMU University of Munich, Germany postdoctoral Appointee Argonne National Laboratory, USA researcher, MPI für Kernphysik, Heidelberg, Germany PhD, MPI für Kernphysik, Heidelberg, Germany		

Publications

- Improved energy resolution of highly segmented HPGe detectors by noise reduction A. Wiens et al., Eur. Phys. J. A (2013) 49: 47
- Space Charge Distributions in highly segmented HPGe–Detectors B. Birkenbach et al., Nucl. Instr. and Meth. A 640 (2011) 176
- The AGATA triple cluster detector A. Wiens et al., Nucl. Instr. and Meth. A 618 223(2010)
- Crosstalk properties of 36-fold segmented symmetric hexagonal HPGe detectors B. Bruyneel et al., Nucl. Instr. and Meth. A 599, (2009) 196
- Characterization of Large Volume HPGe Detectors. Part I: Electron and Hole Parameterization B. Bruyneel, P. Reiter, G. Pascovici, Nucl. Instr. and Meth. A (2006) 569, Issue 3, 764-773

Projects

- Member of AGATA management board
- Head of MINIBALL steering committee
- Convener of Fast beam RISING campaign at GSI
- Spokesperson of several experiments at ANL, GSI, CERN

4.1.21 NCSRD

Description

The National Centre for Scientific Research "Demokritos" (NCSRD) is the largest multidisciplinary research centre in Greece, with critical mass of expertise and significant infrastructure in the fields of New Materials, Microelectronics and Nanotechnology, Nuclear Physics and Particle Physics, Nuclear Technology and Radiation Protection, Life Sciences, Biology and Biotechnology, Environment, Energy and Sustainable Development, Informatics and Telecommunications as well as technologies for studying the Cultural Heritage. Research in these fields is conducted by the five independent NCSRD institutes. "Demokritos" conducts world-class basic and applied research, for advancing scientific knowledge and promoting technological development in selected areas of national socio-economic interest. It also plays a pivotal role in postgraduate education and professional training, provides customised high-technology services to the public and private sectors, operates a Technology Park and an Exhibition of the research achievements of the local research centres, and recently initiated the implementation of a plan to establish an Innovation and Entrepreneurship hub, the Metropolitan Innovation Campus of Attica, by integrating the local research and industrial stakeholders. In 2013, the total number of employees was 837 people from which 539 were scientists, 137 technical personnel, 89 administrators and 71 auxiliary personnel. In 2013, the total income was almost 34 M€, with the percentage from EU Programmes & Services 51% and 49% that from public grants. Through the period 2005-2012 NCSRD scientists attracted more than 120M€ from the EU Framework Programmes and from sales of products and services. In the period 2005-2012 (the most recently peerevaluated period), the impact of the research conducted at "Demokritos" has increased significantly, as documented by the 5.237 papers in refereed journals and proceedings of International Conferences, 103.847 non self-cited citations, 92 Books and Monographs. In the same period, Demokritos' researchers received 154 awards and/or prizes or other distinctions and supervised more than 100 PhD theses.

The research activities of *the Institute of Nuclear and Particle Physics (INPP)* focus on three major scientific areas, i.e. Astroparticle Physics (APP), High-Energy Physics (HEP), and Nuclear Physics and Applications (NPA). INPP is mainly oriented towards basic research but is also engaged in the development of numerous novel applications and hardware development programmes. The INPP applications programme contributes decisively to the country's capacity building, and the solution of problems of societal importance. Moreover, INPP hosts two unique research infrastructures (RI) in Greece, i.e. the Tandem Accelerator Laboratory (TAL) at the NCSR "Demokritos" premises in Athens and NESTOR, the facilities to build a deep-see neutrino telescope, in Pylos, Peloponnese. These RI are the flagships of the Greek Nuclear and Astroparticle Physics scientific communities. The main task of NCSRD in ENSAR2 is the coordination of NA ENSAF.

Key person in charge of activities

Role in the consortium:	leader of NA ENSAF work package
Main scientific activity:	Experimental research on nuclear astrophysics
Name:	HARISSOPULOS
First Name:	Sotirios
Nationality:	Greek
Gender:	male

Dr. Sotirios Harissopulos is the Director of the Institute of Nuclear and Particle Physics (INPP) of the National Centre for Scientific Research "Demokritos" (NCSRD) and member of the Governing Board of NCSRD. He studied physics at the University of Thessaloniki, Greece and received his PhD in June 1989 from the University of Cologne, Germany. For his PhD, he was granted a scholarship from the German Academic Exchange Service (DAAD) and carried out research in nuclear structure at the Institute of Nuclear Physics (IKP) of the University of Cologne, focusing on lifetime measurements with the plunger method. After his return to Greece, he started as Assistant Professor at the Technological-Educational Institute of Athens and in December 1995 he was elected as a tenure-track research scientist at "Demokritos". In Feb. 1999, he promoted to senior researcher ("Principal Investigator") and in Dec. 2006 to "Director of Research", a position equivalent to that of a University Professor. In the period from June 2003 to May 2004, he was on sabbatical at the University of Bochum, Germany, working with Prof. Claus Rolfs on the study of nuclear reactions relevant to stellar nucleosynthesis and the detection of geoneutrinos. He has received a number of research grants either as visiting scientist or scientist in charge. Within the FP7/CAPACITIES programme he was granted a REGPOT project (Grant 230123; 1.5 M€; acronym LIBRA) that led to a full upgrade of a small-scale accelerator facility. Dr. Harissopulos acted as the WP-leader of the EFINION Networking Activity within the FP7/ENSAR Integrating Activity. He has additionally been convener of two workshops funded by the European Science Foundation (ESF), the first one entitled "ESF Exploratory Workshop in p-process nucleosynthesis" (2002) and the second one "ESF Workshop on the future of stable beams in nuclear astrophysics" (Dec. 2007).

S. Harissopulos was the Greek delegate for the FP7/EURATOM/Fission programme and has represented the Greek funding agency (GSRT) in the FP7/ERA-NET in Nuclear Physics in Europe (NuPNET). He is currently a member of NuPECC (for Greece), a member of the ISOLDE Steering Committee and member of the Greek National Committee for CERN. From 2003 to 2005, he served as (elected) member of the Governing Board of the Hellenic Researchers Association. He is member of the European Physical Society and the German Physical Society (DPG). His research activities include experimental nuclear astrophysics, nuclear structure, and applications of nuclear methods. He was chair and/or member of a number of International Conferences and Workshops, invited speaker and lecturer in many conferences and schools and referee in several scientific journals. He has served as an Independent External Evaluator of a number of PhD theses abroad as well as of research proposals on behalf of various funding agencies from abroad. He has more than 100 publications in referred journals and peer-reviewed conference proceedings with more than 2000 citations. So far has supervised 10 PhD theses. S. Harissopulos is one of the members of NuPECC's working group on "Small-scale facilities", and main organiser of the 1st European Workshop on European Small-Scale Accelerator Facilities (see in http://www.inp.demokritos.gr/~ssfw/ and in http://www.nupecc.org/index.php?display=ssf/survey).

Publications

- Cross section measurements of proton capture reactions relevant to the p process: The case of 89 Y(p, γ) 90 Zr and 121,123 Sb(p, γ) 122,124 Te; S. Harissopulos et al., Phys. Rev. C 87, 025806 (2013) Investigation of the reaction 74 Ge(p, γ) 75 As using the in-beam method to improve reaction
- network predictions for p nuclei; A. Sauerwein et al., Phys. Rev. C 86, 035802 (2012).
- Astrophysical Reaction Rates and the Low-energy Enhancement in the γ Strength; A.C. Larsen et al., Acta Phys. Pol. B 44, 563 (2013)]
- Radionuclides for nuclear medicine: a nuclear physicists' view; M. Cantone et al., European Jour. Nucl. Med. 40, S257, Suppl.: 2, Oct. 2013.
- The FIDIAS project: Development of a MicroMegas TPC for the detection of low-energy heavy ions; F. J. Iguaz et al., Nucl. Instr. Meth. A 735, 399 (2014).

Projects

- FP7 LIBRA (coordinator)
- FP7 ENSAR (participant)
- FP7 NuPNET (participant)
- FP6 EURONS (participant) •
- Convener of the workshop funded by the European Science Foundation (ESF) entitled "ESF Workshop • on the future of stable beams in nuclear astrophysics" in Athens, Greece, in December 2007.

4.1.22 UMIL

Description

The University of Milan (UMIL), established in 1924, is a public teaching and research-intensive university, the only Italian among the 21 prestigious members of LERU (League of European Research Universities), and an internationally high-ranked university.

With a teaching staff of about 2.200 tenured professors and with almost 60.000 students, the University of Milan is the largest university in Lombardy, one of the most dynamic and internationally-oriented EU regions and leader in the Italian economy. The University of Milan's Faculties offer a number of study programmes, which can be grouped into three macro-disciplinary areas: Humanities, Social Sciences and Law; Medicine and Healthcare; and Natural Sciences.

The broad range of subjects taught, which currently consists of 79 Undergraduate programmes, 57 Master programmes, 9 Single-cycle programmes, 21 Doctoral Schools, and several Advanced Vocational programmes, attracts students from Italy and the whole world.

The University of Milan has a deserved reputation as one of the European universities that is most seriously committed to research, of both a basic and applied nature and its research activities are undertaken across the entire range of scientific and disciplinary fields present in the institution. Research activities are conducted in 31 Departments and 29 Inter-departmental Research Centres and their results are attested by a significant quantity of scientific publications (more than 24.000 in the last three years) and international patent applications, while 5 scientists from the University have been ranked as highly cited by the ISI – Institute for Scientific Information (USA). The University's researchers occupy leading positions in numerous research programmes conducted both at a national and international level.

Moreover, since years, the University of Milan is focused in the protection and exploitation of the scientific productivity. To this aim it has developed a policy aimed to facilitating and shortening the time and mode of transfer of results from research to market and it has built relationships with different third party (Industry; not profit organisation, institutional entity; SME) that it necessary to fill the gap exists between research and market.

With its wide spectrum of basic and applied research activities, covering scientific areas such as pharmacology, life sciences and biotechnologies, chemistry, agriculture and veterinary science, nanotechnologies, computer science and communication science as well as law, socio-economic and human sciences, the institution is constantly developing projects in cooperation with the most relevant international research groups, often acting as coordinator of activities. Several patent applications, in co ownership with partners, have been filed to protect results developed within European Project.

The Department of Physics hosts research activities in various domains of fundamental and applied Physics such as Astrophysics, Theoretical Physics, Nanotechnologies, Optics, Particle Physics, Nuclear Physics, Condensed Matter Physics, Physics of Plasmas, Accelerator Physics, Physics of Complex Systems, Environmental and Cultural Heritage Physics, and Medical Physics. The Department hosts a research unit of the National Institute of Nuclear Physics (INFN). Research is also performed in collaboration with other national research agencies: the National Institute of Astrophysics (INAF), the National Consortium of Universities for the Physics of Matter (CNISM), and the National Research Council (CNR). The Department partly hosts the activity of the Interdisciplinary Centre of Excellence (CIMAINA) in the field of nanotechnologies, which involves several research groups across the University. The national and international excellence of the research performed in the Department, are demonstrated by the award of substantial national and international grants, The graduate School also involves several national and international institutions. The Department also performs basic and applied research in collaboration with private companies and government agencies. The Department employs about 80 research staff members, and 40 administrative and technical staff units. Several Italian and foreign students of the PhD School and Post-Docs contribute to the research activities of the Department.

The main tasks of UMIL in ENSAR2 is the participation in NA MediNet and in JRA TheoS.

Key person in charge of activities

Role in the consortium: participant in JRA TheoS work package			
Main scientific activity	Main scientific activity: theoretical research on nuclear structure		
Name:	COLÒ		
First Name:	Gianluca		
Nationality:	ionality: Italian		
Gender: male			
2012 – present	Member of the PAC of LNL, INFN, Italy		
2008 – present Member of the SPES project study group			
2011 – present Member of the Department direction board, Università degli Studi di Milano, Italy			
ENSAR2	NSAR2 xxxii		

2006 – present	Associate professor, Università degli Studi di Milano, Italy	
2001 - 2004	Member of the Department direction board, Università degli Studi di Milano, Italy	
1995 - 2006	Assistant professor, Università degli Studi di Milano, Italy	
1995	Post-Doc, Università degli Studi di Milano, Italy	
1994	Post-Doc, CNRS/IPN Orsay, France	
1993	Post-Doc, ECT*, Trento, Italy	
1992	PhD in Physics, Università degli Studi di Milano, Italy	

Publications

- Beyond-mean-field theories with zero-range effective interactions. A way to handle the ultraviolet divergence, K. Moghrabi, M. Grasso, G. Colò, N. Van Giai, Phys. Rev. Lett. 105, 262501 (2010).
- Self-consistent RPA calculations with Skyrme-type interactions: the skyrme_rpa program, G. Colò, L. Cao, N. Van Giai, L. Capelli, Comp. Phys. Comm.184, 142 (2013).
- A new Skyrme interaction with improved spin-isospin properties, X. Roca-Maza, G. Colò, and H. Sagawa, Phys. Rev. C86, 031306(R) (2012).
- Tensor interaction and nuclear structure, H. Sagawa and G. Colò, Prog. Part. Nucl. Phys. 76 (2014) 76.
- Measurement of the isoscalar monopole response in the neutron-rich 68Ni nucleus, M. Vandebrouck, et al., Phys. Rev. Lett. 113, 032504 (2014).

Projects

- Member of the PAC of the Legnaro National Laboratories (INFN).
- Previous member of the PAC of RCNP, Osaka.
- Member of national research initiative "STRENGTH", granted by INFN
- Deputy coordinator of the national research project "Many-Body Theory of Nuclear Systems and Implications on the Physics of Neutron Stars" (PRIN 2008)"
- Local coordinator of the UE project "Asia-Europe Link in Nuclear Physics and Astrophysics"

4.1.23 FFCUL

Description

The Fundação da Faculdade de Ciências da Universidade de Lisboa (FFCUL) is a non-profit organisation, recently reclassified as a public institution. FFCUL was created in 1993 as an initiative of the Faculdade de Ciências da Universidade de Lisboa (FCUL) to promote and facilitate scientific research, technology and development services to society, and to organise qualified human resources training and consulting expertise and knowledge dissemination.

FFCUL acts as the legal front institution of multiple research units, from different scientific fields, carrying out research work and managing financial and administratively R&D projects. Currently, FFCUL manages over 400 projects and implements a professional (and constantly audited) management of around 30 research units, in the fields of Mathematics, Statistics and Operational Research, Physics, Chemistry and Biochemistry, Geology, Geophysics, Space, Astronomy, Biology, Computer Science and Informatics, Education Sciences and Philosophy and History of Sciences.

Many of these R&D activities are developed together with international teams and are funded both at National and European levels. At European level FFCUL has the experience of managing circa one hundred EU FP6 and FP7 projects.

FCUL acts as a third party in those R&D projects based on a scientific agreement in force since the FFCUL establishment. The third party carries out part of the work directly and FFCUL is responsible for part of the scientific and technical work as well.

All the research work is carried out by the research unit staff and by staff hired by FFCUL specifically for the R&D Projects. The largest FFCUL clients are associated to the FCUL research units (which integrate researchers from more than 20 other Portuguese faculties and universities), but FFCUL also supports other universities and laboratories directly.

The main task of FFCUL in ENSAR2 is the participation in JRA SATNuRSE

Key person in charge of activities

Role in the consortium: participant in JRA SATNuRSE work package Main scientific activity: Experimental research on nuclear structure

Main scientific activity. Experimental research on nuclear structure			
Name:	GALAVIZ REDONDO		
First Name:	Daniel		
Nationality:	Spanish		
Gender:	male		

2008 – present	Research Associate. Programme Ciencia 2007. CFNUL, Lisboa, Portugal
2007 - 2008	Research Associate, Juan de la Cierva Fellow. IEM/CSIC, Madrid, Spain
2004 - 2006	Research Associate, NSCL, Michigan State University, USA
2004	PhD on Nuclear Physics, Technische Universität Darmstadt, Germany

Publications

- Performance analysis for the CALIFA Barrel calorimeter of the R3B experiment, H. Alvarez-Pol et al., Submitted to Nucl. Instr. Meth. A.
- Simulations of a new detection concept for high-energy neutrons based on timing RPCs, J. Machado et al., Journal of Instrumentation 8, P07020 (2013).
- Beyond the neutron drip line: The unbound oxygen isotopes ²⁵O and ²⁶O, C. Caesaret al., Phys. Rev. C 88, 034313 (2013)
- Golden glazes analysis by PIGE and PIXE techniques, M. Fonseca et al., Nucl. Instr. Meth. B 269, 3060 (2011)

Projects

- Simulations and analysis of direct reactions in neutron rich nuclei (S393) and the CALIFA detector
- FP7 ENSAR
- Moving towards FAIR: Complete study of halo nuclei in breakup reactions under quasi-free scattering conditions and simulations on the R3B experiment

4.1.24 CIEMAT

Description

CIEMAT, an Organism of the Ministry of Economy and Competitiveness, is a Public Research Agency for excellence in energy and environment, as well as in many vanguard technologies and in various areas of fundamental research.

The group involved in the project is the Nuclear Innovation Unit of the Nuclear Division, belonging to the Energy Department. The group works in nuclear data research since its formation in 1997, participating in the EU projects NTOF-ND-ADS of FP5 and the CANDIDE network of FP6 and coordinating the NUDATRA Domain of IP-EUROTRANS and the ANDES project. It has also participated in the nuclear data experiments n_TOF at CERN, at the JRC-IRMM and the preparation of experiments at FAIR. The nuclear data activity is part of a wider research programme on Monte Carlo simulation for nuclear technologies: advanced nuclear cycles, including the nuclear waste transmutation and advanced reactors for sustainable nuclear energy. The group has contributed to FEAT and TARC FP4 projects at CERN, the MUSE4, PDS-XADS y ADOPT of FP5; in EUROTRANS, PATEROS, RED-IMPACT, JHR-CA, MTR-I3 and SNF-TP of FP6; ANDES (as coordinator), CP-ESFR, CDT, MAXSIMA, FAIRFUELS and ENSAR of FP7 as well as several ISTC projects. The Nuclear innovation group also participates in the NEA Working Party on scientific issues of Advanced Fuel Cycles, WPFC previously WPPT, and in several expert groups of IAEA. Finally CIEMAT is member of the GEANT4 collaboration and is responsible for the validation of the high precision neutron transport models which use evaluated nuclear data and the production of the corresponding GEANT4 nuclear data libraries. CIEMAT has developed as well a new physics package for the transport of charged particles driven by nuclear data libraries and maintains, in collaboration with the IAEA, a website where all these results have become public.

CIEMAT will contribute to ENSAR2 JRA SATNURSE work package with the experience in nuclear data measurements at n_TOF, nuclear data libraries and Monte Carlo simulation with GEANT4 and MCNPX.

Key persons in charge of activities

Dr. D. Cano-Ott, head of the Nuclear Innovation Unit, responsible for the actinide capture measurements at n_TOF and expert in Monte Carlo simulation and nuclear instrumentation. He has participated in FP6 and FP7 nuclear data projects and supervises various PhD and Master theses.

Dr. E. Mendoza, researcher. He is participating in ANDES and ENSAR FP7 projects. He is responsible of the recent developments in GEANT4 related to the use of evaluated nuclear data libraries.

Publications

- New Standard Evaluated Neutron Cross Section Libraries for the GEANT4 Code and First Verification, E. Mendoza, D. Cano-Ott, T. Koi and C. Guerrero (on behalf of the GEANT4 collaboration), IEEE Trans. Nucl. Sci. 61, 2357 (2004).
- MONSTER: a TOF Spectrometer for β-delayed Neutron Spectroscopy, T. Martínez, D. Cano-Ott, J. Castilla, A.R. Garcia, J. Marin, G. Martinez, E. Mendoza et al., Nuclear Data Sheets 120, 78 (2014).
- Simultaneous measurement of neutron-induced capture and fission reactions at CERN, C. Guerrero, E. Berthoumieux, D. Cano-Ott, E. Mendoza et al., Eur. Phys. J. A 48: 29 (2012)
- Monte Carlo simulation of the n_TOF Total Absorption Calorimeter, C. Guerrero, D. Cano-Ott, E. Mendoza et al., Nucl. Instr. Meth. A 671, 108 (2012).
- Measurement and resonance analysis of the ²³⁷Np neutron capture cross section, C. Guerrero, D. Cano-Ott, E. Mendoza et al., Phys. Rev. C 85, 044616 (2012).

Projects

- FP7 ANDES (coordinator)
- FP7 ENSAR Integrating Activity
- FP7 SPIRAL2 PP
- FP6 EUROTRANS

4.1.25 CSIC

Description

The Spanish National Research Council (CSIC) is the largest public institution dedicated to research in Spain and the third largest in Europe. Belonging to the Spanish Ministry of Economy and Competitiveness through the Secretary of State for Research, Development and Innovation, its main objective is to develop and promote research that will help bring about scientific and technological progress, and it is prepared to collaborate with Spanish and foreign entities in order to achieve this aim. According to its Statute (article 4), its mission is to foster, coordinate, develop and promote scientific and technological research, of a multidisciplinary nature, in order to contribute to advancing knowledge and economic, social and cultural development, as well as to train staff and advise public and private entities on this matter.

It has a staff of more than 13,000 employees, among these about 3,300 are permanent researchers and about 4,300 are pre- and post-doctoral researchers.

The CSIC has 71 institutes or centres distributed throughout Spain. In addition, it has 54 Joint Research Units with universities or other research institutions. There is also a delegation in Brussels.

CSIC provides services to the entire scientific community through management of the Singular Scientific and Technological Infrastructures (ICTS) such as Calar Alto Astronomical Observatory, Doñana Biological Station, European Synchrotron Radiation Facility, Hesperides Ocean Research Vessel, Integrated Micro and Nanoelectronics Clean Room, Juan Carlos I Antarctic Base, Max Von Laue-Paul Langevin Institute and Sarmiento de Gamboa Ocean Research Vessel

CSIC has considerable experience in both participating and managing R&D projects and training of research personnel.

Under the 7th Framework Programme CSIC has signed 724 actions (including 62 coordinated by CSIC and 45 ERC projects). Funding wise, CSIC is listed the 6th organisation in Europe in the 7th Framework Programme. As to the number of projects signed by CSIC within each programme, the distributions is People 36,4%, Cooperation 32,1%, Capacities 25,2% and Ideas 6,3%. If we take into account funding, the ranking would be different: Cooperation 45%, IDEAS 28%, People 19%, and Capacities 8%.

In addition, CSIC presents a large participation in other European programmes as LIFE+, INTERREG, EMRP, RFCS, ERANET, etc.

Instituto De Física Corpuscular (IFIC)

The Instituto de Física Corpuscular (IFIC) is a joint centre between the Spanish Research Council (Consejo Superior de Investigaciones Científicas, CSIC) and the University of Valencia. It has over 250 professionals devoted to research in Nuclear, Particle and Astroparticle Physics and its applications to Medical Physics and to other fields of Science and Technology. The Institute is fully equipped with laboratories, services and facilities for meetings.

Since the late 80's IFIC has a group dedicated to instrumentation and experimental investigation of nuclear structure with Ge detectors. The personnel of IFIC – Valencia is in a network of Spanish projects with a leading role in the design and construction of AGATA. Several collaborators and in particular the Scientist in Charge have participated for more than 10 years in the development of Ge tracking arrays in Europe.

The main tasks if CSIC in ENSAR2 are the coordination of JRA PSeGe, the coordination of JRA PASPAG and the participation in NA NUSPIN, NA MediNet and JRA SATNuRSE.

Key persons in charge of activities

Role in the consortium: leader of JRA PSeGe work package Main scientific activity: Experimental research on nuclear structure Name: GADEA RAGA First Name: Andres Spanish Nationality: Gender: male 2010 - present 'Project Manager' of AGATA (350 participants of about 40 institutes in 12 countries 2008 - present Member of the Steering Committee of NEDA (Neutron Detector Array) 2007 - 2011Co-Spokesperson of the AGATA Demonstrator Scientific Campaign at INFN-LNL 2007 - 2010Coordinator of the High – Resolution gamma-Spectroscopy Working group for the project SPIRAL2 2007 - 2008Spokesperson and coordinator of the AGATA-Demonstrator installation, coupled to the Magnetic Spectrometer PRISMA, at INFN-LNL Investigador, CSIC/IFIC, Spain 2007 – present 2006 - 2008National Responsible (National Coordination) of the GAMMA INFN (with 58 researchers) 2006 - 2007Senior researcher, INFN- Legnaro National Laboratories (LNL) Italy 2003 - 2004Coordinator of the Ancillary Detectors Group in EUROBALL IV Member of the 'Management Board' of AGATA (Advance Gamma Tracking Array) 2002 - 20102001 - 2006Spokesperson and responsible of the Ge-detector Array CLARA INFN Researcher, INFN- Legnaro National Laboratories (LNL) Italy 2001 - 20061997 - 1998Local Responsible for the Ancillary Detectors in EUROBALL III, INFN-LNL, Italy PhD in nuclear physics, University of Valencia, Spain 1994

Role in the consortium:	leader of JRA PASPAG work package
Main scientific activity:	Experimental research on exotic nuclei
Name:	TENGBLAD
First Name:	Olof
Nationality:	Swedish
Gender:	male

Prof. Olof Tengblad is a nuclear physicist. He started his scientific carrier at Chalmers University of Technology in Göteborg, Sweden, studying neutron detectors, especially the ³He spectrometer and 4π n-longcounters. He was the Physics Coordinator of ISOLDE during 1992-1996. Since 1999 he has held a permanent research position at the Instituto de Estructura de la Materia (IEM), which is part of the Spanish Governmental research body CSIC (Agencia Estatal Consejo Superior de Investigaciones Cientificas). His main activity is related to the experimental study of exotic nuclei. He is presently Technical Manager for the R3B project at GSI/FAIR and he is part of the Physics Coordination Committee of the HIE-ISOLDE project. His publication record includes some 200 refereed articles with an H-index = 34. The group webpage:

http://www.iem.cfmac.csic.es/departamentos/nuclear/fnexp/index_en.html).

He is project leader of the ERAnet-NuPNET project GANAS: http://www.iem.cfmac.csic.es/departamentos/nuclear/GANASwebpage/html/index.html

He is member of the thematic group for "Radiological and Nuclear Threats to Critical Infrastructure" within ERNCIP the European Reference Network for Critical Infrastructure Protection http://ipsc.jrc.ec.europa.eu/index.php?id=827 .

Publications

- Design and Test of a High-Speed Flash ADC Mezzanine Card for High-Resolution and Timing Performance in Nuclear Structure Experiments; Egea, X., Sanchis, E., Gonzalez, V., Gadea, A. et al., IEEE Trans. Nucl. Sci. 60, 3526 (2013)
- Coupling a CLOVER detector array with the PRISMA magnetic spectrometer Investigation of moderately neutron-rich nuclei populated by multinucleon transfer and deep inelastic collisions; A. Gadea et al., Eur. Phys. J. A 20, 193 (2004)
- AGATA—Advanced GAmma Tracking Array; the AGATA Collaboration, Nucl. Instr. Meth. Phys. Res. A668, 26 (2012)
- LaBr₃(Ce):LaCl₃(Ce) Phoswich with Pulse Shape Analysis for High Energy Gamma-ray and Proton Identification, O. Tengblad et.al. Nucl. Instr. and Meth. A704, 19-26, (2013)
- Beta-delayed (multi-)particle decay studies, O. Tengblad, and C. Aa. Diget , Hyperfine Interaction online 05.04.2012 , (2012)

Projects

- FP5 TARGISOL
- FP6 EURONS
- RABBIT http://sites.fct.unl.pt/rabbit/pages/affiliated-research-groups
- ERA-NET NuPNET GANA: http://www.iem.cfmac.csic.es/departamentos/nuclear/GANASwebpage/html/
- R3B https://www.gsi.de/work/forschung/nustarenna/kernreaktionen/activities/r3b.htm

4.1.26 USC

Description

The University of Santiago de Compostela (USC) is a public research and education organisation with a great European tradition (founded in 1495). USC offers up to 63 specialisations in humanities, social and law sciences, experimental and health sciences, and in technical studies. USC also offers a significant number of doctoral programmes (74) and a wide of master degrees (74) and specialisation courses. In addition USC is collaborating in Erasmus Mundus programmes as part of its interest of improving the teaching and studies in European Universities. In terms of human resources, the university has more than 2,000 professional and research personnel (about 38% female) involved in education and research involved in study and research, over 30,000 students each year, and more than 1,000 people working in administration and services (about 8% supporting research activities). The University's yearly total budget is about €230 million. Research and Technology Development is one of the most important activities in the USC with more than 250 research teams, belonging to the different departments and research Institutes of the university. These R&D activities were supported with an average of €65 million/year (20% corresponding to contracts with private companies and 60% to competitive public funds) during the period 2008-2012.

In addition different research groups have participated (and work) actively in more than 100 projects under the various European Union RTD Framework Programmes and Initiatives including Training Networks of Marie-Curie fellowships, and more than 30 MC grant holders have been hosted by USC. These figures show the activities and expertise of the research teams from the USC which are supported by the different units under the Area of Management and Valuation of Research, Development and Innovation which in charge of the R&D management, and hold more than 15-years' expertise in the financial and administrative management of EU projects and subsidies from other Entities, and responsible for USC' Knowledge Transfer management

As a result of the education, research and social commitment of USC, a main project called Campus Vida (http://www.campusvida.info) has been awarded by the Spanish Ministries of Education and of Science and Innovation with the International Campus of Excellence recognition. Campus Vida defines and contributes to the development of a new model of sustainable economic and social growth based on talent, innovation and internationalisation.

The Experimental Nuclear Physics group, associated to the Particle Physics Department (with more than 100 members), is very active. The group has expertise in the field of nuclear structure and dynamics, where we develop our main activity in an international context. We also develop an important activity in R&D of particle detectors

and simulation-related topics. The group has experience from participation in earlier EC framework programmes (FP5, FP6 and FP7, in which we have acted as Work Package and Task coordinator.) Main tasks of USC in ENSAR2 are participating in NA GDS, JRA PASPAG and JRA SATNuRSE. For more information see: http://www.usc.es/genp

Key persons in charge of activities

		8
ł	Role in the consortium:	Task leader in JRA PASPAG
ľ	Main scientific activity:	Experimental research on nuclear structure
ľ	Name:	ÁLVAREZ POL
F	First Name:	Héctor
ľ	Nationality:	Spanish
(Gender:	male
2	2012 – present	Professor at USC, Spain
2	2010 - 2012	Professor (temporary position) at USC, Spain
2	2001 - 2010	Researcher (temporary position) at USC, Spain
Ι	December 2002	PhD in nuclear physics, at USC, Spain

Publications

- Particle identification using clustering algorithms, R. Wirth et al., Nucl. Instr. Meth. A 717, pp. 77 82. 2013.
- Gamma-ray measurements in the one-neutron knockout of ¹⁷C, ¹⁹N, ²¹O and ²⁵F, C. Rodriguez-Tajes, D. Cortina-Gil, H. Alvarez-Pol, et al., Eur. Phys. J. A. 48 7, 2012.
- Production of new neutron-rich isotopes of heavy elements in fragmentation reactions of ²³⁸U projectiles at 1A GeV, H. Alvarez-Pol et al., Phys. Rev. C. 82 4, 2010.
- Test of LAAPDs Coupled to CsI(Tl) Crystals for the CALIFA R3B/FAIR Calorimeter, Martin Gascón, Hector Alvarez-Pol, et al., IEEE Transactions on Nuclear Science. 57 3, pp. 1465 1469. 2010.
- Design studies and first crystal tests for the R3B calorimeter, H. Alvarez-Pol et al., Nucl. Instr. Meth. B 266 19-20, pp. 4616 4620. 2008

Projects

- FP7 ENSAR Integrating Activity
- FP6 EUROTRANS
- FP6 EURISOL Design Study
- FP6 EURONS

4.1.27 USE

Description

The University of Seville (USE), with more than 70000 students, and 6700 staff, is the third largest university in Spain. More than 10000 students are following postgraduate courses, enrolled into 86 master programmes and 152 doctoral programmes. The University of Seville is strong in research. Apart from its 4300 academic staff, it has 1600 researchers under different contracts. Research is carried out in the university departments, and especially in 6 research centres, and 9 university research institutes. The University of Seville has several academic agreements with different European and international universities. In particular, the faculty of Physics has a successful double degree agreement with the University of Munster in Germany

The Department of Atomic, Molecular and Nuclear Physics has more than 30 members, including academic staff, researchers, PhD students and Master Degree students. It has a long-standing tradition in nuclear physics studies, with two main research areas: applied nuclear physics (including environmental radioactivity and mass spectrometry, ion beam analysis, and archeometry) and fundamental nuclear physics, devoted to basic research in both nuclear structure and reactions. The members of the group enrolled in the TheoS proposal develop their research activity in this area, with emphasis in the study of light and medium-mass nuclei far from the stability valley. Moreover, the group has many ongoing collaborations with leading experimental facilities, collaborating actively in the interpretation of nuclear reaction experiments using state-of-the-art reaction frameworks. The group is also very active in the development of novel descriptions of the structure and reactions of few-body systems. These skills will be useful to achieve the proposed objectives within the TheoS Work Package for ENSAR2.

Finally, the department is fully committed to the training of new researchers, coordinating the Interuniversity Master in Nuclear Physics, which involves 8 national institutions.

The University of Seville, as well as the Junta de Andalucia and the Spanish Research council, participate in the Centro Nacional de Aceleradores (CNA). CNA is a research centre, dedicated to the development and applications of accelerators in cross- disciplinary fields, is recognised of one of the main national users facilities (ICTS) in Spain. CNA maintains several international collaborations, including an association agreement of with the International Agency of Atomic Energy (IAEA), as well as several joint European projects. CNA has stable collaborations, contracts and covenants with private companies, hospitals, and other research centres. CNA is involved in NA ENSAF work package.

Key person in charge of activities

Role in the consortium: Task leader in JRA TheoS work package

Main scientific activity: Theoretical research on nuclear structure		
MORO		
Antonio		
Spanish		
male		
Associate professor, University of Seville, Spain.		
Assistant professor, University of Seville, Spain.		
Research contract funded by Junta de Andalucia, University of Seville, Spain.		
Post-doctoral fellow at the Instituto Superior Tecnico (IST), Lisbon		
PhD in Physics, University of Seville, Spain		

Publications

- Continuum-discretized coupled-channels calculations with core excitation, R. de Diego, J. M. Arias, J. A. Lay, and A. M. Moro, Phys. Rev. C 89, 064609 (2014).
- Interplay Between Valence and Core Excitation Mechanisms in the Breakup of Halo Nuclei, A. M. Moro and J. A. Lay, Phys. Rev. Lett. 109, 232502 (2012).
- Do Halo Nuclei Follow Rutherford Elastic Scattering at Energies Below the Barrier? The Case of ¹¹Li, M. Cubero et al., Phys. Rev. Lett. 109, 262701 (2012).
- Three-body description of direct nuclear reactions : Comparison with the continuum discretized coupled channels method, A. Deltuva, A. M. Moro, E. Cravo, F. M. Nunes, and A. C. Fonseca, Phys. Rev. C 76, 064602 (2007).
- Study of ¹⁰Li via the ⁹Li(2H,p) reaction at REX-ISOLDE, H.B. Jeppesen et al., Phys. Lett. B642, 449 (2006).

Projects

- Calculations for the interpretation of reactions with exotic nuclei, Funded by the Spanish Ministry of Science and Innovation, Role: coordinator, Scope: national. Duration : 4 years (1/1/10–31/12/13)
- Theory and scattering experiments with exotic and stable nuclei, Funded by the Spanish Ministry of Science and Education, Role: coordinator. Duration : 3 years (1/10/07–30/9/10)
- Few-body approaches applied to nuclear reactions with exotic nuclei, Funded by the Spanish Ministry of Science and Education, Role: coordinator. Duration : 2 years (1/7/08–30/6/10)
- Scattering, structure and tracking of exotic nuclei, Funded by the Spanish Ministry of Science and Education, Role: participant. Duration : 4 years (1/10/06–30/3/10)
- Physics outside the valley of stability: implications in astrophysics, Funded by the Regional Government of Junta de Andalucia, Role: participant. Duration : 4 years (26/3/13–1/9/17)

4.1.28 ULIV

Description

The University of Liverpool is a research and teaching organisation. It is a member of the Russell group of 24 UK research led Universities and is ranked in the top 1% of higher education institutions worldwide.

The University has a wide range of research activities with over 1300 leading researchers. The research includes nuclear physics and its applications. The nuclear physics research is carried out within international collaborations

working at a range of facilities across Europe and the rest of the world. Liverpool researchers lead many activities in these collaborations.

The University has excellent teaching facilities at undergraduate and graduate student level with over 30,000 students at the University. The University has recently established a state of the art radiation laboratory with modern detector systems and digital electronics which acts as an excellent training facility for a wide range of students and for industry training.

The nuclear physics researchers have experience in managing large collaborations and are recognised experts in techniques related to the design and construction of detector set-ups, data-acquisition systems, simulations and data-analysis techniques.

The main tasks of ULIV are the participations in NA NUSPIN and JRA PSeGe.

Key person in charge of activities

Role in the consortium: participant in JRA PSeGe work package

Main scientific activity: nuclear spectroscopy, development of nuclear instrumentation and

applications of nuclear physics	
BOSTON	
Andrew	
British	
male	
Reader in Physics, University of Liverpool. UK representative on AGATA management	
board, chair of the detector characterisation working group in AGATA collaboration.	
Senior Lecturer in Physics, University of Liverpool	
Lecturer in Physics, University of Liverpool	
Senior Research Assistant, Nuclear physics group, University of Liverpool	
Research Assistant, Nuclear physics group, University of Liverpool.	

Publications

- Compton imaging with the PorGamRays spectrometer, Judson, D. S., A. J. Boston, et al. (2011). Nucl. Instr. Meth. A 652(1): 587-590.
- Compton imaging with AGATA and SmartPET for DESPEC, Moon, S., B. Q. Arnes, A. Boston, et al. (2011). Journal of Instrumentation 6.
- AGATA-Advanced GAmma Tracking Array, Akkoyun, S., A. Algora, A. Boston, et al. (2012). Nucl. Instr. Meth. A 668: 26-58.
- A Compton camera application for the GAMOS GEANT4-based framework, Harkness, L. J., P. Arce, A. Boston, et al. (2012). Nucl. Instr. Meth. A 671: 29-39.
- Semiconductor detectors for Compton imaging in nuclear medicine, Harkness, L. J., D. S. Judson, A. Boston, et al. (2012). Journal of Instrumentation 7.

Projects

- AGATA : European Gamma Detector Array
- ProsPECTuS : Compton Camera for diagnostic nuclear medicine
- GammaKEV: academy-industry project for gamma-ray detector systems for submarines
- Project of gamma-ray sensor with the National Nuclear Laboratory (NNL)
- Project on threat reduction of instrumentation with the Atomic Weapons Establishment (AWE)

4.1.29 UoY

Description

The University of York is a research-intensive university located in the city of York, UK. Established in 1963, the campus university has expanded to more than thirty departments and centres, covering a wide range of subjects. York has been named the eighth best university under 50 years old in the world (and first within the UK). The university also ranks among the top 10 in the UK, top 20 universities in Europe, and ranked 96th in the world, according to the 2011 QS World University Rankings.

The Nuclear Physics Group, part of the Department of Physics, is one of the largest nuclear physics groups in the UK with 8 academics, 6 postdocs and 12 PhD students. The group leads efforts in experimental nuclear physics at

leading facilities worldwide. The group has three well-equipped laboratories for detector development. Increasingly, the group is becoming involved with work on societal applications and has built links with a variety of relevant industries and detector companies. The highlight of this work in the last year or so has been the development of a hand-held gamma-ray spectrometer for Kromek, a company based in the NE of England. This product is already enjoying significant sales.

The main task of UoY in ENSAR2 is the participation in JRA PASPAG.

Key person in charge of activities

Role in the consortium: task leader in JRA PASPAG work package Main scientific activity: experimental nuclear physics

Name:	JENKINS
First Name:	David
Nationality:	British
Gender:	male

Dr David Jenkins is an experimental nuclear physicist based at the Department of Physics, University of York, UK. His research focuses on the study of exotic proton-rich nuclei both with stable beams at facilities such as the University of Jyvaskyla in Finland and radioactive beams, for example at the REX-ISOLDE facility in CERN. David presently holds a Fellowship from the Institute of Advanced Studies of the University of Strasbourg where he is working on clustering in nuclei. David also leads the Applications Laboratory in the Nuclear Physics Group at York. He has more than 100 refereed articles and an h-index of 24. He will participate in the JRA PASPAG work package.

Publications

- L.P. Gaffney et al. Studies of pear-shaped nuclei using accelerated radioactive beams, Nature 497, 199 (2013)
- J. Henderson, P. Ruotsalainen, D.G. Jenkins et al., Enhancing the sensitivity of recoil-beta tagging, J. Inst. 8, P04025 (2013).
- D.G. Jenkins et al., γ-ray spectroscopy of the A=23 T=1/2 nuclei ²³Na and ²³Mg: High-spin states, mirror symmetry, and applications to nuclear astrophysical reaction rates, Phys. Rev. C 87, 064301 (2013)
- D.G. Jenkins, "Electromagnetic transitions as a probe of clustering in nuclei" in C. Beck (ed.), "Clusters in Nuclei, Vol. III", Lecture Notes in Physics 875, pp 25-49 (2013)
- D. G. Jenkins et al., Candidate superdeformed band in ²⁸Si, Phys. Rev. C 86, 064308 (2012)

Projects

- Short-KTP (knowledge transfer partnership) with Kromek PLC (http://www.kromek.com)
- PARIS collaboration http://paris.ifj.edu.pl
- ERA-NET NuPNET GANAS
- Mini-IPS grant from STFC to develop hand-held gamma ray spectrometer using novel scintillators e.g. lanthanum bromide
- CLASP grant from STFC to produce novel sensors for well logging in oil and gas exploration

4.1.30 MTA Atomki

Description

The Institute for Nuclear Research, Hungarian Academy of Sciences (MTA Atomki) is the leading institution in nuclear physics and nuclear astrophysics in Hungary.

Its laboratories provide service for external (national and international) and internal users and contribute to higher education, as well. It is an associated member of the University of Debrecen since 2000, training numerous master and PhD students every year. MTA Atomki has the largest accelerator centre in the country. One of the main activities at the accelerators is nuclear astrophysics. Based on the wide range of beam energies, various processes of astrophysical interest have been successfully studied. Experimental low energy nuclear physics is also a key task that is performed at the institute. The major areas investigated are nuclear structure, nuclear reactions. Nuclear physicists of MTA Atomki are also extensive users of large scale facilities in Europe and overseas. Therefore, the activities also include radioactive ion beams which are available at these institutes. The form of collaborations incorporates not only joint research proposals but also detector hardware and software developments and their testing at the local accelerators. MTA Atomki is also an evaluation centre for nuclear physics data providing

invaluable help to run the basic service of the National Nuclear Data Centre at Brookhaven. The major partners of MTA Atomki in nuclear physics and nuclear astrophysics are GSI (Darmstadt, Germany), GANIL (Caen, France), RIKEN (Wako, Japan), LNGS (Gran Sasso, Italy).

The main task of MTA Atomki in ENSAR2 is the participation in NA NuSPRA and NA MIDAS.

Key person in charge of activities

Role in the consortium:participant in NA NuSPRA work packageMain scientific activity:nuclear physics and nuclear astrophysicsName:ELEKESFirst Name:ZoltánNationality:HungarianGender:male

Zoltán Elekes is a senior researcher studying fundamental questions of nuclear physics and nuclear astrophysics. He is involved in low energy and high energy measurements at the local accelerators at MTA Atomki as well as at large scale facilities. He has lead several experiments using radioactive ion beams which is his main expertise. He has published about 200 refereed, scientific papers and received distinguished awards and scholarships.

Publications

- Multiple Chiral Doublet Bands of Identical Configuration in ¹⁰³Rh, I. Kuti et al., Phys. Rev. Lett. 113, 032501 (2014)
- Coulomb Suppression of the Stellar Enhancement Factor, G. G. Kiss et al., Phys. Rev. Lett. 101, 191101 (2008)
- Spectroscopic Study of Neutron Shell Closures via Nucleon Transfer in the Near-Dripline Nucleus ²³O, Z. Elekes et al., Phys. Rev. Lett. 98, 102502 (2007)
- Vanishing N=20 Shell Gap: Study of Excited States in ^{27,28}Ne, Zs. Dombrádi et al., Phys. Rev. Lett. 96, 182501 (2006)
- Excitation of Isovector Spin-Dipole Resonances and Neutron Skin of Nuclei, A. Krasznahorkay et al., Phys. Rev. Lett. 82, 163216 (1999)

Projects

- ERC Starting Grant on experimental nuclear astrophysics
- Nuclei in the Cosmos 2014 conference, Debrecen, 7-11 July 2014
- Eurocores programme of the European Physical Society "EuroGENESIS: Origin of the Elements and Nuclear History of the Universe"
- FP7 ENSAR project
- International Symposium on Exotic Nuclear Systems ENS'05, Debrecen, June 20-25, 2005

4.1.31 Commitment of participants

This table shows the in-kind contribution of the participants in ENSAR2, and summarizes the person months involved in the project for which participants do not request funds.

Short name of participant	Person-months per participant	Work Packages
GANIL	82	NA1-FISCO2, NA3-MIDAS, NA6-GDS,
		NA8-NuPIA, JRA4-RESIST, JRA7-TecHIBA
INFN	134	NA4-NUSPIN, NA5-MediNet, NA6-GDS,
		JRA1-PASPAG, JRA2-PSeGe, JRA3-TheoS,
		JRA4-RESIST, JRA6-EURISOL
CERN	21	JRA4-RESIST, JRA6-EURISOL, JRA7-
		TecHIBA
JYU	11	NA3-MIDAS, NA8-NuPIA
CNRS	193	NA3-MIDAS, NA4-NUSPIN, NA5-MediNet,
		NA6-GDS, JRA1-PASPAG, JRA2-PSeGe,
		JRA3-TheoS, JRA4-RESIST, JRA7-
		TecHIBA

GSI	39	NA3-MIDAS, NA4-NUSPIN, NA5-MediNet,
		JRA2-PSeGe, JRA4-RESIST, JRA7-
		TecHIBA
RUG	18	NA3-MIDAS, NA5-MediNet, JRA5-
		SATNuRSE
IFJ PAN	70	NA5-MediNet, JRA1-PASPAG, JRA6-
		EURISOL
UNIWARSAW	74	NA5-MediNet, NA8-NuPIA, JRA1-PASPAG,
		JRA6-EURISOL
IFIN-HH	8	NA2-NuSPRA, JRA1-PASPAG
EBG MedAustron	8	NA5-MediNet
KU Leuven	12	NA6-GDS
ULB	48	JRA3-TheoS
CEA	40	NA6-GDS, JRA5-SATNuRSE
JLU	34	NA2-NuSPRA, JRA5-SATNuRSE
JOGU Mainz	14	JRA4-RESIST
LMU	8	NA5-MediNet
UCO	16	JRA2-PSeGe
NCSRD	9	NA7-ENSAF
UMIL	56	JRA3-TheoS
FFCUL	18	JRA5-SATNuRSE
CIEMAT	18	JRA5-SATNuRSE
CSIC	41	NA3-NUSPIN, NA5-MediNet, JRA1-
		PASPAG, JRA2-PSeGe, JRA5-SATNuRSE
USC	46	NA6-GDS, JRA1-PASPAG, JRA5-
		SATNuRSE
USE	140	NA7-ENSAF, JRA3-TheoS
ULIV	7	NA3-NUSPIN, JRA2-PSeGe
UoY	36	JRA1-PASPAG
MTA Atomki	16	NA8-NuSPRA, NA3-MIDAS
Total	1217	

4.1.32 Associated Partners

In addition to the beneficiaries, there is a large number of associated partners who will not receive money directly for their work in the ENSAR2 project, but will be reimbursed for travel and materials. These associated members will spend a large effort in terms of human resources without financial compensation.

Associated Partner's organisation name	Short name	Country
Ruber Boskovic Institute	RBI	Croatia
University of Zagreb	Univ. Zagreb	Croatia
Ecole des Mines	Mines Nantes	France
Institut Laue Langevin	ILL	France
PANTECHNIK SA	PANTECHNIK	France
Centre for Radiation Research in Oncology	OncoRay	Germany
Goethe Universität Frankfurt	GUF	Germany
SEMIKON Detector GmbH	SEMIKON	Germany
Technische Universität Darmstadt	TUD	Germany
Technische Universität München	TUM	Germany
University of Erlangen	Univ. Erlangen	Germany
University of Padova	Univ. Padova	Italy
University of Pisa	Univ. Pisa	Italy
University "la Sapienza" Roma	Univ. Roma	Italy
Delft University of Technology	TU Delft	Netherlands
Narodowe Centrum Badan Jadrowych	NCBJ	Poland
University of Rzeszow	Univ. Rzeszow	Poland

Instituto Superior Tecnico Lisboa	IST	Portugal
Laboratorio de Instrumençao e Fisica Experimental de	LIP	Portugal
Particulas		
University of Bucharest	Univ. Bucharest	Romania
University of Belgrade	UB VINS	Serbia
Added Value Solutions	AVS	Spain
Universidad de Barcelona	Univ. Barcelona	Spain
Universidad de Castilla – La Mancha	UCLM	Spain
Universidad Granada	Univ. Granada	Spain
Universidad Huelva	UHU	Spain
Universidad Autonoma de Madrid	UAM	Spain
Universidad Complutense Madrid	UCM	Spain
University of Salamanca	Univ. Salamanca	Spain
University of Valencia	Univ. Valencia	Spain
Chalmers University of Technology	СТН	Sweden
Royal Institute of Technology	KTH	Sweden
University of Lund	Univ. Lund	Sweden
University of Uppsala	Univ. Uppsala	Sweden
Swiss Federal Institute of Technolgy Zurich	ETHZ	Switzerland
Science & Technology Facilities Council	STFC	UK
University of Birmingham	Univ. Birmingham	UK
University of Manchester	UMAN	UK
University of Surrey	UNIS	UK
University of West Scotland	UWS	UK

4.2. Third parties involved in the project (including use of third party resources)

No third parties involved.

Section 5: Ethics and Security

5.1 Ethics

The fundamental and applied research with heavy ion beams proposed here does not present ethic issues.

5.2 Security

Please indicate if your project will involve:

- activities or results raising security issues: NO
- 'EU-classified information' as background or results: NO

Participant		Organisation		Short name of	
number	1	short name	GANIL	Infrastructure	GANIL-SPIRAL2
Installation		Short name of			
number	1	Installation	GANIL-SPIRAL2	Unit of access	Beam Hour

from:		01/01/2012	to:	31/12/2013	
viding S ^[3]	Describe the direct eligible costs ^[2] for providing access to the ireference period (usually the last two closed financial years ^[3] period (usually two closed financia	preceding the cur		Eligible Costs (€)	
A. Direct eligible costs of providing access over the last two years ^[3] excluding personnel costs	All contributions to capital investments of the installation are no Electricity + Water Purchase of small equipement not to be depreciated Repairs Maintenance Waste management Insurance and miscalleneous cost	ot eligible.	Total A	L 190 781,00 521 114,13 198 506,70 203 428,81 64 977,50 74 309,94 2 253 118,07	
A. E acce excl	of which subcontracting (A')				
	Category of staff ^[4]		Person- Months	Personnel Costs (€)	
B. Personnel direct eligible costs needed to provide access over the last two vears ^[3]			Total B	0,00	
	ndirect eligible costs: 25% x ([A-A']+B)			563 279,52	
	otal access eligible costs over the last two years[3] = A+B+C			2 816 397,59	
	otal quantity of access provided to all normal users of the install e. both internal and external) over the last two years ^[3]	ation		3 000	
F. Unit cost =D/E				938,8	
	G. Unit cost charged to the project			130,48	
H. Q	uantity of access offered under the project (over the whole dura	tion of the project	ct)	3 750	
I. Access	Cost on the basis of UC for the access offered under the pr	oject = G x H	17%	489 300,00	

Participant		Organisation		Short name of	
number	2	short name	INFN	Infrastructure	LNL-LNS
Installation		Short name of			
number	1	Installation	LNL-LNS	Unit of access	Beam-hour

from:		01/09/2010	to:	29/02/2012	
Direct eligible costs of providing sess over the last two years ^[3] cluding personnel costs	Describe the direct eligible costs ^[2] for providing access to the i reference period (usually the last two closed financial years ^[3] p All contributions to capital investments of the installation are no	preceding the cur		Eligible Costs (€)	
pro 'ear:	Electricity			2 457 309,55	
s of vo y ost:	All contributions to capital investments of the installation are not eligible. Electricity Special gases and cryogenic liquids Consumables, maintenance, reparing (These costs are related to the 1/9/2010 – 29/2/2012 (18 months) period. They correspond to the last auditable data available to calculate the direct eligible costs for providing access to the infrastructure, according to the beneficiary's usual cost accounting practices. The total quantity of access E. refers to the same period) Total A of which subcontracting (A')			533 877,12 950 692,06	
osts t tw el c	(These costs are related to the 1/9/2010 – 29/2/2012 (18 months) period	od. They correspor	nd	330 032,00	
e co las	to the last auditable data available to calculate the direct eligible costs		ess		
ible he 'so	to the infrastructure, according to the beneficiary's usual cost accountin The total quantity of access E. refers to the same period)	ng practices.			
eligible cos er the last t personnel					
ovo ng					
 A. Direct e access ov excluding 			Total A	3 941 878,73	
A. I acc excl					
~ 0 0			Person-	Personnel	
O	Category of staff ^[4]		Months	Costs (€)	
Personnel direct eligible ts needed to provide ess over the last two rs ^[3]	Technical staff (accelerators, beam-lines, apparatuses		1142	3 962 602,52	
eliç tw	Technical staff (radiation protection and safety)		42	152 840,59	
ro ast	Scientific staff (These costs are related to the 1/9/2010 – 29/2/2012 (18 months) period	d Thou	112	664 673,68	
o p e la	correspond to the last auditable data available to calculate the direct el				
d t th	for providing access to the infrastructure, according to the beneficiary's				
er Jne	cost accounting practices.				
	The total quantity of access E. refers to the same period)				
^b er ts r ess					
B. Personnel direct eligi costs needed to provide access over the last two vears ^[3]			Total B	4 780 116,79	
	ndirect eligible costs: 25% x ([A-A']+B)			2 180 498,88	
	otal access eligible costs over the last two years[3] = A+B+C			10 902 494,40	
E. T	otal quantity of access provided to all normal users of the installa	ation			
(i.	e. both internal and external) over the last two years ^[3]			14 580	
F. U	nit cost =D/E			747,77	
G. Unit cost charged to the project				91,85	
	uantity of access offered under the project (over the whole dura			4 480	
I. Access	Cost on the basis of UC for the access offered under the pro-	oject = G x H	4%	411 488,00	

Participant		Organisation		Short name of	
number	3	short name	CERN	Infrastructure	ISOLDE
Installation		Short name of			
number	1	Installation	ISOLDE	Unit of access	Beam-hour

from:		01/01/2012	to:	31/12/2013	
vviding S ^[3]	Describe the direct eligible costs ^[2] for providing access to the installation over the reference period (usually the last two closed financial years ^[3] preceding the current one). All contributions to capital investments of the installation are not eligible. Electricity				
prc ear	Electricity Target production including ion sources			1 494 978,49 810 485,49	
o y o y osts	Other costs (consumables, maintenance, repairs, etc.)			1 269 153,88	
A. Direct eligible costs of providing access over the last two years ^[3] excluding personnel costs					
Dire ess udi			Total A	3 574 617,87	
A. I acce excl	to	which subcont		5 574 017,07	
	Category of staff ^[4]		Person- Months	Personnel Costs (€)	
 B. Personnel direct eligible costs needed to provide access over the last two years^[3] 					
о С С С			Total B	0,00 893 654,47	
C. Indirect eligible costs: 25% x ([A-A']+B)					
	otal access eligible costs over the last two years[3] = A+B+C otal quantity of access provided to all normal users of the instal	lation		4 468 272,33	
	e. both internal and external) over the last two years ^[3]			7 056	
F. Unit cost =D/E				633,26	
G. Unit cost charged to the project				74,52	
	uantity of access offered under the project (over the whole dura	. ,	,	5 200	
I. Access	Cost on the basis of UC for the access offered under the pl	roject = G x H	9%	387 504,00	

Participant		Organisation		Short name of	
number	4	short name	JYU	Infrastructure	JYFL
Installation		Short name of			
number	1	Installation	JYFL	Unit of access	beam hour

from:		01/01/2012	to:	31/12/2013
viding s ^[3]	Describe the direct eligible costs ^[2] for providing access to the ireference period (usually the last two closed financial years ^[3] p All contributions to capital investments of the installation are no	preceding the cu		Eligible Costs (€)
osts of pro it two year el costs	Electricity Maintenance and other running costs Instrumentation and consumables			1 300 000,00 1 280 000,00 1 000 000,00
A. Direct eligible costs of providing access over the last two years ^[3] excluding personnel costs				
Din Ces			Total A	3 580 000,00
A. ac ex	racting (A')			
	Category of staff ^[4]		Person-	Personnel
<u>o</u> e			Months	Costs (€)
direct eligible to provide he last two	Scientific staff Technical staff		1700 3500	1 840 000,00 3 360 000,00
el vio			3300	3 300 000,00
ect pro asi				
dir be				
r t g e				
Personnel direct eligi ts needed to provide ess over the last two rs ^[3]				
rso ne 3]				
Pe sts ses				
B. Personnel direct eligi costs needed to provide access over the last two vears ^[3]			Total B	5 200 000,00
C.	ndirect eligible costs: 25% x ([A-A']+B)			2 195 000,00
	otal access eligible costs over the last two years[3] = A+B+C			10 975 000,00
	otal quantity of access provided to all normal users of the install	ation		
	e. both internal and external) over the last two years ^[3]			22 000
	nit cost =D/E			498,86
G. Unit cost charged to the project				105
	uantity of access offered under the project (over the whole dura	tion of the project	ct)	3 000
I. Access	Cost on the basis of UC for the access offered under the pr	oject = G x H	3%	315 000,00

Participant number	-	Organisation short name	CNRS	Short name of Infrastructure	ALTO
Installation number		Short name of Installation	ALTO	Unit of access	Beam hour

Reference per	riod from:	01/06/2012	to:	30/11/2013
ess over costs	Describe the direct eligible costs ^[2] for providing access to the the last two closed financial years ^[3] preceding the current one the installation are not eligible.			Eligible Costs (€)
acce	Consumable and Energy			438 219,81
a gr son	Maintenance			39 992,53
of providir Iuding per	Other Costs (Depreciation, external services, logistic services,	etc)		64 390,43
A. Direct eligible costs of providing access over the last two years ^[3] excluding personnel costs				
Direc			Total A	542 602,77
A. D the I		of which subc		,
Personnel direct eligible costs needed	Category of staff ^[4]		Person- Months	Personnel Costs (€)
nee o ye	Scientific Staff		305,95	1 707 820,06
sts two	Technical Staff		15,5	118 124,15
: co last				
ible				
elig /er				
ect s ov				
dire				
aco				
son vide				
Per				
to B			Total B	1 825 944,21
C. Indir	ect eligible costs: 25% x ([A-A']+B)			592 136,75
D. Total	access eligible costs over the last three years[3] = A+B+C			2 960 683,73
E. Total	quantity of access provided to all normal users of the installation	n		
(i.e. b	oth internal and external) over the last three years ^[3]			4 512
F. Unit c	ost =D/E			656,18
G. Unit	cost charged to the project			103,4
H. Quan	tity of access offered under the project (over the whole duration	n of the project)		2 539
I. Access Cos	t on the basis of UC for the access offered under the project	ct = G x H	9%	262 532,60

Participant		Organisation		Short name of	
number	6	short name	GSI	Infrastructure	GSI
Installation		Short name of			
number	1	Installation	UNILAC	Unit of access	beam hour

from:			31/12/2012			
	Describe the direct eligible costs ^[2] for providing access to the installation over t	the				
buj		Eligible				
Direct eligible costs of providing cess over the last two years ^[3] cluding personnel costs	reference period (usually the last two closed financial years ^[3] preceding the cu All contributions to capital investments of the installation are not eligible.		Costs (€)			
 A. Direct eligible costs of provid access over the last two years^[3] excluding personnel costs 	Consumables + energy		642 621,54			
of o ye sts	Maintenance and material costs without apportionment costs					
sts two						
cos ast nel						
e la con						
igit r th ers						
t el vei g p						
 A. Direct eligible costs of paccess over the last two ye excluding personnel costs 						
Di Ces		Total A	1 777 117,45			
A. ace	of which subcont	,				
	Category of staff ^[4]	Person-	Personnel			
ts	Category of Stari	Months	Costs (€)			
sos er 1						
0						
gib sss	Research supporting personnel	1500	10 066 786,44			
eliç	*Cost declared by the beneficary are unit costs calculated on the basis of the historical da 2011 and 2012. In 2013 no beam time was available due to a long shutdown caused by	ata				
e a	preparatory work for FAIR					
dire vid						
nel (oro ars ¹						
to p yea						
 B. Personnel direct eligible costs needed to provide access over the last two years^[3] 						
Pe ede						
		Total B	10 066 786,44			
	ndirect eligible costs: 25% x ([A-A']+B)		2 960 975,97			
	tal access eligible costs over the last two years[3] = A+B+C		14 804 879,87			
	tal quantity of access provided to all normal users of the installation					
	e. both internal and external) over the last two years ^[3]		5 512			
F. Ur		2685,94				
G. l		54,48				
H. Q		1920				
I. Access	Cost on the basis of UC for the access offered under the project = G x H	0,71%	104601,6			

Participant		Organisation		Short name of	
number	7	short name	RUG	Infrastructure	KVI-CART
Installation		Short name of			
number	1	Installation	AGOR	Unit of access	Beam Hour

from:		01/01/2012	to:	31/12/2013
viding S ^[3]	he rrent one) .	Eligible Costs (€)		
sts of pro two year costs	Electricity Utilities, consumables, maintainance, repairs, licences			646 765,00 346 314,00
A. Direct eligible costs of providing access over the last two years ^[3] excluding personnel costs				
Diress			Total A	993 079,00
A. acc exc	Oi	^f which subcont		
a	Category of staff ^[4]		Person- Months	Personnel Costs (€)
Personnel direct eligible ts needed to provide ess over the last two rs ^[3]	Scoentific Staff		54	346 860,00
elig /ide two	Technical Staff		341	903 128,00
ect. ast				
dire op				
el d ed 1 r th				
B. Personnel direct eligi costs needed to provide access over the last two vears ^[3]				
rso ne s o				
B. Pers costs ne access (vears ^[3]				
			Total B	1 249 988,00
	ndirect eligible costs: 25% x ([A-A']+B)			560 766,75
	otal access eligible costs over the last two years[3] = A+B+C			2 803 833,75
	otal quantity of access provided to all normal users of the install	ation		
	e. both internal and external) over the last two years ^[3]			2 744
F. U	nit cost =D/E			1021,81
	Unit cost charged to the project			322,07
H. Q	uantity of access offered under the project (over the whole dura	tion of the project	ct)	700
Access	Cost on the basis of UC for the access offered under the pr	oiect = G x H	8%	225 449,00

Participant		Organisation		Short name of	
number	8	short name	IFJ PAN	Infrastructure	NLC-CCB
Installation		Short name of			
number	1	Installation	NLC	Unit of access	Beam hour

from:		01/04/2013	to:	31/03/2014
viding S ^[3]	he rent one) .	Eligible Costs (€)		
costs of pro Ist two years Tel costs		700 000,00 600 000,00 300 000,00		
A. Direct eligible costs of providing access over the last two years ^[3] excluding personnel costs				
A. D acce exclı	Total A racting (A')	1 600 000,00		
	Category of staff ^[4]		Person- Months	Personnel Costs (€)
Personnel direct eligible ts needed to provide ess over the last two rs ^[3]	Scientific staff Technical staff The calculation of the access costs and quantity of access to the installa periods where the installation was not usable because out of order.	ation does	84 180	150 000,00 270 000,00
B. Personnel direct eligi costs needed to provide access over the last two vears ^[3]				
			Total B	420 000,00
	Indirect eligible costs: 25% x ([A-A']+B)			505 000,00
	otal access eligible costs over the last two years[3] = A+B+C	tion		2 525 000,00
	otal quantity of access provided to all normal users of the installat e. both internal and external) over the last two years ^[3]	lion		3 000
	nit cost =D/E			841,67
	Unit cost charged to the project			155,15
G.			4)	360
	uantity of access offered under the project (over the whole duration	on of the project	;t)	500

Participant		Organisation		Short name of	
number	9	short name	UWAR	Infrastructure	NLC-SLCJ
Installation		Short name of			
number	2	Installation	NLC	Unit of access	Beam hour

from:		01/01/2012	to:	31/12/2013
viding S ^[3]	he rrent one) .	Eligible Costs (€)		
osts of pro it two year el costs		600 000,00 100 000,00 100 000,00		
A. Direct eligible costs of providing access over the last two years ^[3] excluding personnel costs				
Din Ces			Total A	800 000,00
A. ac ex	of	which subcont	• • •	
	Category of staff ^[4]		Person-	Personnel
ole			Months	Costs (€)
direct eligible to provide he last two	Scientific staff Technical staff		240 1032	400 000,00 1 080 000,00
t el ovi st tv			1002	1 000 000,00
ec pro				
dir he to				
led led sr tl				
B. Personnel direct eligi costs needed to provide access over the last two vears ^[3]			<u>├</u>	
B. Perso costs ne access (vears ^[3]				
B. Pers costs n access vears ^[3]				
A CO A CO Ve:			Total B	1 480 000,00
	ndirect eligible costs: 25% x ([A-A']+B)			570 000,00
D. T	otal access eligible costs over the last two years[3] = A+B+C			2 850 000,00
E. To	otal quantity of access provided to all normal users of the install	ation		
(i.	e. both internal and external) over the last two years ^[3]			5 000
	nit cost =D/E			570
G.	Unit cost charged to the project			121,98
	uantity of access offered under the project (over the whole dura	tion of the project	ct)	1 000
	Cost on the basis of UC for the access offered under the pr		4%	121 980,00

Participant		Organisation		Short name of	
number	10	short name	IFIN-HH	Infrastructure	Tandem Complex
Installation		Short name of			
number	1	Installation	Tandem Complex	Unit of access	Beam-hour

from:		01/01/2012	to:	31/12/2013		
D	Describe the direct eligible costs ^[2] for providing access to the i	installation over t	he			
ding_	reference period (usually the last two closed financial years $^{[3]}$ r		rrent one).	Eligible Costs (€)		
ovic 'S ^[3]	All contributions to capital investments of the installation are not eligible.					
pro eai	TANDEM : Electricity, gas, water consumption					
s of vo y ost:	TANDEM : Consumables, maintenance, reparing			1 264 696,64		
osts t tw el c						
e co las nne						
jible the rso						
elig 'er t pe						
A. Direct eligible costs of providing access over the last two years ^[3] excluding personnel costs						
Dire			Total A	1 374 374,58		
A. acc exc	of	which subcont				
പ്പ്ര			Person-	Personnel		
	Category of staff ^[4]		Months	Costs (€)		
	TANDEM : Technical staff (accelerators, beam-lines, apparatuses)		360	87 038,18		
			Total B	87 038,18		
C. I	ndirect eligible costs: 25% x ([A-A']+B)			365 353,19		
	otal access eligible costs over the last two years[3] = A+B+C			1 826 765,95		
	tal quantity of access provided to all normal users of the install	ation				
	e. both internal and external) over the last two years ^[3]			16 000		
	it cost =D/E			114,17		
	Jnit cost charged to the project		.)	35		
	uantity of access offered under the project (over the whole dura		-	1 150		
I. Access	Cost on the basis of UC for the access offered under the pr	oject = G x H	2%	40 250,00		

Participant number	10	Organisation short name	IFIN-HH	Short name of Infrastructure	ELI-NP
		Short name of			
Installation number	2	Installation	ELI-NP	Unit of access	Beam-hour

If access costs are declared on the basis of actual cost or on the basis of a combination¹⁹¹ of unit cost and actual

Access provi	sion period (usually the project life-time) from: 01/05/2015	to:	30/04/2019			
ding ups,	Describe the costs actually and solely incurred for providing access to the user groups selected for support under the action. All contributions to capital investments of the installation are not eligible.					
ovi gro	ELI-NP : Electricity and utilities		9 340,00			
er pr	total costs for the whole duration of the project: 4 000 000 €					
s of us ost	ELI-NP facility is under construction (ESFRI list) since June 2013					
ost: ted el c	Building Describe the costs actually and solely incurred for providing access to the user groups selected for support under the action. All contributions to capital investments of the installation are not eligible. ELI-NP : Electricity and utilities total costs for the whole duration of the project: 4 000 000 € ELI-NP facility is under construction (ESFRI list) since June 2013 Operation is scheduled to start mid 2017, TNA budget (operation +personnel) is an estimate since there is no reference period for this facility Total A Of which subcontracting (A')					
e co lec						
jible se rso						
elig the pe						
ect ing						
Direess		Total A	9 340,00			
A. Direct of access to excluding	of which subcontracting (A')					
	Person-					
e tt	Category of staff ^[6]	Months	Costs (€)			
Personnel direct eligible costs ded to provide access to the ected user groups	ELI-NP : Technical and Scientific staff		18 660,00			
s to	total costs for the whole duration of the project: 8 000 000 €					
igik						
t el acc ps						
de a						
l di ovi						
nne pr						
sor d to						
der ecte						
 B. Personnel direct eligible cost needed to provide access to the selected user groups 		Total B	18 660,00			
C. Indirect eligible costs: 25% x ([A-A']+B)						
D. Actual Access Cost for the access offered under the project = A + B + C						

Participant		Organisation		Short name of	
number	11	short name	FBK	Infrastructure	ECT*
Installation		Short name of			
number	1	Installation	ECT*	Unit of access	Visitor-day

from:		01/01/2012	to:	31/12/2013
viding s ^[3]	Describe the direct eligible costs ^[2] for providing access to the i reference period (usually the last two closed financial years ^[3] p All contributions to capital investments of the installation are no	Eligible Costs (€)		
A. Direct eligible costs of providing access over the last two years ^[3] excluding personnel costs	Costs for providing scientific expertise Costs for Scientific Board of Directors and association fee Running costs (costs of energy power, water, maintenance, etc) Costs of general services (stationary, posters, etc) Costs of software licence	160 907,01 17 277,82 105 889,31 13 682,15 6 636,85		
A. Direct eligible cos access over the last t excluding personnel	of	which subcont	• • •	304 393,14
Ð	Category of staff ^[4]		Person- Months	Personnel Costs (€)
direct eligible to provide he last two	Directors		7,83	54 120,08
lig vc	Researchers		2,15	11 347,76
st t	Assistant to the Director		12,73	32 375,26
onnel direct eligi eeded to provide over the last two	Technical Programme Assistant		13,45	52 499,46
e to di	Project Co-ordinators		42,83	129 829,62
lt g	System Manager		19,08	70 189,65
	Accounting Assistant		20,39	53 167,6 ⁻
B. Personnel direct eligi costs needed to provide access over the last two veare ^[3]	Maintenance Assistant		20,46	72 289,34
B. Perso costs ne access (veare ^[3]			Total B	475 818,78
C. Indirect eligible costs: 25% x ([A-A']+B)				195 052,98
D. Total access eligible costs over the last two years[3] = A+B+C				975 264,90
D. T				
E. T	otal quantity of access provided to all normal users of the installa	ation		
E. T (i.	otal quantity of access provided to all normal users of the installate. both internal and external) over the last two years ^[3]	ation		
E. T (i. F. U	otal quantity of access provided to all normal users of the installa e. both internal and external) over the last two years ^[3] nit cost =D/E	ation		5 993 162,73
E. T (i. F. U G.	otal quantity of access provided to all normal users of the installate. both internal and external) over the last two years ^[3]		(4	



To EU DG Research and Innovation Research Infrastructures – Horizon 2020 Brussels Belgium

August 31, 2014

Dear Sir/Madam,

I am writing to you in my capacity of Chair of NuPECC (Nuclear Physics European Collaboration Committee), the main objective of which is "to strengthen European Collaboration in nuclear science through the promotion of nuclear physics and its transdisciplinary use and application in collaborative ventures between research groups within Europe and particularly those from countries linked to the ESF." In pursuing this objective NuPECC shall among others define a network of complementary facilities within Europe and encourage optimisation of their usage."

As Chair of NuPECC I am writing this letter in strong support of the ENSAR2 initiative. ENSAR2 is the proposed integrating activity of nuclear science and its applications. It is geared towards optimising the collaboration between European nuclear scientists who are performing research in three of the major subfields defined by NuPECC: Nuclear Structure and Dynamics, Nuclear Astrophysics and Nuclear Physics Tools and Applications. Its core aim is to provide access to nine of the complementary world-class large-scale facilities: GANIL (F), GSI (D), joint LNL-LNS (I), JYFL (FI), KVI (NL), CERN-ISOLDE (CH), ALTO (F), joint IFIN-HH/ELI-NP (RO) and NLC (PL). These facilities provide stable and radioactive-ion beams of excellent qualities ranging in energies from tens of keV/u to a few GeV/u and intense photon beams up to 20 MeV energy. The stable-ion beams range from protons to uranium. Radioactive ion beams are produced using special techniques, so that several hundred isotopes are available for the users. The high-intensity, high-energy photon beams are produced by laser back-scattering from high-energy electron beams. In addition, the infrastructure ECT* (I) will provide a unique place for meeting, seminars and workshops to the community. The availability of these advanced research infrastructures that are unique in the world for research in the fields of nuclear structure, nuclear reactions, nuclear astrophysics and applications of nuclear science creates many opportunities for cutting-edge research for about 3000 European scientists working in the abovementioned field.



NuPECC is an Expert Committee of the European Science Foundation

Scientific Secretariat: Dr. Gabriele-Elisabeth Körner c/o Physikdepartment E12 der Technischen Universität München, D-85748 Garching Tel.: +49 89 2891 2293; +49 172 89 15 011, Fax: +49 89 2891 2298, e-mail: sissy.koerner@ph.tum.de

This proposal version was submitted by Muhsin Harakeh on 02/09/2014 15:51:56 CET. Issued by the Participant Portal Submission Service.

To enhance the access to and optimise the use of these facilities, the community has defined a number of Joint Research Activities (JRAs) using as main criterion scientific and technical promise. These activities deal with novel and innovative technologies to improve the operation of the facilities. They are in general relevant to more than one facility and rely on strong participation of the European university groups. It also defined a number of Network Activities that have been set-up with specific actions to strengthen the community's work in the JRAs and enhance the Trans-national Access to these unique European infrastructures.

The aims and objectives of ENSAR2 are fully in line with those of NuPECC. Therefore, it is for NuPECC very important that ENSAR2 is granted the means to fulfil its tasks and objectives, which would help to integrate further the nuclear-physics community working in the above fields.

Yours sincerely,

uppla Preces


Angela Bracco NuPECC Chair Professor of Physics University of Milano



NuPECC is an Expert Committee of the European Science Foundation

Scientific Secretariat: Dr. Gabriele-Elisabeth Körner c/o Physikdepartment E12 der Technischen Universität München, D-85748 Garching Tel.: +49 89 2891 2293; +49 172 89 15 011, Fax: +49 89 2891 2298, e-mail: sissy.koerner@ph.tum.de

This proposal version was submitted by Muhsin Harakeh on 02/09/2014 15:51:56 CET. Issued by the Participant Portal Submission Service.



This electronic receipt is a digitally signed version of the document submitted by your organisation. Both the content of the document and a set of metadata have been digitally sealed.

This digital signature mechanism, using a public-private key pair mechanism, uniquely binds this eReceipt to the modules of the Participant Portal of the European Commission, to the transaction for which it was generated and ensures its full integrity. Therefore a complete digitally signed trail of the transaction is available both for your organisation and for the issuer of the eReceipt.

Any attempt to modify the content will lead to a break of the integrity of the electronic signature, which can be verified at any time by clicking on the eReceipt validation symbol.

More info about eReceipts can be found in the FAQ page of the Participant Portal. (<u>http://ec.europa.eu/research/participants/portal/page/faq</u>)